HP ProDesk 400 G6 Desktop Mini PC

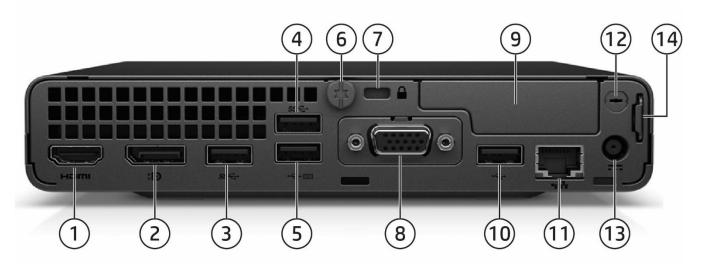


- Type-C[®] SuperSpeed USB 10Gbps signaling rate port (charge 4. support up to 5V/3A)
 5.
- 2. Type-A SuperSpeed USB 10Gbps signaling rate port
- 3. Type-A SuperSpeed USB 5Gbps signaling rate port (charge support up to 5V/1.5A)
- 4. Combo Audio Jack with CTIA and OMTP headset support
- 5. Dual-state power button
- 6. Hard drive activity light

Not Shown

- (2) M.2 (1 as M.2 2230 socket for WLAN/BT and 1 as M.2 2280 socket for storage)
- (1) 2.5" internal storage drive bay

HP ProDesk 400 G6 Desktop Mini PC




- 1. HDMI 1.4
- 2. Dual-Mode DisplayPort™ 1.4 (DP++)
- 3. Type-A SuperSpeed USB 5Gbps signaling rate port
- Type-A SuperSpeed USB 5Gbps signaling rate port (Supporting wake from S4/S5 with keyboard/mouse connected and enabled in BIOS)
- Type-A Hi-Speed USB 480Mbps signaling rate or SuperSpeed 12.
 USB 10Gbps signaling rate port¹ (Supporting wake from S4/S5 with keyboard/mouse connected and enabled in BIOS)
- 6. Cover release thumbscrew
- 7. Standard cable lock slot (10 mm)
- 8. Flex Port 1, choice of:
 - DisplayPort™
- VGA
- HDMI 2.0a
- Serial²
- Type-C[®] SuperSpeed USB 10Gbps signaling rate port w/ DisplayPort™ Alt Mode and power intake via USB Type-C[®] Power Delivery up to 100W

- 9. Flex Port 23, choice of:
 - 2x Type-A Hi-Speed USB 480Mbps signaling rate port
 - Serial
- 10. Type-A Hi-Speed USB 480Mbps signaling rate or SuperSpeed USB 10Gbps signaling rate port¹
- 11. RJ45 network connector
- External WLAN antenna opening³
- 13. Power connector
- 14. Retractable Padlock loop

- 1. Upgradeable to SuperSpeed USB 10Gbps signaling rate port if configured with additional digital video port via Flex Port 1 and/or Intel® vPro™.
- 2. Sold separately or as an optional feature.
- 3. Must be configured at time of purchase.

HP ProDesk 400 G7 Small Form Factor PC



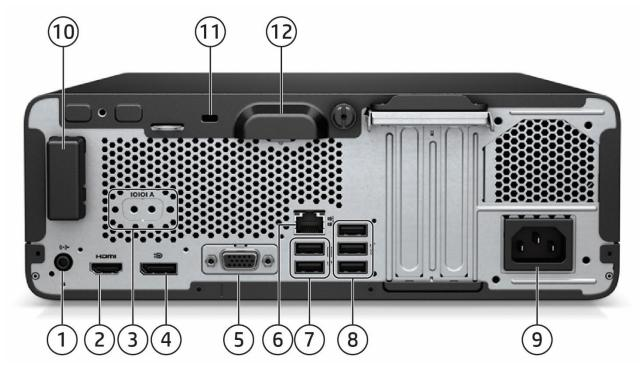
- 1. Slim optical drive (optional)
- 2. SD card 4.0 reader (optional)
- 3. (2) Type-A SuperSpeed USB 10Gbps signaling rate port
- 4. (2) Type-A Hi-Speed USB 480Mbps signaling rate port
- 5. Combo Audio Jack with CTIA and OMTP headset support
- 6. Dual-state power button
- 7. Hard drive activity light

Not Shown

- (1) PCI Express x16
- (1) PCI Express x1
- (2) M.2 (1 as M.2 2230 socket for WLAN/BT/storage¹ and 1 as M.2 2280 socket for storage)

1. Optional

HP ProDesk 400 G7 Small Form Factor PC



- 1. Audio-out connector
- 2. HDMI 1.4
- 3. Serial Port (Optional)
- 4. Dual-Mode DisplayPort™ 1.4 (DP++)
- 5. Flex Port, choice of:
 - DisplayPort™1.4
 VGA
 - HDMI 2.0a
 - Dual Type-A SuperSpeed USB 5Gbps signaling rate

Serial

- Type-C® SuperSpeed USB 10Gbps signaling rate with DisplayPort™ Alt mode
- 6. RJ45 network connector

- 7. (2) Type-A Hi-Speed USB 480Mbps signaling rate port (Supporting wake from S4/S5 with keyboard/mouse connected and enabled in BIOS)
- 8. (3) Type-A SuperSpeed USB 5Gbps signaling rate port
- 9. Power cord connector
- 10. Internal WLAN antenna cover (optional)
- 11. Standard cable lock slot
- 12. Integrated accessory cable lock

Not Shown

Port

Optional PS/2 (2 ports) & serial port card¹ (connected with mainboard via flyer cable)

Optional parallel port1

Optional 4 Serial Port PCIe Card¹ (1 to 4 serial port dongle)


Bay

- (1) 9.5mm internal optical drive bay
- (1) 3.5" internal storage drive bay or (2) 2.5" internal storage drive bays 2

2. SFF can be configured with either (1) 3.5" or (2) 2.5" internal storage drive (2.5-inch drive needs adapter that can only be purchased when configuring the PC from factory with a 2.5" drive)

^{1.} Each of the legacy options will occupy one rear slot.


HP ProDesk 400 G7 Microtower PC



- 1. Slim optical drive (optional)
- 2. Hard drive activity light
- 3. Dual-state power button
 - Not Shown
 - (1) PCI Express x16
 - (2) PCI Express x1
 - (2) M.2 (1 as M.2 2230 socket for WLAN/BT/storage¹ and 1 as M.2 2280 socket for storage)
- 1. Optional

- 4. Combo Audio Jack with CTIA and OMPT headset support
- 5. (2) Type-A Hi-Speed USB 480Mbps signaling rate port
- 6. (2) Type-A SuperSpeed USB 10Gbps signaling rate port
- 7. SD card 4.0 reader (optional)

HP ProDesk 400 G7 Microtower PC



- 1. Audio-out connector
- 2. HDMI 1.4
- 3. Dual-Mode DisplayPort™ 1.4 (DP++)
- 4. Flex Port, choice of:
 - DisplayPort™1.4
 VGA
 - HDMI 2.0a Serial
 - Dual Type-A SuperSpeed USB 5Gbps signaling rate
 - Type-C[®] SuperSpeed USB 10Gbps signaling rate with DisplayPort™ Alt mode)

Not Shown

Port

Optional PS/2 (2 ports) & serial port card (connected with mainboard via flyer cable) 1

Optional parallel port1

Optional 4 Serial Port PCIe Card¹ (1 to 4 serial port dongle)

- (2) Type-A Hi-Speed USB 480Mbps signaling rate
 (Supporting wake from S4/S5 with keyboard/mouse connected and enabled in BIOS)
- 6. (3) Type-A SuperSpeed USB 5Gbps signaling rate port
- 7. Internal WLAN antenna cover (optional)
- 8. RJ45 network connector
- 9. Serial port (optional)
- 10. Integrated accessory cable lock
- 11. Power cord connector
- 12. Standard cable lock slot


Bay

- (1) 9.5mm internal optical drive bay
- (1) 3.5" internal storage drive bay or (1) 2.5" internal storage drive bay
- (1) 3.5" internal storage drive bay
- (1) 2.5" internal storage drive bay

1. Each of the legacy options will occupy one rear slot




HP ProDesk 480 G7 PCI Microtower PC



- 1. Slim optical drive (optional)
- 2. Hard drive activity light
- 3. Dual-state power button
 - **Not Shown**
 - (1) PCI Express x16
 - (1) PCI Express x1
 - (1) PCI x1
 - (2) M.2 (1 as M.2 2230 socket for WLAN/BT/storage¹ and 1 as M.2 2280 socket for storage)
- 1. Optional

- 4. Combo Audio Jack with CTIA and OMTP headset support
- 5. (4) Type-A SuperSpeed USB 5Gbps signaling rate port
- 6. (2) Type-A SuperSpeed USB 10Gbps signaling rate port
- 7. SD card 4.0 reader (optional)

HP ProDesk 480 G7 PCI Microtower PC



- 1. Audio-in/out connector
- 2. Dual-Mode DisplayPort™ 1.4 (DP++)
- 3. VGA port
- 4. Flex Port, choice of:
 - DisplayPort™ 1.4
 VGA
 - HDMI 2.0a Serial
- (2) Type-A Hi-Speed USB 480Mbps signaling rate port (Supporting wake from S4/S5 with keyboard/mouse connected and enabled in BIOS)
 - **Not Shown**

Port

Optional PS/2 (2 ports) & serial port card (connected with mainboard via flyer cable) ¹

Optional parallel port1

Optional 4 Serial Port PCIe Card¹ (1 to 4 serial port dongle)

- 6. (2) Type-A Hi-Speed USB 480Mbps signaling rate port
- 7. Internal WLAN antenna cover (optional)
- 8. RJ45 network connector
- 9 Serial port (optional)
- 10. Integrated accessory cable lock
- 11. Power cord connector
- 12. Standard cable lock slot

Bay

- (1) 9.5mm internal optical drive bay
- (1) 3.5" internal storage drive bay or (1) 2.5" internal storage drive bay
- (1) 2.5" internal storage drive bay
- (1) 3.5" internal storage drive bay

1. Each of the legacy options will occupy one rear slot



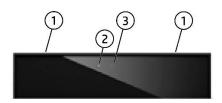
HP ProOne 400 G6 24 All-in-One PC (Touch & Non-Touch)1



- 1. Pull-up webcam (optional)
- 2. Combo Audio Jack with CTIA and OMTP headset support
- 3. Speakers (optional)
- 4. SD media card reader (optional)
- 5. On-screen display (OSD) buttons

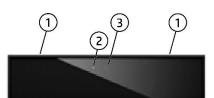
- 6. Hard drive activity light
- 7. Power button
- 8. Type-A SuperSpeed USB 10Gbps signaling rate port (charge support up to 5V/1.5A)
- 9. Type-C® SuperSpeed USB 10Gbps signaling rate port (charge support up to 5V/3A)

HD webcam (optional)



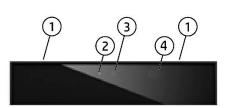
- 1. Dual microphones
- 2. Webcam light
- 3. HD webcam

5MP webcam (optional)



- 1. Dual microphones
- 2. Webcam light
- 3. 5MP webcam

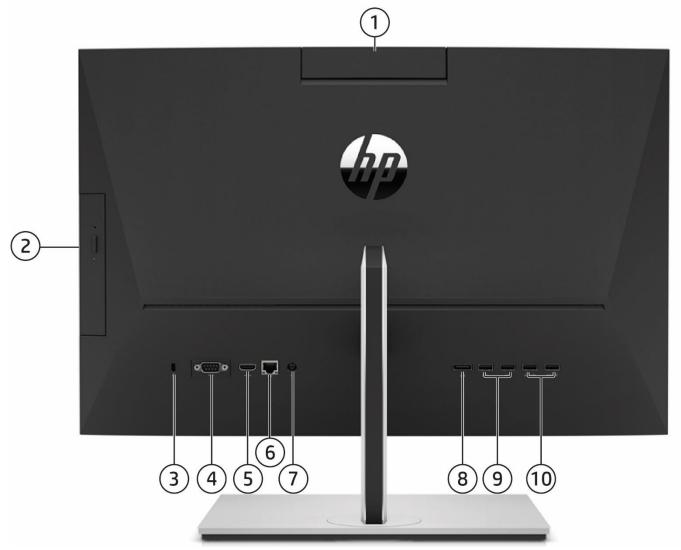
5MP webcam with Infrared (IR) sensors (optional)



- 1. Dual microphones
- 2. Webcam light
- 3. IR/5MP webcam
- 4. IR light



HP ProOne 400 G6 24 All-in-One PC (Touch & Non-Touch)1



- 1. Pull-up webcam (optional)
- 2. Optical disc drive (optional)
- 3. Standard cable lock slot
- 4. Flex Port, choice of:
 - DisplayPort™
 Serial
 - HDMI 2.0a
- 5. HDMI-in

- 6. RJ45 network connector
- 7. Power connector
- 8. Dual-Mode DisplayPort™ 1.4 (DP++)
- 9. (2) Type-A SuperSpeed USB 5Gbps signaling rate port
- (2) Type-A SuperSpeed USB 5Gbps signaling rate port (Supporting wake in from S4/S5 with keyboard/mouse connected and enabled BIOS)

1. Availability may vary by country

HP ProOne 400 G6 20 All-in-One PC (Non-Touch)1



- 1. Dual microphones (optional)
- 2. Webcam privacy shutter (optional)
- 3. HD webcam (optional)
- 4. Webcam light
- 5. Combo Audio Jack with CTIA and OMTP headset support
- 6. Speakers (optional)

- 7. SD media card reader (optional)
- 8. On-screen display (OSD) buttons
- 9. Hard drive activity light
- 10. Power button
- 11. Type-A SuperSpeed USB 10Gbps signaling rate port (charge support up to 5V/1.5A)
- 12. Type-C® SuperSpeed USB 10Gbps signaling rate port (charge support up to 5V/3A)

HP ProOne 400 G6 20 All-in-One PC (Non-Touch)1



- 1. Optical disc drive (optional)
- 2. Standard cable lock slot
- 3. Flex Port, choice of:
 - DisplayPort™
 Serial
 - HDMI 2.0a
- 4. HDMI-in
- 5. RJ45 network connector
- 1. Availability may vary by country

- 6. Power connector
- 7. Dual-Mode DisplayPort™ 1.4 (DP++)
- 8. (2) Type-A SuperSpeed USB 5Gbps signaling rate port
- (2) Type-A SuperSpeed USB 5Gbps signaling rate port (Supporting wake from S4/S5 with keyboard/mouse connected and enabled in BIOS)

Standard Features and Configurable Components (availability may vary by country)

AT A GLANCE

- Choice of four form factors: Microtower, Small Form Factor, Desktop Mini, and All-in-One
- HP developed and engineered UEFI V2.7 BIOS supporting security, manageability and software image stability
- Latest commercial class Intel® 400 Series chipsets supporting latest Intel® 10th Generation Core™ processors¹, featuring integrated Intel® UHD Graphics
 - o Intel Standard Manageability (ISM) comes standard for Intel® Core™ and Pentium™ configurations
 - Optional Intel® vPro™ Technology upgrade with selected Core™ i5 and Core™ i7 processors (vPro™ is optional and requires factory configuration)⁴
- Processor support up to 65W for MT/SFF/AiO and up to 35W for Desktop Mini
- Intel® Optane™ memory available as optional feature
- Choice of Windows 10 Professional, Windows 10 Home, and FreeDOS
- Integrated 10/100/1000 Ethernet Controller, with optional Wi-Fi 6 (802.11ax) and Wi-Fi 5 (802.11ac) and Bluetooth®
- Up to 64GB of DDR4 Synchronous Dynamic Random Access Memory (SDRAM)
- Support for up to three video outputs via two standard video connectors and an optional third video port connector which provides the following choices: DisplayPort™, HDMI, VGA, or USB Type-C® with DisplayPort™ Output on MT/SFF/DM
- Reduce clutter on DM with single cable connection for power and video through USB Type-C® enabled displays with the
 optional USB- Type-C® port w/ DisplayPort Alt Mode and power intake via USB Type-C® Power Delivery up to 100W; reduce
 desktop footprint with the DM mounted behind a USB-C™ enabled display or enable a "All-in-One" experience by docking
 into HP Mini-in-One 24 Display
- New flexibility is delivered by the All-in-One that can be used as a full PC or as an additional display for another desktop or laptop PC via the new HDMI in functionality
- Optional Serial port available on all form factors
- Multiple HDD data drives set up in a SATA RAID array for MT/SFF and support RAID 1 configured from factory
- Optimized chassis design for SFF enabling dual 2.5" internal storage drives
- Integrated accessory cable lock helps secure cabled mouse and keyboard on MT/SFF
- Trusted Platform Module (TPM) 2.0²
- HP BIOSphere Gen6
- HP Client Security Manager Gen6
- HP Sure Click
- HP Manageability Integration Kit Gen4
- HP Image Assistant Gen5
- HP Support Assistant
- High efficiency energy saving power supply
- ENERGY STAR® certified. EPEAT ® 2019 registered where applicable. EPEAT ® registration varies by country. See http://www.epeat.net for registration status by country.5
- TUV Low Blue Light certified for All-in-One. To reach maximum performance, Low Blue Light setting should be enabled in On-screen display (OSD) settings and Night light mode should be turned on in Windows®
- Optimized for Microsoft Teams for All-in-One
- Low halogen³
- All form factors undergo up to 13 MIL-STD tests⁶
- Dust filter available for MT/SFF/DM
- Protected by HP Services, including limited warranties up to 3-3-3 (terms and conditions vary by country; certain restrictions and exclusions apply); Care Packs available with up to 5 years Next Business Day Onsite Hardware Support
- Compliance with CE (Class B) / FCC (Class B) / UL (UL60950-1 / UL62368-1) / CSA (CSA C22.2 No.60950-1-07 / CSA C22.2 No. 62368-1-14) / ICES-003 / CCC / VCCI (Class B) / KCC (Class B)
- 1. Multi core is designed to improve performance of certain software products. Not all customers or software applications will necessarily benefit from use of this technology. Performance and clock frequency will vary depending on application workload and your hardware and software configurations. Intel's numbering, branding and/or naming is not a measurement of higher performance
- 3. External power supplies, power cords, cables and peripherals are not low halogen. Service parts obtained after purchase may not be low halogen.

2. In some scenarios, machines pre-configured with Windows OS or FreeDOS might ship with TPM turned off



Standard Features and Configurable Components (availability may vary by country)

4. Some functionality of vPro technology, such as Intel Active management technology and Intel Virtualization technology, requires additional 3rd party software in order to run. Availability of future "virtual appliances" applications for Intel vPro technology is dependant on 3rd party software providers. Compatibility of this generation of Intel vPro technology-based hardware with future "virtual appliances" is yet to be determined.

5. Based on US EPEAT® registration according to IEEE 1680.1-2018 EPEAT®. Status varies by country. Visit http://www.epeat.net for more information.

6. MIL-STD drop test not performed for All-in-Ones. MIL-STD testing is not intended to demonstrate fitness for U.S. Department of Defense contract requirements or for military use. Test results are not a guarantee of future performance under these test conditions. Accidental damage requires an optional HP Accidental Damage Protection Care Pack.

NOTE: See important legal disclosures for all listed specs in their respective features sections.

PRODUCT NAME

HP ProDesk 400 G6 Desktop Mini PC HP ProDesk 400 G7 Small Form Factor PC HP ProDesk 400 G7 Microtower PC HP ProDesk 480 G7 PCI Microtower PC HP ProOne 400 G6 20 All-in-One PC HP ProOne 400 G6 24 All-in-One PC

OPERATING SYSTEM

Preinstalled Windows® 10 Pro 64 – HP recommends Windows 10 Pro¹

Windows® 10 Pro 64 (National Academic License)1,2

Windows® 10 Home 641

FreeDOS

Web Support Windows® 10 Enterprise 64 (Web Support)¹

- 1. Not all features are available in all editions or versions of Windows. Systems may require upgraded and/or separately purchased hardware, drivers, software or BIOS update to take full advantage of Windows functionality. Windows 10 is automatically updated, which is always enabled. ISP fees may apply and additional requirements may apply over time for updates. See http://www.windows.com/.
- 2. Some devices for academic use will automatically be updated to Windows 10 Pro Education with the Windows 10 Anniversary Update. Features vary; see https://aka.ms/ProEducation for Windows 10 Pro Education feature information.

NOTE: Your product does not support Windows 8 or Windows 7. In accordance with Microsoft's support policy, HP does not support the Windows® 8 or Windows 7 operating system on products configured with Intel® and AMD® 7th generation and forward processors or provide any Windows® 8 or Windows 7 drivers on http://www.support.hp.com. A full list of HP products and the Windows 10 versions tested is available on the HP support website. https://support.hp.com/us-en/document/c05195282

CHIPSET

 DM
 SFF
 MT
 AiO

 Intel® Q470
 X
 X
 X
 X

Standard Features and Configurable Components (availability may vary by country)

PROCESSORS

Intel® 10 th Generation Core™ Processors	<u>DM</u>	<u>SFF</u>	<u>MT</u>	<u>AiO</u>
Intel® Core™ i7-10700 Processor¹ 65W 2.9 GHz base frequency Up to 4.8 GHz max. turbo frequency with Intel® Turbo Boost Technology² 16 MB cache, 8 cores, 16 threads Intel® UHD Graphics 630 Supports DDR4 memory up to 2933 MT/s data rate Supports Intel® vPro™ Technology and Intel® Stable Image Platform Program (SIPP)³		X	x	x
Intel® Core™ i7-10700T Processor¹ 35W 2.0 GHz base frequency Up to 4.5 GHz max. turbo frequency with Intel® Turbo Boost Technology² 16 MB cache, 8 cores, 16 threads Intel® UHD Graphics 630 Supports DDR4 memory up to 2933 MT/s data rate Supports Intel® vPro™ Technology and Intel® Stable Image Platform Program (SIPP)³	х			X
Intel® Core™ i5-10600 Processor¹ 65W 3.3 GHz base frequency Up to 4.8 GHz max. turbo frequency with Intel® Turbo Boost Technology² 12 MB cache, 6 cores, 12 threads Intel® UHD Graphics 630 Supports DDR4 memory up to 2666 MT/s data rate Supports Intel® vPro™ Technology and Intel® Stable Image Platform Program (SIPP)³		x	х	X
Intel® Core™ i5-10600T Processor¹ 35W 2.4 GHz base frequency Up to 4.0 GHz max. turbo frequency with Intel® Turbo Boost Technology² 12 MB cache, 6 cores, 12 threads Intel® UHD Graphics 630 Supports DDR4 memory up to 2666 MT/s data rate Supports Intel® vPro™ Technology and Intel® Stable Image Platform Program (SIPP)³	х			x
Intel® Core™ i5-10500 Processor¹ 65W 3.1 GHz base frequency Up to 4.5 GHz max. turbo frequency with Intel® Turbo Boost Technology² 12 MB cache, 6 cores, 12 threads		х	х	х



Intel® UHD Graphics 630 Supports DDR4 memory up to 2666 MT/s data rate Supports Intel® vPro™ Technology and Intel® Stable Image Platform Program (SIPP)³				
Intel® Core™ i5-10500T Processor¹ 35W 2.3 GHz base frequency Up to 3.8 GHz max. turbo frequency with Intel® Turbo Boost Technology² 12 MB cache, 6 cores, 12 threads Intel® UHD Graphics 630 Supports DDR4 memory up to 2666 MT/s data rate Supports Intel® vPro™ Technology and Intel® Stable Image Platform Program (SIPP)³	х			X
Intel® Core™ i5-10400 Processor¹ 65W 2.9 GHz base frequency Up to 4.3 GHz max. turbo frequency with Intel® Turbo Boost Technology² 12 MB cache, 6 cores, 12 threads Intel® UHD Graphics 630 Supports DDR4 memory up to 2666 MT/s data rate		x	x	x
Intel® Core™ i5-10400T Processor¹ 35W 2.0 GHz base frequency Up to 3.6 GHz max. turbo frequency with Intel® Turbo Boost Technology² 12 MB cache, 6 cores, 12 threads Intel® UHD Graphics 630 Supports DDR4 memory up to 2666 MT/s data rate	х			x
Intel® Core™ i3-10320 Processor¹ 65W 3.8 GHz base frequency Up to 4.6 GHz max. turbo frequency with Intel® Turbo Boost Technology² 8 MB cache, 4 cores, 8 threads Intel® UHD Graphics 630 Supports DDR4 memory up to 2666 MT/s data rate		x	x	x
Intel® Core™ i3-10300 Processor¹ 65W 3.7 GHz base frequency Up to 4.4 GHz max. turbo frequency with Intel® Turbo Boost Technology² 8 MB cache, 4 cores, 8 threads Intel® UHD Graphics 630 Supports DDR4 memory up to 2666 MT/s data rate	х	X	X	X



	DM	SFF	MT	AiO
Intel® Core™ i3-10300T Processor¹ 35W 3.0 GHz base frequency Up to 3.9 GHz max. turbo frequency with Intel® Turbo Boost Technology² 8 MB cache, 4 cores, 8 threads Intel® UHD Graphics 630 Supports DDR4 memory up to 2666 MT/s data rate	X			X
Intel® Core™ i3-10100 Processor¹ 65W 3.6 GHz base frequency Up to 4.3 GHz max. turbo frequency with Intel® Turbo Boost Technology² 6 MB cache, 4 cores, 8 threads Intel® UHD Graphics 630 Supports DDR4 memory up to 2666 MT/s data rate		x	X	X
Intel® Core™ i3-10100T Processor¹ 35W 3.0 GHz base frequency Up to 3.8 GHz max. turbo frequency with Intel® Turbo Boost Technology² 6 MB cache, 4 cores, 8 threads Intel® UHD Graphics 630 Supports DDR4 memory up to 2666 MT/s data rate	X			X

Intel® Pentium® Processors	<u>DM</u>	<u>SFF</u>	<u>MT</u>	<u>AiO</u>
Intel® Pentium® Gold G-6600 Processor¹ 58W 4.2 GHz base frequency 4 MB cache, 2 cores, 4 threads Intel® UHD Graphics 630 Supports DDR4 memory up to 2666 MT/s data rate		х	х	х
Intel® Pentium® Gold G-6500 Processor¹ 58W 4.1 GHz base frequency 4 MB cache, 2 cores, 4 threads Intel® UHD Graphics 630 Supports DDR4 memory up to 2666 MT/s data rate		x	x	x
Intel® Pentium® Gold G-6500T Processor¹ 35W 3.5 GHz base frequency 4 MB cache, 2 cores, 4 threads Intel® UHD Graphics 630 Supports DDR4 memory up to 2666 MT/s data rate	х			х



Standard Features and Configurable Components (availability may vary by country)

	<u>DM</u>	<u>SFF</u>	<u>MT</u>	<u>AiO</u>
Intel® Pentium® Gold G-6400 Processor¹ 58W 4.0 GHz base frequency 4 MB cache, 2 cores, 4 threads Intel® UHD Graphics 610 Supports DDR4 memory up to 2666 MT/s data rate		x	x	
Intel® Pentium® Gold G-6400T Processor¹ 35W 3.4 GHz base frequency 4 MB cache, 2 cores, 4 threads Intel® UHD Graphics 610 Supports DDR4 memory up to 2666 MT/s data rate	x			x

^{1:} Multi-core is designed to improve performance of certain software products. Not all customers or software applications will necessarily benefit from use of this technology. Performance and clock frequency will vary depending on application workload and your hardware and software configurations. Intel's numbering, branding and/or naming is not a measurement of higher performance.

NOTE: Memory speed 2666 and 2933 MT/s can be achieved via two UDIMMs per channel (2DPC) when populated with the same part number.



^{2.} Intel® Turbo Boost technology requires a PC with a processor with Intel Turbo Boost capability. Intel Turbo Boost performance varies depending on hardware, software and overall system configuration. See www.intel.com/technology/turboboost for more information.

^{3.} Some functionality of vPro technology, such as Intel Active management technology and Intel Virtualization technology, requires additional 3rd party software in order to run. Availability of future "virtual appliances" applications for Intel vPro technology is dependent on 3rd party software providers. Compatibility with future "virtual appliances" is yet to be determined.

Standard Features and Configurable Components (availability may vary by country)

GRAPHICS

Integrated Graphics	<u>DM</u>	<u>SFF</u>	<u>MT</u>	<u>AiO</u>
Intel® UHD Graphics 630 (integrated on 10 th gen Core i7/i5/i3 processors and Pentium® Gold G-6600, G-6500 and G-6500T)	X	Х	Х	X
Intel® UHD Graphics 610 (integrated on Pentium® Gold G-6400, G-6400T)	X	X	Х	X
Optional Discrete Graphics Solutions	<u>DM</u>	<u>SFF</u>	<u>MT</u>	<u>AiO</u>
AMD® Radeon™ R7 430 2GB 2DP		X	X	
AMD® Radeon™ R7 430 2GB DP+VGA		X	X	
AMD® Radeon™ 520 1GB VGA +DP			X	
AMD® Radeon™ RX 550X 4GB DP+HDMI		X	Х	
AMD® Radeon™ 630 with 2GB GDDR5*	_			X

^{*}AMD® Radeon™ 630 with 2GB GDDR5 must be configured at purchase

Adapters and Cables	<u>DM</u>	<u>SFF</u>	<u>MT</u>	<u>AiO</u>
HP DisplayPort™ Cable	X	X	X	X
HP DisplayPort™ to DVI-D Adapter	X	X	X	X
HP DisplayPort™ to HDMI True 4K Adapter	Х	X	Х	X
HP DisplayPort™ to VGA Adapter	X	X	X	X
HP USB to Serial Port Adapter	X	X	X	X

STORAGE

3.5 inch SATA Hard Disk Drives (HDD)	<u>DM</u>	<u>SFF</u>	<u>MT</u>	<u>AiO</u>
500GB 7200RPM 3.5in SATA HDD		X	X	
1TB 7200RPM 3.5in SATA HDD		X	X	
2TB 7200RPM 3.5in SATA HDD		X	Х	

2.5 inch SATA Hard Disk Drives (HDD)	<u>DM</u>	<u>SFF</u>	<u>MT</u>	<u>AiO</u>
500GB 7200RPM 2.5in SATA HDD	X	X	X	X
1TB 7200RPM 2.5in SATA HDD	X	X	Х	X
2TB 5400RPM 2.5in SATA HDD	X	X	Х	X
500GB 7200RPM 2.5in Self Encrypted OPAL2 SATA HDD*	X	X	Х	X
500GB 7200RPM 2.5in Self Encrypted Federal Information Processing Standard SATA HDD*	х	Х	X	X

^{*} Storage DriveLock does not work with Self Encrypting or Optane based storage

M.2 PCIe NMVe Solid State Drives (SSD)	<u>DM</u>	<u>SFF</u>	<u>MT</u>	<u>AiO</u>
256GB M.2 2280 PCIe NVMe SSD	X	Х	X	X
512GB M.2 2280 PCIe NVMe SSD	X	Х	Х	X
128GB M.2 2280 PCIe NVMe Three Layer Cell SSD	X	Х	Х	X



Standard Features and Configurable Components (availability may vary by country)

256GB M.2 2280 PCIe NVMe Three Layer Cell SSD	X	X	X	X
512GB M.2 2280 PCIe NVMe Three Layer Cell SSD	X	X	X	X
1TB M.2 2280 PCIe NVMe Three Layer Cell SSD	X	X	Х	X
256GB M.2 2280 PCIe NVMe Self Encrypted OPAL2 Three Layer Cell SSD*	X	X	Х	X
512GB M.2 2280 PCIe NVMe Self Encrypted OPAL2 Three Layer Cell SSD*	X	X	Х	X
256GB Intel® Optane™ Memory H10 with Solid State Storage*	X	X	Х	X
512GB Intel® Optane™ Memory H10 with Solid State Storage*	X	X	Х	X

^{*} Storage DriveLock does not work with Self Encrypting or Optane based storage

Optical Disc Drives	<u>DM</u>	<u>SFF</u>	<u>MT</u>	<u>AiO</u>
HP 9.5mm Slim DVD-ROM Drive ¹		X	X	X
HP 9.5mm Slim DVD Writer Drive ²		Х	X	X
HP 9.5mm Slim Blu-Ray Writer Drive ³		Х	X	X

^{1.} HD-DVD disks cannot be played on this drive. No support for DVD-RAM. Actual speeds may vary. Don't copy copyright-protected materials. Double Layer discs can store more data than single layer discs. Discs burned with this drive may not be compatible with many existing single-layer DVD drives and players.

^{3.} With Blu-Ray, certain disc, digital connection, compatibility and/or performance issues may arise, and do not constitute defects in the product. Flawless playback on all systems is not guaranteed. In order for some Blu-ray titles to play, they may require a DVI or HDMI digital connection and your display may require HDCP support. HD-DVD movies cannot be played on this Desktop PC.

Media Card Reader	<u>DM</u>	<u>SFF</u>	<u>MT</u>	<u>AiO</u>
SD 4.0 with 5-in-1 Interface (Supports SD, SDXC, SDHC, UHS-I, UHS-II)		X	Х	
SD 3.0 with 4-in-1 Interface (Supports SD, SDXC, SDHC, UHS-I)				Х

NOTE: For hard drives and solid state drives, GB = 1 billion bytes. TB = 1 trillion bytes. Actual formatted capacity is less. Up to 36 GB (for Windows 10) of system disk is reserved for the system recovery software.

MEMORY

	<u>DM</u>	<u>SFF</u>	<u>MT</u>	<u>AiO</u>
DDR4-2666 (Transfer rates up to 2666 MT/s), 64 GB, 2 SODIMM	Х			X
DDR4-2666 (Transfer rates up to 2666 MT/s), 64 GB, 2 DIMM		Х	X	
DDR4-3200 (Transfer rates up to 3200 MT/s), 64 GB, 2 SODIMM	X			X
DDR4-3200 (Transfer rates up to 3200 MT/s), 64 GB, 2 DIMM		X	X	

mory Configuration				
4 GB (4 GB x 1)	Х	Х	X	X
8 GB (4 GB x 2)	Х	Х	X	X
8 GB (8 GB x 1)	Х	Х	X	X
16 GB (8 GB x 2)	Х	Х	X	X
16 GB (16 GB x 1)	Х	Х	X	X
32 GB (16 GB x 2)	Х	Х	X	X
32 GB (32 GB x 1)	Х	Х	Х	X



^{2.} Don't copy copyright-protected materials.

Standard Features and Configurable Components (availability may vary by country)

64 GB (32 GB x 2)	X	X	X	X

NOTE: For systems configured with more than 3 GB of memory and a 32-bit operating system, all memory may not be available due to system resource requirements. Addressing memory above 4 GB requires a 64-bit operating system.

NOTE: Memory modules support data transfer rates up to 2666 MT/s and 3200 MT/s respectively depending on memory module used; actual data rate is determined by the system's configured processor. See processor specifications for supported memory data rate.

NOTE: All memory slots are customer accessible / upgradeable.

NOTE: Memory speed 2666 and 2933 MT/s can be achieved via two UDIMMs per channel (2DPC) when populated with the same part number.

NETWORKING/COMMUNICATIONS

Ethernet (RJ-45)		<u>SFF</u>	<u>MT</u>	<u>AiO</u>
Intel® I219-LM Gigabit Network Connection (standard)	X	X	X	X
Intel® I210-T1 PCIe x1 Gigabit Network Interface Card (optional)		X	X	
Wireless ¹				
Intel® Wi-Fi 6 AX201 802.11ax 2x2 with Bluetooth® M.2 Combo Card vPro™	X	X	X	X
Intel® Wi-Fi 6 AX201 802.11ax 2x2 with Bluetooth® M.2 Combo Card non- vPro™	X	х	х	X
Realtek RTL8822CE 802.11ac 2x2 with Bluetooth® M.2 Combo Card	X	X	X	X
Realtek RTL8821CE 802.11ac 1x1 with Bluetooth® M.2 Combo Card	X	X	X	X

^{1.} Wireless access point and Internet service required and not included. Availability of public wireless access points limited.

KEYBOARDS AND POINTING DEVICES

eyboards each of the second of	<u>DM</u>		<u>MT</u>	<u>AiO</u>
HP PS/2 Business Slim Standalone Wired Keyboard		Х	X	
HP Wired Desktop 320K Keyboard	Х	X	X	X
HP USB Business Slim Wired SmartCard CCID Keyboard	Х	Х	X	X
HP USB & PS/2 Washable Standalone Wired Keyboard X		Х	X	Х
HP USB Wired Keyboard	Х	Х	Х	Х
HP Universal USB Wired Keyboard	X	Х	X	Х

Keyboard & Mouse Combo	<u>DM</u>	<u>SFF</u>	<u>MT</u>	<u>AiO</u>
HP Business Slim Wireless Keyboard and Mouse	Х	X	Х	Х
HP USB PS/2 Washable Keyboard and Mouse Wired	Х	X	X	Х

louse	<u>DM</u>	<u>SFF</u>	<u>MT</u>	<u>AiO</u>
HP PS/2 Mouse		X	Х	
HP Wired Desktop 320M Mouse	X	X	Х	Х
HP USB Optical Wired Mouse	X	X	X	Х
HP USB Hardened Optical Wired Mouse	X	X	Х	Х
HP USB 1000dpi Laser Mouse	X	X	Х	Х
HP USB & PS/2 Washable Wired Mouse Standalone	X	X	Х	Х
HP USB Fingerprint Mouse	X	X	X	Х



Standard Features and Configurable Components (availability may vary by country)

NOTE: Availability may vary by country

SECURITY

	<u>DM</u>	<u>SFF</u>	<u>MT</u>	<u>AiO</u>
TPM 2.0 (FW: 7.85) endpoint security controller (Infineon SLB9670) shipped with Windows 10. Common Criteria EAL4+ Certified. FIPS 140-2 Level 2 Certified.	х	х	х	х
Intrusion Sensor (Optional)		X	X	
Intrusion Sensor (integrated in the system board, can be enabled/disabled through BIOS)	х			х
Support for chassis cable lock devices	X (10 mm barrel or smaller)	x	x	x
Support for chassis padlocks devices	X	X	X	
Support for table lock				Х
SATA port disablement (via BIOS)	X	X	X	X
Serial, USB enable/disable (via BIOS)	X	X	X	X
Intel® Identify Protection Technology (IPT)1	X	X	X	X
Removable media write/boot control	X	X	X	X
Power-on password (via BIOS)	X	X	X	X
Setup password (via BIOS)	X	X	X	Х

^{1.} Models configured with Intel® Core™ processors have the ability to utilize advanced security protection for online transactions. IPT, used in conjunction with participating web sites, provides double identity authentication by adding a hardware component in addition to the usual user name and password. IPT is initialized through an HP Client Security module

Standard Features and Configurable Components (availability may vary by country)

PORTS

ernal Slots and Ports	<u>DM</u>	<u>SFF</u>	<u>M</u>	<u>IT</u>	<u>AiO</u>
			<u>400</u>	480 PCI	
M.2 PCIe	(1) M.2 PCle	(1) M.2 PCle x1	(1) M.2	PCle x1	(1) M.2 PCIe
	x1 2230 (for	2230 (for	2230) (for	x1 2230 (for
	WLAN/BT)	WLAN/BT/storage1)	WLAN/BT	/storage¹)	WLAN)
	(1) M.2 PCle	(1) M.2 PCle x4	(1) M.2	PCle x4	(1) M.2 PCle
	x4 2280 (for	2280 (for storage)	2280 (for	storage)	x4 2280 (for
	storage)				storage)
PCI Express v3.0 x1		1	2	1	
PCI Express v3.0 x16		1	•	1	
PCI x1				1	
SATA port		3		3	
Integrated SATA storage connector	1			·	1

NOTE: For Desktop Mini with M.2 Storage config, there will be no SATA drive bracket. If you plan to use or upgrade the storage with any 2.5" SATA drive, please select a DM SATA Drive Bracket (available as both factory configured and after market option).

1. Optional.

Bays	<u>DM</u>	<u>SFF</u>	<u>MT</u>	<u>AiO</u>
9.5mm Slim Optical Disc Drive (ODD)		1	1	1 ¹
SD Card Reader		1	1	1
2.5" Internal Storage Drive	1	2 ²	1	1
3.5" Internal Storage Drive		1 ²	23	

^{1.} Must be configured at time of purchase

^{3.} MT's one of the 3.5" bay can be configured as either (1) 3.5" internal storage drive bay or (1) 2.5" internal storage drive bay (2.5-inch drive needs an adapter that can only be purchased when configuring the PC from factory with a 2.5" drive.)

tandard User Accessible	<u>DM</u>	<u>SFF</u>	<u>MT</u>		<u>AiO</u>
orts			<u>400</u>	<u>480 PCI</u>	
Type-A Hi-Speed USB 480Mbps signaling rate port	2¹ (rear)	2 (front) 2 (rear)	2 (front) 2 (rear)	4 (rear)	
Type-A SuperSpeed USB 5Gbps signaling rate port	1 (front) 2 (rear)	3 (rear)	3 (rear)	4 (front)	4 (rear)
Type-A SuperSpeed USB 10Gbps signaling rate port	1 (front)	2 (front)	2 (front)	2 (front)	1 (side)
Type-C® SuperSpeed USB 10Gbps signaling rate port	1 (front)				1 (side)
Video	1 DisplayPort™ 1.4 (rear) 1 HDMI 1.4 (rear)	1 DisplayPort™ 1.4 (rear) 1 HDMI 1.4 (rear)	1 DisplayPort™ 1.4 (rear) 1 HDMI 1.4 (rear)	1 DisplayPort™ 1.4 (rear) 1 VGA (rear)	1 DisplayPort™ 1.4 (rear) 1 HDMI 1.4 in (rear)

^{2.} SFF can be configured with either (1) 3.5" or (2) 2.5" internal storage drive (2.5-inch drive needs adapter that can only be purchased when configuring the PC from factory with a 2.5" drive.)

Audio	1 Combo Audio Jack with CTIA and OMTP headset support (front)	1 Combo Audio Jack with CTIA and OMTP headset support (front)	1 Combo Audio Jack with CTIA and OMTP headset support (front)	1 Combo Audio Jack with CTIA and OMTP headset support (side)
Network Interface	1 RJ45 (rear)	1 RJ45 (rear)	1 RJ45 (rear)	1 RJ45 (rear)

^{1.} Upgradeable to SuperSpeed USB 10Gbps signaling rate port if configured with additional digital video port via Flex Port 1 and/or Intel® vPro™

r Configurable Non-PCIe/PCI Slot User Accessible Ports					
rible Port 1, choice of one he following:	<u>DM</u>	<u>SFF</u>	<u>MT</u> 400	480 PCI	<u>AiO</u>
Type-A USB		2 Type-A SuperSpeed USB 5Gbps signaling rate port	2 Type-A SuperSpeed USB 5Gbps signaling rate port		
Type-C [®] USB	1 SuperSpeed USB 10Gbps signaling rate port w/ DisplayPort™ Alt Mode and power intake via USB Type-C® Power Delivery up to 100W	1 SuperSpeed USB 10Gbps signaling rate port w/ DisplayPort™ Alt Mode	1 SuperSpeed USB 10Gbps signaling rate port w/ DisplayPort™ Alt Mode		
Video	1 DisplayPort™ 1.4 <u>or</u> HDMI 2.0a <u>or</u> VGA	1 DisplayPort™ 1.4 <u>or</u> HDMI 2.0a <u>or</u> VGA	1 DisplayPo HDMI 2.0a		1 DisplayPort™ 1.4 <u>or</u> HDMI 2.0a
Serial (RS-232)	1 ¹	1	1		1

^{1.} Sold separately or as an optional feature

(1) Flexible Port 2, choice of one of the following:	<u>DM</u>	<u>SFF</u>	<u>MT</u>	<u>AiO</u>
Type-A USB	2 Hi-Speed USB 480Mbps signaling rate port ¹			
Serial (RS-232)	1 ¹	1 ¹	11	

^{1.} Must be configured at time of purchase

Standard Features and Configurable Components (availability may vary by country)

USB SPECIFICATION AND MARKETING NAME MAPPING TABLE

Marketing Name	Technical Terminology
Hi-Speed USB 480Mbps signaling rate	USB 2.0
SuperSpeed USB 5Gbps signaling rate	USB 3.2 Gen 1
SuperSpeed USB 10Gbps signaling rate	USB 3.2 Gen 2
SuperSpeed USB 20Gbps signaling rate	USB 3.2 Gen 2x2



Standard Features and Configurable Components (availability may vary by country)

SOFTWARE COMPONENTS AND APPLICATIONS WITH WINDOWS

Preinstalled Software

HP BIOSphere Gen6¹⁷
HP Secure Erase¹⁸
HP DriveLock & Automatic DriveLock²⁰
BIOS Update via Network
Absolute Persistence Module¹⁹
Pre-boot Authentication

Software

HP JumpStarts
HP Privacy Settings
HP Setup Integrated OOBE
HP Support Assistant²¹
HP Noise Cancellation Software
Buy Office (sold separately)
Xerox® DocuShare® (30 day free trial offer)²⁶

Manageability Features

HP Desktop Support Utility

HP Driver Packs²²

HP System Software Manager (SSM) (download)

HP BIOS Config Utility (BCU) (download)

HP Cloud Recovery³⁸

HP Client Catalog (download)

HP Manageability Integration Kit for Microsoft System Center Configuration Management Gen4²³

HP Image Assistant Gen5

Ivanti Management Suite (download)²⁴

Client Security Software

HP Client Security Manager Gen6²⁵ HP Power On Authentication Windows Defender²⁷

Security Management

Trusted Platform Module TPM 2.0 Embedded Security Chip shipped with Windows 10. (Common Criteria EAL4+ Certified) Serial. USB enable/disable (via BIOS)

Power-on password (via BIOS)

Setup password (via BIOS)

HP Sure Sense³⁴

HP Sure Click³⁷

- 17. HP BIOSphere Gen6 is available on select HP Pro and Elite PCs. Features may vary depending on the platform and configurations.
- 18. Secure Erase for the methods outlined in the National Institute of Standards and Technology Special Publication 800-88. "Clear" sanitation method. HP Secure Erase does not support platforms with Intel® Optane™.

19. Absolute agent is shipped turned off, and will be activated when customers activate a purchased subscription. Subscriptions can be purchased for terms ranging multiple years. Service is limited, check with Absolute for availability outside the U.S. The Absolute Recovery Guarantee is a limited warranty. Certain conditions apply. For full details visit: http://www.absolute.com/company/legal/agreements/computrace-agreement. Data Delete is an optional service provided by Absolute Software. If utilized, the Recovery Guarantee is null and void. In order to use the Data Delete service, customers must first sign a Pre-Authorization Agreement and either obtain a PIN or purchase one or more RSA SecurID tokens from Absolute Software.

- 20. Storage DriveLock does not work with Self Encrypting or Optane based storage
- 21. HP Support Assistant requires Windows and Internet access.
- 22. HP Driver Packs not preinstalled, however available for download at http://www.hp.com/go/clientmanagement.
- 23. HP Manageability Integration Kit can be downloaded from http://www8.hp.com/us/en/ads/clientmanagement/overview.html
- 24. Ivanti Management Suite subscription required.



- 25. HP Client Security Manager Gen6 requires Windows and is available on the select HP Elite and Pro PCs.
- 26. Simply sign up and start using Xerox® DocuShare® Go. No credit card. No obligation. Data will become unavailable unless a subscription is entered before the end of the 30 day free trial period. See visit http://www.xerox.com/docusharego for details.
- 27. Windows Defender Opt In, Windows 10, and internet connection required for updates.
- 37. HP Sure Click requires Windows 10 and supports Microsoft Internet Explorer, Google Chrome™, and Chromium™. Supported attachments include Microsoft Office (Word, Excel, PowerPoint) and PDF files in read only mode, when Microsoft Office or Adobe Acrobat are installed.
 38. HP Cloud Recovery is available for HP Elite and Pro desktops and laptops PCs with Intel® or AMD processors and requires an open, wired network connection (DM/AiO). Note: You must back up important files, data, photos, videos, etc. before use to avoid loss of data. Detail please refer to: https://support.hp.com/us-en/document/c05115630.



Standard Features and Configurable Components (availability may vary by country)

UNIT ENVIRONMENT AND OPERATING CONDITIONS

General Unit Operating Guidelines

- Keep the computer away from excessive moisture, direct moisture and the extremes of heat and cold, to ensure that unit is operated within the specified operating range.
- Leave a 10.2 cm (4 in) clearance on all vented sides of the computer to permit the required airflow.
- Never restrict airflow into the computer by blocking any vents or air intakes.
- Do not stack computers on top of each other or place computers so near each other that they are subject to each other's re-circulated or preheated air.
- Occasionally clean the air vents on the front, back, and any other vented side of the computer. Lint, dust and other foreign
 matter can block the vents and limit the airflow.
- If the computer is to be operated within a separate enclosure, intake and exhaust ventilation must be provided on the enclosure, and the same operating guidelines listed above will still apply.

Temperature Range Operating: 5° to 35° C¹

Non-Operating for AiO: -20° to 60° C1

Non-Operating for MT/SFF/DM: -30° to 60° C1

Relative Humidity Operating: 5% to 90% (non-condensing at ambient)

Non-operating: 5% to 90% (non-condensing at ambient)

Maximum Altitude Operating: 5000m

(unpressurized) Non-operating: 50000ft (15240 m)

1. Operating temperature is de-rated 1.0 deg C per 300 m (1000 ft) to 3000 m (10,000 ft) above sea level, no direct sustained sunlight. Maximum rate of change is 10 deg C/Hr. The upper limit may be limited by the type and number of options installed.



Standard Features and Configurable Components (availability may vary by country)

ENVIRONMENTAL & INDUSTRY

HP ProDesk 400 G6 Desktop Mini PC

Eco-Label Certifications & declarations	This product has received or is in the process of being certified to the following approvals and malabeled with one or more of these marks: • IT ECO declaration • US ENERGY STAR® certified • EPEAT® 2019 registered where applicable. EPEAT® registration varies by country. See http://www.epeat.net for registration status in your country*. Search keyword generator on HP's party option store for solar generator accessories at http://www.hp.com/go/options. • TCO Certified 8.0 *Based on US EPEAT® registration according to IEEE 1680.1-2018 EPEAT®. Status varies by country. Visit http://www.epeat.net for more information.			
System Configuration	The configuration used for the Ene		ed Noise Emissions data for the	
Energy Consumption (in accordance with US ENERGY STAR® test method)	Desktop model is based on a Typica 115VAC, 60Hz	230VAC, 50Hz	100VAC, 60Hz	
Normal Operation (Short idle)	4.52 W	4.55 W	4.49 W	
Normal Operation (Long idle)	3.85 W	3.86 W	3.84 W	
Sleep	0.62 W	0.67 W	0.60 W	
Off	0.55 W	0.55 W	0.55 W	
Heat Dissipation*	STAR® certified configurations, then endisk drive, a high efficiency power supp		a typically configured PC featuring a hard perating system. 100VAC, 50Hz	
Normal Operation (Short idle)	15 BTU/hr	16 BTU/hr	15 BTU/hr	
Normal Operation (Long idle)	13 BTU/hr	13 BTU/hr	13 BTU/hr	
Sleep	2 BTU/hr	2 BTU/hr	2 BTU/hr	
Off	2 BTU/hr	2 BTU/hr	2 BTU/hr	
	NOTE: Heat dissipation is calculated ba hour.	ised on the measured watts, assi	uming the service level is attained for one	
Declared Noise Emissions (in accordance with	Sound Power (L _{WAd} , bels)		Sound Pressure (L _{pAm} , decibels)	
ISO 7779 and ISO 9296)	•			
ISO 7779 and ISO 9296) Typically Configured – Idle	2.9		19	
ISO 7779 and ISO 9296) Typically Configured –	2.9 3.2 This product can be upgraded, poss		21.4	

		re available throughout the warranty period and c	or for up to "5" years after the end of		
Datteries	production.	a) in this are dust somely with FILDiventing 2006/6	CIFC		
Batteries	This battery(s) in this product comply with EU Directive 2006/66/EC				
	Batteries use	d in the product do not contain:			
	Mercury greater than 1ppm by weight				
	Cadmium gre	ater than 20ppm by weight			
		CR2032 (coin cell)			
Additional Information	Battery type:	Lithium It is in compliance with the Restrictions of Hazardo	ous Substances (PoHS) directive		
Auditional milormation	2011/65/EC.	it is in compliance with the Restrictions of Hazardo	ous substances (Rons) un ective -		
		duct is designed to comply with the Waste Electric	al and Electronic Equipment (WEEE)		
	Directive – 20	002/96/EC.			
		t is in compliance with California Proposition 65 (S	state of California; Safe Drinking Wate		
		forcement Act of 1986).			
		ts weighing over 25 grams used in the product are toontains a minimum of 35% post-consumer recy			
		ved post-consumer recycled plastic.*	reted (i city plastic (by well), including		
	• This product is 95.1% recycle-able when properly disposed of at end of life.				
	*Recycled plas	tic content percentage is based on the definition set in t	the IEEE 1680.1-2018 standard.		
Packaging Materials	External:	PAPER/Paper	450 g		
(vary by country)	Internal:	PAPER/Molded Pulp	74 g		
Material Usage		PLASTIC/Polyethylene low density - LDPE does not contain any of the following substances is	5 g		
	Asbestos Certain Azo Certain Brod Cadmium Chlorinated Chlorinated Formaldehy Halogenate Lead carbod Lead and Lee Mercuric Ox Nickel – finiticarried by the Ozone Deple	minated Flame Retardants – may not be used as fl Hydrocarbons Paraffins yde d Diphenyl Methanes nates and sulfates ead compounds ide Batteries shes must not be used on the external surface des	ame retardants in plastics		
	 Polybromin Polychlorin Polychlorin Polyvinyl Ch voluntarily re Radioactive 	ated Biphenyl Ethers (PBBEs) ated Biphenyl Oxides (PBBOs) ated Biphenyl (PCB) ated Terphenyls (PCT) nloride (PVC) – except for wires and cables, and cer emoved from most applications.			

Packaging Usage	HP follows these guidelines to decrease the environmental impact of product packaging:
	• Eliminate the use of heavy metals such as lead, chromium, mercury and cadmium in packaging materials.
	Eliminate the use of ozone-depleting substances (ODS) in packaging materials.
	Design packaging materials for ease of disassembly.
	Maximize the use of post-consumer recycled content materials in packaging materials.
	Use readily recyclable packaging materials such as paper and corrugated materials.
	 Reduce size and weight of packages to improve transportation fuel efficiency. Plastic packaging materials are marked according to ISO 11469 and DIN 6120 standards.
End-of-life Management and Recycling	HP Inc. offers end-of-life HP product return and recycling programs in many geographic areas. To recycle your product, please go to: http://www.hp.com/go/reuse-recycle or contact your nearest HP sales office. Products returned to HP will be recycled, recovered or disposed of in a responsible manner.
	The EU WEEE directive (2002/95/EC) requires manufacturers to provide treatment information for each product type for use by treatment facilities. This information (product disassembly instructions) is posted on the Hewlett Packard web site at: http://www.hp.com/go/recyclers. These instructions may be used by recyclers and other WEEE treatment facilities as well as HP OEM customers who integrate and re-sell HP equipment. Global Citizenship Report
	http://www.hp.com/hpinfo/globalcitizenship/gcreport/index.html
	Eco-label certifications
	http://www8.hp.com/us/en/hp-information/environment/ecolabels.html
	ISO 14001 certificates:
	http://www.hp.com/hpinfo/globalcitizenship/environment/pdf/PC_GBU_Product_Design_ISO_14K_
	Certificate.pdf and
	http://www.hp.com/hpinfo/globalcitizenship/environment/pdf/cert.pdf

HP ProDesk 400 G7 Smal	ll Form Factor PC		
Eco-Label Certifications & declarations	This product has received or is in t labeled with one or more of these IT ECO declaration US ENERGY STAR® certified EPEAT® 2019 registered where a http://www.epeat.net for registra party option store for solar general	marks: pplicable. EPEAT® registration vation status in your country*. Sear	aries by country. See och keyword generator on HP's 3rd
	• TCO Certified 8.0 *Based on US EPEAT® registration according to the second s	ording to IEEE 1680.1-2018 EPEAT®.	
	http://www.epeat.net for more info		
System Configuration	The configuration used for the End		loise Emissions data for the
Energy Consumption	Desktop model is based on a Typic	ally Configured Desktop.	
Energy Consumption (in accordance with US ENERGY STAR® test method)	115VAC, 60Hz	230VAC, 50Hz	100VAC, 60Hz
Normal Operation (Short idle)	4.6735 W	4.7122 W	4.68 W
Normal Operation (Long idle)	4.265 W	4.307 W	4.27 W
Sleep	0.85 W	0.859 W	0.84 W
Off	0.71 W	0.71 W	0.71 W
Heat Dissipation*	disk drive, a high efficiency power sup		rpically configured PC featuring a hard ating system. 100VAC, 60Hz
Normal Operation (Short idle)	15.936 BTU/hr	16.069 BTU/hr	15.959 BTU/hr
Normal Operation (Long idle)	14.544 BTU/hr	14.687 BTU/hr	14.561 BTU/hr
Sleep	2.899 BTU/hr	2.929 BTU/hr	2.864 BTU/hr
Off	2.421 BTU/hr	2.421BTU/hr	2.421BTU/hr
	NOTE: Heat dissipation is calculated b hour.	ased on the measured watts, assumi	ing the service level is attained for one
Declared Noise Emissions (in accordance with ISO 7779 and ISO 9296)	Sound Power (L _{WAd} , bels)		Sound Pressure (L _{pAm} , decibels)
Typically Configured – Idle	3.3		23
Fixed Disk – Random writes	3.3		23
Longevity and Upgrading	This product can be upgraded, posfeatures and/or components contest of DIMM memory slots Interchangeable M.2 PCIe NVME	ained in the product may include:	



	Spare parts a production.	re available throughout the warranty period and or for u	p to "5" years after the end of		
Batteries	This battery(s) in this product comply with EU Directive 2006/66/EC				
	Batteries used in the product do not contain:				
		ter than 1ppm by weight			
	, ,	ater than 20ppm by weight			
	Battery size:	CR2032 (coin cell)			
	Battery type:				
Additional Information	 This product is in compliance with the Restrictions of Hazardous Substances (RoHS) directives 2011/65/EC. 				
	• This HP pro Directive – 20	duct is designed to comply with the Waste Electrical and 102/96/EC.	Electronic Equipment (WEEE)		
		t is in compliance with California Proposition 65 (State o orcement Act of 1986).	f California; Safe Drinking Water		
		ts weighing over 25 grams used in the product are mark			
		t contains a minimum of 35% post-consumer recycled (F	PCR) plastic (by wt.); including		
	10% ITE-derived post-consumer recycled plastic.*				
	• This product is 95.1% recycle-able when properly disposed of at end of life.				
	*Recycled plas	tic content percentage is based on the definition set in the IEEE	1680.1-2018 standard.		
Packaging Materials	External:	PAPER/Corrugated			
(vary by country)	Internal:	PLASTIC/EPE (Expanded Polyethylene)			
		PLASTIC/Polyethylene low density			
Material Usage	This product does not contain any of the following substances in excess of regulatory limits (refer to				
	the HP General Specification for the Environment at				
	http://www.hp.com/hpinfo/globalcitizenship/environment/pdf/gse.pdf):				
	• Asbestos				
	Certain Azo Colorants				
	Certain Brominated Flame Retardants – may not be used as flame retardants in plastics				
	• Cadmium				
	Chlorinated Hydrocarbons Chlorinated Reputifies				
	Chlorinated Paraffins Formaldebude				
	Formaldehyde Halogenated Diphenyl Methanes				
	Halogenated Diphenyl Methanes Lead carbonates and sulfates				
	• Lead carbonates and suitates • Lead and Lead compounds				
	Mercuric Oxide Batteries				
	Nickel – finishes must not be used on the external surface designed to be frequently handled or				
	carried by the user.				
	• Ozone Depleting Substances				
	Polybrominated Biphenyls (PBBs)				
	Polybrominated Biphenyl Ethers (PBBEs)				
	Polybrominated Biphenyl Oxides (PBBOs)				
	Polychlorinated Biphenyl (PCB)				
		ated Terphenyls (PCT)			
		loride (PVC) – except for wires and cables, and certain re	etail packaging has been		
		moved from most applications.			
	Radioactive				
	• Tributyl Tin	(TBT), Triphenyl Tin (TPT), Tributyl Tin Oxide (TBTO)			

Packaging Usage	HP follows these guidelines to decrease the environmental impact of product packaging:
	• Eliminate the use of heavy metals such as lead, chromium, mercury and cadmium in packaging materials.
	• Eliminate the use of ozone-depleting substances (ODS) in packaging materials.
	Design packaging materials for ease of disassembly.
	Maximize the use of post-consumer recycled content materials in packaging materials.
	Use readily recyclable packaging materials such as paper and corrugated materials.
	 Reduce size and weight of packages to improve transportation fuel efficiency. Plastic packaging materials are marked according to ISO 11469 and DIN 6120 standards.
End-of-life Management	HP Inc. offers end-of-life HP product return and recycling programs in many geographic areas. To
and Recycling	recycle your product, please go to: http://www.hp.com/go/reuse-recycle or contact your nearest HP sales office. Products returned to HP will be recycled, recovered or disposed of in a responsible manner.
	The EU WEEE directive (2002/95/EC) requires manufacturers to provide treatment information for each product type for use by treatment facilities. This information (product disassembly instructions) is posted on the Hewlett Packard web site at: http://www.hp.com/go/recyclers. These instructions may be used by recyclers and other WEEE treatment facilities as well as HP OEM customers who integrate and re-sell HP equipment.
HP Inc. Corporate	For more information about HP's commitment to the environment:
Environmental	Clabal Citinagahia Dagast
Information	Global Citizenship Report http://www.hp.com/hpinfo/globalcitizenship/gcreport/index.html
	Eco-label certifications
	http://www8.hp.com/us/en/hp-information/environment/ecolabels.html
	ISO 14001 certificates:
	http://www.hp.com/hpinfo/globalcitizenship/environment/pdf/PC_GBU_Product_Design_ISO_14K_ Certificate.pdf
	and
	http://www.hp.com/hpinfo/globalcitizenship/environment/pdf/cert.pdf

Standard Features and Configurable Components (availability may vary by country)

HP ProDesk 400 G7 Microtower Series

HP ProDesk 400 G7 Micro					
Eco-Label Certifications	This product has received or is in the process of being certified to the following approvals and may be				
& declarations	labeled with one or more of these n	narks:			
	• IT ECO declaration				
	 US ENERGY STAR® certified 				
	EPEAT® Gold registered in the Unit	ted States. See http://www.epea	at.net for registration status in		
	your country*. Search keyword gen				
	accessories at http://www.hp.com/		otore for solar generator		
	• TCO Certified 8.0	go/options.			
	• 100 certified 6.0				
	*D		Ctatura varia a la casa de la Visita		
	*Based on US EPEAT® registration accord		Status varies by country. Visit		
	http://www.epeat.net for more informa	ation.			
System Configuration	The configuration used for the Ener	gy Consumption and Declared N	oise Emissions data for the		
	Desktop model is based on a Typica		orse Ermssions adta for the		
Energy Consumption	Desktop modet is based on a Typica	itty comigured Desktop.			
(in accordance with US	115VAC, 60Hz	230VAC, 50Hz	100VAC, 60Hz		
ENERGY STAR® test	, and the second	•	,		
method)					
Normal Operation	11.81 W	12.1 W	11.77 W		
(Short idle)	11.81 W	12.1 W	11.77 W		
Normal Operation					
(Long idle)	10.66 W	10.79 W	10.48 W		
Sleep	0.69 W	0.68 W	0.60.14		
21661)	U.09 W	UDOW	0.68 W		
Off	0.88 W NOTE: Energy efficiency data listed is for	0.86 W			
	0.88 W NOTE: Energy efficiency data listed is for HP computers marked with the ENERGY	0.86 W or an ENERGY STAR® certified produc ' STAR® Logo are certified with the a	ct if offered within the model family.		
	0.88 W NOTE: Energy efficiency data listed is for HP computers marked with the ENERGY Protection Agency (EPA) ENERGY STAR®	0.86 W or an ENERGY STAR® certified product of STAR® Logo are certified with the a of specifications for computers. If a m	ct if offered within the model family. pplicable U.S. Environmental nodel family does not offer ENERGY		
	0.88 W NOTE: Energy efficiency data listed is for HP computers marked with the ENERGY	0.86 W or an ENERGY STAR® certified product of STAR® Logo are certified with the a specifications for computers. If a managery ergy efficiency data listed is for a ty	ct if offered within the model family. pplicable U.S. Environmental nodel family does not offer ENERGY pically configured PC featuring a har		
Off	0.88 W NOTE: Energy efficiency data listed is for HP computers marked with the ENERGY Protection Agency (EPA) ENERGY STAR® STAR® certified configurations, then en disk drive, a high efficiency power supp	0.86 W or an ENERGY STAR® certified product of STAR® Logo are certified with the a specifications for computers. If a mergy efficiency data listed is for a tyle ly, and a Microsoft Windows® opera	ct if offered within the model family. applicable U.S. Environmental nodel family does not offer ENERGY pically configured PC featuring a har ting system.		
Off Heat Dissipation*	0.88 W NOTE: Energy efficiency data listed is for the computers marked with the ENERGY Protection Agency (EPA) ENERGY STAR® STAR® certified configurations, then en	0.86 W or an ENERGY STAR® certified product of STAR® Logo are certified with the a specifications for computers. If a managery ergy efficiency data listed is for a ty	ct if offered within the model family. pplicable U.S. Environmental nodel family does not offer ENERGY pically configured PC featuring a har		
Off Heat Dissipation* Normal Operation	0.88 W NOTE: Energy efficiency data listed is for HP computers marked with the ENERGY Protection Agency (EPA) ENERGY STAR® STAR® certified configurations, then en disk drive, a high efficiency power supp	0.86 W or an ENERGY STAR® certified product of STAR® Logo are certified with the a specifications for computers. If a mergy efficiency data listed is for a tyle ly, and a Microsoft Windows® opera	ct if offered within the model family. applicable U.S. Environmental nodel family does not offer ENERGY pically configured PC featuring a har ting system.		
Off Heat Dissipation* Normal Operation (Short idle)	0.88 W NOTE: Energy efficiency data listed is for HP computers marked with the ENERGY Protection Agency (EPA) ENERGY STAR® STAR® certified configurations, then en disk drive, a high efficiency power supp	0.86 W or an ENERGY STAR® certified product of STAR® Logo are certified with the a of specifications for computers. If a management of the specificiency data listed is for a type of the specific operation	ct if offered within the model family. Applicable U.S. Environmental Anodel family does not offer ENERGY Pically configured PC featuring a har ting system. 100VAC, 60Hz		
Off Heat Dissipation* Normal Operation (Short idle) Normal Operation	0.88 W NOTE: Energy efficiency data listed is for HP computers marked with the ENERGY Protection Agency (EPA) ENERGY STAR® STAR® certified configurations, then endisk drive, a high efficiency power supp 115VAC, 60Hz 40.27 BTU/hr	0.86 W or an ENERGY STAR® certified product of STAR® Logo are certified with the a property specifications for computers. If a manager of the state	ct if offered within the model family. pplicable U.S. Environmental nodel family does not offer ENERGY pically configured PC featuring a har ting system. 100VAC, 60Hz 40.14 BTU/hr		
Off Heat Dissipation* Normal Operation (Short idle)	0.88 W NOTE: Energy efficiency data listed is for HP computers marked with the ENERGY Protection Agency (EPA) ENERGY STAR® STAR® certified configurations, then en disk drive, a high efficiency power supp	0.86 W or an ENERGY STAR® certified product of STAR® Logo are certified with the a of specifications for computers. If a management of the specificiency data listed is for a type of the specific operation	ct if offered within the model family. Applicable U.S. Environmental Anodel family does not offer ENERGY Pically configured PC featuring a har ting system. 100VAC, 60Hz		
Heat Dissipation* Normal Operation (Short idle) Normal Operation (Long idle)	0.88 W NOTE: Energy efficiency data listed is for HP computers marked with the ENERGY Protection Agency (EPA) ENERGY STAR® STAR® certified configurations, then endisk drive, a high efficiency power supp 115VAC, 60Hz 40.27 BTU/hr	0.86 W or an ENERGY STAR® certified product of STAR® Logo are certified with the a property specifications for computers. If a manager of the state	ct if offered within the model family. pplicable U.S. Environmental nodel family does not offer ENERGY pically configured PC featuring a har ting system. 100VAC, 60Hz 40.14 BTU/hr		
Off Heat Dissipation* Normal Operation (Short idle) Normal Operation (Long idle) Sleep	0.88 W NOTE: Energy efficiency data listed is for HP computers marked with the ENERGY Protection Agency (EPA) ENERGY STAR® STAR® certified configurations, then endisk drive, a high efficiency power supposed 115VAC, 60Hz 40.27 BTU/hr 36.35BTU/hr 2.35 BTU/hr	0.86 W or an ENERGY STAR® certified product of STAR® Logo are certified with the a specifications for computers. If a mergy efficiency data listed is for a tyly, and a Microsoft Windows® operate 230VAC, 50Hz 41.26 BTU/hr 36.8 BTU/hr	ct if offered within the model family. Applicable U.S. Environmental Anodel family does not offer ENERGY Appically configured PC featuring a har ating system. 100VAC, 60Hz 40.14 BTU/hr 35.74 BTU/hr 2.31 BTU/hr		
Heat Dissipation* Normal Operation (Short idle) Normal Operation (Long idle)	0.88 W NOTE: Energy efficiency data listed is for HP computers marked with the ENERGY Protection Agency (EPA) ENERGY STAR® STAR® certified configurations, then endisk drive, a high efficiency power supp 115VAC, 60Hz 40.27 BTU/hr 36.35BTU/hr	0.86 W or an ENERGY STAR® certified product of STAR® Logo are certified with the a property specifications for computers. If a mergy efficiency data listed is for a tylly, and a Microsoft Windows® opera 230VAC, 50Hz 41.26 BTU/hr 36.8 BTU/hr 2.32 BTU/hr 2.95 BTU/hr	ct if offered within the model family. Applicable U.S. Environmental Anodel family does not offer ENERGY Applically configured PC featuring a har ting system. 100VAC, 60Hz 40.14 BTU/hr 35.74 BTU/hr 2.31 BTU/hr 2.93 BTU/hr		
Heat Dissipation* Normal Operation (Short idle) Normal Operation (Long idle) Sleep Off	0.88 W NOTE: Energy efficiency data listed is for HP computers marked with the ENERGY Protection Agency (EPA) ENERGY STAR® STAR® certified configurations, then endisk drive, a high efficiency power supposed 115VAC, 60Hz 40.27 BTU/hr 36.35BTU/hr 2.35 BTU/hr 3.00 BTU/hr NOTE: Heat dissipation is calculated bases	0.86 W or an ENERGY STAR® certified product of STAR® Logo are certified with the a property specifications for computers. If a mergy efficiency data listed is for a tylly, and a Microsoft Windows® opera 230VAC, 50Hz 41.26 BTU/hr 36.8 BTU/hr 2.32 BTU/hr 2.95 BTU/hr	ct if offered within the model family. pplicable U.S. Environmental nodel family does not offer ENERGY pically configured PC featuring a har ting system. 100VAC, 60Hz 40.14 BTU/hr 35.74 BTU/hr 2.31 BTU/hr 2.93 BTU/hr		
Heat Dissipation* Normal Operation (Short idle) Normal Operation (Long idle) Sleep Off	0.88 W NOTE: Energy efficiency data listed is for HP computers marked with the ENERGY Protection Agency (EPA) ENERGY STAR® STAR® certified configurations, then endisk drive, a high efficiency power suppose 115VAC, 60Hz 40.27 BTU/hr 36.35BTU/hr 2.35 BTU/hr 3.00 BTU/hr NOTE: Heat dissipation is calculated bathour.	0.86 W or an ENERGY STAR® certified product of STAR® Logo are certified with the a property specifications for computers. If a mergy efficiency data listed is for a tylly, and a Microsoft Windows® opera 230VAC, 50Hz 41.26 BTU/hr 36.8 BTU/hr 2.32 BTU/hr 2.95 BTU/hr	ct if offered within the model family. pplicable U.S. Environmental nodel family does not offer ENERGY pically configured PC featuring a har ting system. 100VAC, 60Hz 40.14 BTU/hr 35.74 BTU/hr 2.31 BTU/hr 2.93 BTU/hr ng the service level is attained for or		
Heat Dissipation* Normal Operation (Short idle) Normal Operation (Long idle) Sleep Off Declared Noise Emissions	0.88 W NOTE: Energy efficiency data listed is for HP computers marked with the ENERGY Protection Agency (EPA) ENERGY STAR® STAR® certified configurations, then endisk drive, a high efficiency power supposed 115VAC, 60Hz 40.27 BTU/hr 36.35BTU/hr 2.35 BTU/hr 3.00 BTU/hr NOTE: Heat dissipation is calculated basehour.	0.86 W or an ENERGY STAR® certified product of STAR® Logo are certified with the a property specifications for computers. If a mergy efficiency data listed is for a tylly, and a Microsoft Windows® opera 230VAC, 50Hz 41.26 BTU/hr 36.8 BTU/hr 2.32 BTU/hr 2.95 BTU/hr	ct if offered within the model family. pplicable U.S. Environmental model family does not offer ENERGY pically configured PC featuring a harting system. 100VAC, 60Hz 40.14 BTU/hr 35.74 BTU/hr 2.31 BTU/hr 2.93 BTU/hr ng the service level is attained for or		
Heat Dissipation* Normal Operation (Short idle) Normal Operation (Long idle) Sleep Off Declared Noise Emissions (in accordance with	0.88 W NOTE: Energy efficiency data listed is for HP computers marked with the ENERGY Protection Agency (EPA) ENERGY STAR® STAR® certified configurations, then endisk drive, a high efficiency power suppose 115VAC, 60Hz 40.27 BTU/hr 36.35BTU/hr 2.35 BTU/hr 3.00 BTU/hr NOTE: Heat dissipation is calculated bathour.	0.86 W or an ENERGY STAR® certified product of STAR® Logo are certified with the a property specifications for computers. If a mergy efficiency data listed is for a tylly, and a Microsoft Windows® opera 230VAC, 50Hz 41.26 BTU/hr 36.8 BTU/hr 2.32 BTU/hr 2.95 BTU/hr	ct if offered within the model family. pplicable U.S. Environmental nodel family does not offer ENERGY pically configured PC featuring a har ting system. 100VAC, 60Hz 40.14 BTU/hr 35.74 BTU/hr 2.31 BTU/hr 2.93 BTU/hr ng the service level is attained for or		
Heat Dissipation* Normal Operation (Short idle) Normal Operation (Long idle) Sleep Off Declared Noise Emissions (in accordance with	0.88 W NOTE: Energy efficiency data listed is for HP computers marked with the ENERGY Protection Agency (EPA) ENERGY STAR® STAR® certified configurations, then endisk drive, a high efficiency power supposed 115VAC, 60Hz 40.27 BTU/hr 36.35BTU/hr 2.35 BTU/hr 3.00 BTU/hr NOTE: Heat dissipation is calculated basehour.	0.86 W or an ENERGY STAR® certified product of STAR® Logo are certified with the a property specifications for computers. If a mergy efficiency data listed is for a tylly, and a Microsoft Windows® opera 230VAC, 50Hz 41.26 BTU/hr 36.8 BTU/hr 2.32 BTU/hr 2.95 BTU/hr	ct if offered within the model family. pplicable U.S. Environmental nodel family does not offer ENERGY pically configured PC featuring a har ting system. 100VAC, 60Hz 40.14 BTU/hr 35.74 BTU/hr 2.31 BTU/hr 2.93 BTU/hr ng the service level is attained for or Sound Pressure		
Heat Dissipation* Normal Operation (Short idle) Normal Operation (Long idle) Sleep Off Declared Noise Emissions (in accordance with	0.88 W NOTE: Energy efficiency data listed is for HP computers marked with the ENERGY Protection Agency (EPA) ENERGY STAR® STAR® certified configurations, then endisk drive, a high efficiency power supposed and the state of t	0.86 W or an ENERGY STAR® certified product of STAR® Logo are certified with the a property specifications for computers. If a mergy efficiency data listed is for a tylly, and a Microsoft Windows® opera 230VAC, 50Hz 41.26 BTU/hr 36.8 BTU/hr 2.32 BTU/hr 2.95 BTU/hr	ct if offered within the model family. pplicable U.S. Environmental model family does not offer ENERGY pically configured PC featuring a harting system. 100VAC, 60Hz 40.14 BTU/hr 35.74 BTU/hr 2.31 BTU/hr 2.93 BTU/hr ng the service level is attained for or Sound Pressure (LpAm, decibels)		
Heat Dissipation* Normal Operation (Short idle) Normal Operation (Long idle) Sleep Off Declared Noise Emissions (in accordance with ISO 7779 and ISO 9296) Typically Configured —	0.88 W NOTE: Energy efficiency data listed is for HP computers marked with the ENERGY Protection Agency (EPA) ENERGY STAR® STAR® certified configurations, then endisk drive, a high efficiency power supposed 115VAC, 60Hz 40.27 BTU/hr 36.35BTU/hr 2.35 BTU/hr 3.00 BTU/hr NOTE: Heat dissipation is calculated basehour.	0.86 W or an ENERGY STAR® certified product of STAR® Logo are certified with the a property specifications for computers. If a mergy efficiency data listed is for a tylly, and a Microsoft Windows® opera 230VAC, 50Hz 41.26 BTU/hr 36.8 BTU/hr 2.32 BTU/hr 2.95 BTU/hr	ct if offered within the model family. pplicable U.S. Environmental model family does not offer ENERGY pically configured PC featuring a harting system. 100VAC, 60Hz 40.14 BTU/hr 35.74 BTU/hr 2.31 BTU/hr 2.93 BTU/hr ng the service level is attained for or		
Heat Dissipation* Normal Operation (Short idle) Normal Operation (Long idle) Sleep Off Declared Noise Emissions (in accordance with ISO 7779 and ISO 9296) Typically Configured — dle	0.88 W NOTE: Energy efficiency data listed is for HP computers marked with the ENERGY Protection Agency (EPA) ENERGY STAR® STAR® certified configurations, then endisk drive, a high efficiency power supposed 115VAC, 60Hz 40.27 BTU/hr 36.35BTU/hr 2.35 BTU/hr 3.00 BTU/hr NOTE: Heat dissipation is calculated base hour. Sound Power (Lwad, bels) 3.24	0.86 W or an ENERGY STAR® certified product of STAR® Logo are certified with the a property specifications for computers. If a mergy efficiency data listed is for a tylly, and a Microsoft Windows® opera 230VAC, 50Hz 41.26 BTU/hr 36.8 BTU/hr 2.32 BTU/hr 2.95 BTU/hr	ct if offered within the model family. pplicable U.S. Environmental model family does not offer ENERGY pically configured PC featuring a harting system. 100VAC, 60Hz 40.14 BTU/hr 35.74 BTU/hr 2.31 BTU/hr 2.93 BTU/hr ng the service level is attained for or Sound Pressure (LpAm, decibels)		
Heat Dissipation* Normal Operation (Short idle) Normal Operation (Long idle) Sleep Off Declared Noise Emissions (in accordance with ISO 7779 and ISO 9296) Typically Configured – Idle Fixed Disk – Random	0.88 W NOTE: Energy efficiency data listed is for HP computers marked with the ENERGY Protection Agency (EPA) ENERGY STAR® STAR® certified configurations, then endisk drive, a high efficiency power supposed and the state of t	0.86 W or an ENERGY STAR® certified product of STAR® Logo are certified with the a property specifications for computers. If a mergy efficiency data listed is for a tylly, and a Microsoft Windows® opera 230VAC, 50Hz 41.26 BTU/hr 36.8 BTU/hr 2.32 BTU/hr 2.95 BTU/hr	ct if offered within the model family. pplicable U.S. Environmental model family does not offer ENERGY pically configured PC featuring a harting system. 100VAC, 60Hz 40.14 BTU/hr 35.74 BTU/hr 2.31 BTU/hr 2.93 BTU/hr ng the service level is attained for or Sound Pressure (LpAm, decibels)		
Heat Dissipation* Normal Operation (Short idle) Normal Operation (Long idle) Sleep Off Declared Noise Emissions (in accordance with ISO 7779 and ISO 9296) Typically Configured — Idle Fixed Disk — Random writes	0.88 W NOTE: Energy efficiency data listed is for HP computers marked with the ENERGY Protection Agency (EPA) ENERGY STAR® STAR® certified configurations, then endisk drive, a high efficiency power supposed and the state of t	0.86 W or an ENERGY STAR® certified product STAR® Logo are certified with the all specifications for computers. If a mergy efficiency data listed is for a tylly, and a Microsoft Windows® operation of the series o	ct if offered within the model family. ppplicable U.S. Environmental model family does not offer ENERGY pically configured PC featuring a harting system. 100VAC, 60Hz 40.14 BTU/hr 35.74 BTU/hr 2.31 BTU/hr 2.93 BTU/hr ng the service level is attained for or Sound Pressure (LpAm, decibels) 22.5		
Off Heat Dissipation* Normal Operation (Short idle) Normal Operation (Long idle) Sleep	0.88 W NOTE: Energy efficiency data listed is for HP computers marked with the ENERGY Protection Agency (EPA) ENERGY STAR® STAR® certified configurations, then endisk drive, a high efficiency power supposed and the state of t	0.86 W or an ENERGY STAR® certified product of STAR® Logo are certified with the all of specifications for computers. If a mergy efficiency data listed is for a tyle, and a Microsoft Windows® operation 230VAC, 50Hz 41.26 BTU/hr 36.8 BTU/hr 2.32 BTU/hr 2.95 BTU/hr sed on the measured watts, assuming sibly extending its useful life by sibly extending its usef	ct if offered within the model family. ppplicable U.S. Environmental model family does not offer ENERGY pically configured PC featuring a harting system. 100VAC, 60Hz 40.14 BTU/hr 35.74 BTU/hr 2.31 BTU/hr 2.93 BTU/hr ng the service level is attained for or Sound Pressure (LpAm, decibels) 22.5		
Heat Dissipation* Normal Operation (Short idle) Normal Operation (Long idle) Sleep Off Declared Noise Emissions (in accordance with ISO 7779 and ISO 9296) Typically Configured — Idle Fixed Disk — Random writes	0.88 W NOTE: Energy efficiency data listed is for HP computers marked with the ENERGY Protection Agency (EPA) ENERGY STAR® STAR® certified configurations, then endisk drive, a high efficiency power supposed and the state of t	0.86 W or an ENERGY STAR® certified product of STAR® Logo are certified with the all of specifications for computers. If a mergy efficiency data listed is for a tyle, and a Microsoft Windows® operation 230VAC, 50Hz 41.26 BTU/hr 36.8 BTU/hr 2.32 BTU/hr 2.95 BTU/hr sed on the measured watts, assuming sibly extending its useful life by sibly extending its usef	ct if offered within the model family ipplicable U.S. Environmental model family does not offer ENERGY pically configured PC featuring a harting system. 100VAC, 60Hz 40.14 BTU/hr 35.74 BTU/hr 2.31 BTU/hr 2.93 BTU/hr ng the service level is attained for or Sound Pressure (LpAm, decibels) 22.5		
Heat Dissipation* Normal Operation (Short idle) Normal Operation (Long idle) Sleep Off Declared Noise Emissions (in accordance with ISO 7779 and ISO 9296) Typically Configured — Idle Fixed Disk — Random writes	0.88 W NOTE: Energy efficiency data listed is for HP computers marked with the ENERGY Protection Agency (EPA) ENERGY STAR® STAR® certified configurations, then endisk drive, a high efficiency power supposed and the state of t	0.86 W or an ENERGY STAR® certified product of STAR® Logo are certified with the all of specifications for computers. If a mergy efficiency data listed is for a tyle, and a Microsoft Windows® operation 230VAC, 50Hz 41.26 BTU/hr 36.8 BTU/hr 2.32 BTU/hr 2.95 BTU/hr sed on the measured watts, assuming sibly extending its useful life by sibly extending its usef	ct if offered within the model family ipplicable U.S. Environmental model family does not offer ENERGY pically configured PC featuring a harting system. 100VAC, 60Hz 40.14 BTU/hr 35.74 BTU/hr 2.31 BTU/hr 2.93 BTU/hr ng the service level is attained for or Sound Pressure (LpAm, decibels) 22.5		
Heat Dissipation* Normal Operation (Short idle) Normal Operation (Long idle) Sleep Off Declared Noise Emissions (in accordance with ISO 7779 and ISO 9296) Typically Configured — Idle Fixed Disk — Random writes	0.88 W NOTE: Energy efficiency data listed is for HP computers marked with the ENERGY Protection Agency (EPA) ENERGY STAR® STAR® certified configurations, then endisk drive, a high efficiency power supposed and the state of t	O.86 W or an ENERGY STAR® certified product of STAR® Logo are certified with the all of specifications for computers. If a mergy efficiency data listed is for a tyle, and a Microsoft Windows® operation 230VAC, 50Hz 41.26 BTU/hr 2.32 BTU/hr 2.95 BTU/hr 2.95 BTU/hr sed on the measured watts, assuming sibly extending its useful life by sined in the product may include:	ct if offered within the model family ipplicable U.S. Environmental model family does not offer ENERGY pically configured PC featuring a harting system. 100VAC, 60Hz 40.14 BTU/hr 35.74 BTU/hr 2.31 BTU/hr 2.93 BTU/hr ng the service level is attained for or Sound Pressure (LpAm, decibels) 22.5		

	Spare parts a production.	are available throughout the warranty period and	or for up to "5" years after the end of	
Batteries	This battery(s) in this product comply with EU Directive 2006/66/EC			
	Batteries use	ed in the product do not contain:		
		ater than 1ppm by weight		
		eater than 20ppm by weight		
	Battery size: Battery type	CR2032 (coin cell)		
Additional Information		t is in compliance with the Restrictions of Hazarc	ous Substances (RoHS) directive -	
		duct is designed to comply with the Waste Electr	ical and Electronic Equipment (WEEE)	
	This produce	et is in compliance with California Proposition 65 forcement Act of 1986).	State of California; Safe Drinking Water	
		t is in compliance with the IEEE 1680.1 (EPEAT) s	tandard at the <gold> level, see</gold>	
		ts weighing over 25 grams used in the product a	e marked per ISO11469 and ISO1043.	
		t contains 44.4% post-consumer recycled plastic		
		t is 95.0% recycle-able when properly disposed (
Packaging Materials	External:	PAPER/Corrugated	1110 g	
(vary by country)	Externat.	PAPER/Molded Pulp	620 g	
(vary by country)	Internal:	PLASTIC/Polyethylene low density - LDPE	32 q	
	http://www.l Asbestos Certain Azo Certain Bro Cadmium Chlorinated Formaldeh Halogenate Lead carbo Lead and Lo Mercuric Ox Nickel – finicarried by th Ozone Depl Polybromir Polybromir Polybromir Polychlorin Polychlorin Polyvinyl Co	minated Flame Retardants – may not be used as I Hydrocarbons I Paraffins yde ed Diphenyl Methanes nates and sulfates ead compounds kide Batteries ishes must not be used on the external surface de	flame retardants in plastics esigned to be frequently handled or	
	Radioactive		TO)	
	- moutyt fil	(16), implients fill (17), indutyl fill Oxide (18	10)	

Packaging Usage	HP follows these guidelines to decrease the environmental impact of product packaging:
	• Eliminate the use of heavy metals such as lead, chromium, mercury and cadmium in packaging materials.
	Eliminate the use of ozone-depleting substances (ODS) in packaging materials.
	Design packaging materials for ease of disassembly.
	Maximize the use of post-consumer recycled content materials in packaging materials.
	Use readily recyclable packaging materials such as paper and corrugated materials.
	 Reduce size and weight of packages to improve transportation fuel efficiency. Plastic packaging materials are marked according to ISO 11469 and DIN 6120 standards.
End-of-life Management and Recycling	HP Inc. offers end-of-life HP product return and recycling programs in many geographic areas. To recycle your product, please go to: http://www.hp.com/go/reuse-recycle or contact your nearest HP sales office. Products returned to HP will be recycled, recovered or disposed of in a responsible manner.
	The EU WEEE directive (2002/95/EC) requires manufacturers to provide treatment information for each product type for use by treatment facilities. This information (product disassembly instructions) is posted on the Hewlett Packard web site at: http://www.hp.com/go/recyclers. These instructions may be used by recyclers and other WEEE treatment facilities as well as HP OEM customers who integrate and re-sell HP equipment.
HP Inc. Corporate	For more information about HP's commitment to the environment:
Environmental	Clabal Citiannahia Danast
Information	Global Citizenship Report http://www.hp.com/hpinfo/globalcitizenship/gcreport/index.html Eco-label certifications
	http://www8.hp.com/us/en/hp-information/environment/ecolabels.html
	ISO 14001 certificates: http://www.hp.com/hpinfo/globalcitizenship/environment/pdf/PC_GBU_Product_Design_ISO_14K_ Certificate.pdf
	and http://www.hp.com/hpinfo/globalcitizenship/environment/pdf/cert.pdf

HP ProDesk 480 G7 PCI N	1icrotower PC			
Eco-Label Certifications & declarations	This product has received or is in the labeled with one or more of these mediateled with one or more of these mediateled with one or more of these mediateled needed. • IT ECO declaration • US ENERGY STAR® certified • EPEAT® Gold registered in the Unityour country*. Search keyword generates at http://www.hp.com/searcessories at	ed States. See http://www.epecerator on HP's 3rd party options. ding to IEEE 1680.1-2018 EPEAT®.	at.net for registration status in store for solar generator	
System Configuration	The configuration used for the Ener Desktop model is based on a Typica		Noise Emissions data for the	
Energy Consumption (in accordance with US ENERGY STAR® test method)	115VAC, 60Hz	230VAC, 50Hz	100VAC, 60Hz	
Normal Operation (Short idle)	14.43 W	14.52 W	14.28 W	
Normal Operation (Long idle)	12.22 W	12.36 W	12.17 W	
Sleep	0.99 W	0.98 W	0.98 W	
Off	0.88 W	0.8 W	0.88 W	
Heat Dissipation*	STAR® certified configurations, then end disk drive, a high efficiency power suppl			
Normal Operation (Short idle)	49.21 BTU/hr	49.50 BTU/hr	48.70BTU/hr	
Normal Operation (Long idle)	41.66BTU/hr	42.16 BTU/hr	41.48BTU/hr	
Sleep	3.37 BTU/hr	3.35 BTU/hr	3.33 BTU/hr	
Off	3.0 BTU/hr	2.74 BTU/hr	3.0 BTU/hr	
	NOTE: Heat dissipation is calculated based on the measured watts, assuming the service level is attained hour.		ing the service level is attained for one	
Declared Noise Emissions (in accordance with ISO 7779 and ISO 9296)	Sound Power (LwAd, bels)		Sound Pressure (L _{pAm} , decibels)	
Typically Configured – Idle	3.24		22.5	
Fixed Disk – Random writes	3.32		23.4	
Longevity and Upgrading	This product can be upgraded, poss features and/or components contai • 2 DIMM memory slots • Interchangeable M.2 PCIe NVME SS Spare parts are available throughout production.	ned in the product may include:		

Batteries	This battery(s) in this product comply with EU Directive 2006/	66/EC	
	Batteries used in the product do not contain:			
		ter than 1ppm by weight		
	Cadmium gre	ater than 20ppm by weight		
	Battery size:	CR2032 (coin cell)		
	Battery type: Lithium			
Additional Information	2011/65/EC.	t is in compliance with the Restrictions of Hazard		
	Directive – 20			
	and Toxic Enf	t is in compliance with California Proposition 65 (orcement Act of 1986).	_	
	 This production www.epeat.n 	t is in compliance with the IEEE 1680.1 (EPEAT) s et	tandard at the <gold> level, see</gold>	
		ts weighing over 25 grams used in the product a t contains 44.4% post-consumer recycled plastic		
		t is 95.0% recycle-able when properly disposed of		
Packaging Materials	External:	PAPER/Corrugated	1110 g	
(vary by country)		PAPER/Molded Pulp	620 g	
	Internal:	PLASTIC/Polyethylene low density - LDPE	32 g	
	PAPER/Molded Pulp 620 g			

Packaging Usage	HP follows these guidelines to decrease the environmental impact of product packaging:
	• Eliminate the use of heavy metals such as lead, chromium, mercury and cadmium in packaging materials.
	• Eliminate the use of ozone-depleting substances (ODS) in packaging materials.
	Design packaging materials for ease of disassembly.
	Maximize the use of post-consumer recycled content materials in packaging materials.
	Use readily recyclable packaging materials such as paper and corrugated materials.
	 Reduce size and weight of packages to improve transportation fuel efficiency. Plastic packaging materials are marked according to ISO 11469 and DIN 6120 standards.
End-of-life Management and Recycling	HP Inc. offers end-of-life HP product return and recycling programs in many geographic areas. To recycle your product, please go to: http://www.hp.com/go/reuse-recycle or contact your nearest HP sales office. Products returned to HP will be recycled, recovered or disposed of in a responsible manner.
	The EU WEEE directive (2002/95/EC) requires manufacturers to provide treatment information for each product type for use by treatment facilities. This information (product disassembly instructions) is posted on the Hewlett Packard web site at: http://www.hp.com/go/recyclers. These instructions may be used by recyclers and other WEEE treatment facilities as well as HP OEM customers who integrate and re-sell HP equipment.
HP Inc. Corporate	For more information about HP's commitment to the environment:
Environmental	Challette Cut and the Bosses
Information	Global Citizenship Report http://www.hp.com/hpinfo/globalcitizenship/gcreport/index.html Eco-label certifications
	http://www8.hp.com/us/en/hp-information/environment/ecolabels.html
	ISO 14001 certificates: http://www.hp.com/hpinfo/globalcitizenship/environment/pdf/PC_GBU_Product_Design_ISO_14K_ Certificate.pdf
	and http://www.hp.com/hpinfo/globalcitizenship/environment/pdf/cert.pdf

Standard Features and Configurable Components (availability may vary by country)

HP ProOne 400 G6 24 All-in-One PC

Eco-Label Certifications	This are dust been received on in in t			
& declarations	This product has received or is in the process of being certified to the following approvals and may be labeled with one or more of these marks: • IT ECO declaration • US ENERGY STAR® certified • EPEAT® 2019 registered where applicable. EPEAT® registration varies by country. See http://www.epeat.net for registration status in your country*. Search keyword generator on HP's 3rd party option store for solar generator accessories at http://www.hp.com/go/options. • TCO Certified *Based on US EPEAT® registration according to IEEE 1680.1-2018 EPEAT®. Status varies by country. Visit http://www.epeat.net for more information.			
System Configuration	The configuration used for the End Desktop model is based on a "Typi			Emissions data for the
Energy Consumption (in accordance with US ENERGY STAR® test method)	115VAC, 60Hz	230VAC, 5	OHz	100VAC, 60Hz
Normal Operation (Short idle)	17.85 W	19.04 W	ı	17.25 W
Normal Operation (Long idle)	5.63 W	6.47 W		4.51 W
Sleep	0.92 W	1.00 W		0.85 W
Off	0.73 W	0.74 W		0.64 W
	STAR® certified configurations, then e disk drive, a high efficiency power sup			ly configured PC featuring a hard
Heat Dissipation*	115VAC, 60Hz	ply, and a Microsoft Wir 230VAC, 5		
Normal Operation (Short idle)			OHz	system.
Normal Operation	115VAC, 60Hz	230VAC, 5 64.9264 BT 22.0627 BT	U/hr U/hr	100VAC, 60Hz 58.8225 BTU/hr 15.3791BTU/hr
Normal Operation (Short idle) Normal Operation (Long idle) Sleep	115VAC, 60Hz 60.8685 BTU/hr 19.1983 BTU/hr 3.1372 BTU/hr	230VAC, 5 64.9264 BT 22.0627 BT 3.41 BTU/	U/hr U/hr /hr	100VAC, 60Hz 58.8225 BTU/hr 15.3791BTU/hr 2.8985 BTU/hr
Normal Operation (Short idle) Normal Operation (Long idle)	115VAC, 60Hz 60.8685 BTU/hr 19.1983 BTU/hr	230VAC, 5 64.9264 BT 22.0627 BT	U/hr U/hr /hr	100VAC, 60Hz 58.8225 BTU/hr 15.3791BTU/hr
Normal Operation (Short idle) Normal Operation (Long idle) Sleep Off	115VAC, 60Hz 60.8685 BTU/hr 19.1983 BTU/hr 3.1372 BTU/hr	230VAC, 5 64.9264 BT 22.0627 BT 3.41 BTU/ 2.5234 BTU	U/hr U/hr /hr J/hr	100VAC, 60Hz 58.8225 BTU/hr 15.3791BTU/hr 2.8985 BTU/hr 2.1824 BTU/hr
Normal Operation (Short idle) Normal Operation (Long idle) Sleep	115VAC, 60Hz 60.8685 BTU/hr 19.1983 BTU/hr 3.1372 BTU/hr 2.4893 BTU/hr	230VAC, 5 64.9264 BT 22.0627 BT 3.41 BTU/ 2.5234 BTU	U/hr U/hr J/hr vatts, assuming th	100VAC, 60Hz 58.8225 BTU/hr 15.3791BTU/hr 2.8985 BTU/hr 2.1824 BTU/hr
Normal Operation (Short idle) Normal Operation (Long idle) Sleep Off Declared Noise Emissions (in accordance with ISO 7779 and ISO 9296) Typically Configured – Idle	115VAC, 60Hz 60.8685 BTU/hr 19.1983 BTU/hr 3.1372 BTU/hr 2.4893 BTU/hr NOTE: Heat dissipation is calculated bhour.	230VAC, 5 64.9264 BT 22.0627 BT 3.41 BTU/ 2.5234 BTU	U/hr U/hr J/hr vatts, assuming th	100VAC, 60Hz 58.8225 BTU/hr 15.3791BTU/hr 2.8985 BTU/hr 2.1824 BTU/hr es service level is attained for one
Normal Operation (Short idle) Normal Operation (Long idle) Sleep Off Declared Noise Emissions (in accordance with ISO 7779 and ISO 9296) Typically Configured —	115VAC, 60Hz 60.8685 BTU/hr 19.1983 BTU/hr 3.1372 BTU/hr 2.4893 BTU/hr NOTE: Heat dissipation is calculated b hour. Sound Power (LwAd, bels)	230VAC, 50 64.9264 BT 22.0627 BT 3.41 BTU/ 2.5234 BTU ased on the measured v	U/hr U/hr /hr J/hr vatts, assuming th	100VAC, 60Hz 58.8225 BTU/hr 15.3791BTU/hr 2.8985 BTU/hr 2.1824 BTU/hr e service level is attained for one bund Pressure LPAM, decibels) 17.6 21.2

Batteries	This battery(s) in this product comply with EU Directive 2006/66/EC	
	Batteries use	d in the product do not contain:	
	Mercury greater than 1ppm by weight		
	Cadmium gre	ater than 20ppm by weight	
	Battery size: CR2032 (coin cell)		
A LPP - LPP	Battery type: Lithium		
Additional Information	2011/65/EC.	t is in compliance with the Restrictions of Hazardous Sub	
	• This HP product is designed to comply with the Waste Electrical and Electronic Equipo Directive — 2002/96/EC.		
	•	t is in compliance with California Proposition 65 (State of forcement Act of 1986).	California; Safe Drinking Water
		ts weighing over 25 grams used in the product are marke t contains a minimum of 50% post-consumer recycled (Po	
		ved post-consumer recycled plastic.*	er, plastic (by wt.), including
		t is 95.1% recycle-able when properly disposed of at end	of life.
	*Recycled plas	tic content percentage is based on the definition set in the IEEE	1680.1-2018 standard.
Packaging Materials	External:	PAPER/Corrugated	1605 g
(vary by country)	Internal:	PLASTIC/Polyethylene Expanded - EPE	683 g
(ruly by couling)		PLASTIC/Polyethylene low density - LDPE	42 q
	the HP General Specification for the Environment at http://www.hp.com/hpinfo/globalcitizenship/environment/pdf/gse.pdf): Asbestos Certain Azo Colorants Certain Brominated Flame Retardants – may not be used as flame retardants in plastics Cadmium Chlorinated Hydrocarbons Chlorinated Paraffins Formaldehyde Halogenated Diphenyl Methanes Lead carbonates and sulfates Lead and Lead compounds Mercuric Oxide Batteries Nickel – finishes must not be used on the external surface designed to be frequently handled or carried by the user. Ozone Depleting Substances Polybrominated Biphenyls (PBBs) Polybrominated Biphenyl Ethers (PBBEs) Polybrominated Biphenyl Ethers (PBBEs) Polybrominated Biphenyl (PCB) Polychlorinated Terphenyls (PCT) Polyvinyl Chloride (PVC) – except for wires and cables, and certain retail packaging has been voluntarily removed from most applications.		
	Radioactive	Substances	
	• Hibutyt Hh	(TBT), Triphenyl Tin (TPT), Tributyl Tin Oxide (TBTO)	

Standard Features and Configurable Components (availability may vary by country)

Packaging Usage

HP follows these guidelines to decrease the environmental impact of product packaging:

- Eliminate the use of heavy metals such as lead, chromium, mercury and cadmium in packaging materials.
- Eliminate the use of ozone-depleting substances (ODS) in packaging materials.
- Design packaging materials for ease of disassembly.
- Maximize the use of post-consumer recycled content materials in packaging materials.
- Use readily recyclable packaging materials such as paper and corrugated materials.
- Reduce size and weight of packages to improve transportation fuel efficiency.
- Plastic packaging materials are marked according to ISO 11469 and DIN 6120 standards.

End-of-life Management and Recycling

HP Inc. offers end-of-life HP product return and recycling programs in many geographic areas. To recycle your product, please go to: http://www.hp.com/go/reuse-recycle or contact your nearest HP sales office. Products returned to HP will be recycled, recovered or disposed of in a responsible manner.

The EU WEEE directive (2002/95/EC) requires manufacturers to provide treatment information for each product type for use by treatment facilities. This information (product disassembly instructions) is posted on the Hewlett Packard web site at: http://www.hp.com/go/recyclers. These instructions may be used by recyclers and other WEEE treatment facilities as well as HP OEM customers who integrate and re-sell HP equipment.

Global Citizenship Report

http://www.hp.com/hpinfo/globalcitizenship/gcreport/index.html

Eco-label certifications

http://www8.hp.com/us/en/hp-information/environment/ecolabels.html

ISO 14001 certificates:

http://www.hp.com/hpinfo/globalcitizenship/environment/pdf/PC_GBU_Product_Design_ISO_14K_Certificate.pdf

and

http://www.hp.com/hpinfo/globalcitizenship/environment/pdf/cert.pdf



Standard Features and Configurable Components (availability may vary by country)

HP ProOne 400 G6 20 All-in-One PC

HP ProOne 400 G6 20 All				
Eco-Label Certifications & declarations	This product has received or is in the process of being certified to the following approvals and may be labeled with one or more of these marks: • IT ECO declaration • US ENERGY STAR® certified • EPEAT® 2019 registered where applicable. EPEAT® registration varies by country. See http://www.epeat.net for registration status in your country*. Search keyword generator on HP's 3rd party option store for solar generator accessories at http://www.hp.com/go/options. • TCO Certified *Based on US EPEAT® registration according to IEEE 1680.1-2018 EPEAT®. Status varies by country. Visit http://www.epeat.net for more information.			
System Configuration	The configuration used for the Energ Desktop model is based on a "Typica		Declared Noise Emissions data for the ctop".	
Energy Consumption (in accordance with US ENERGY STAR® test method)	115VAC, 60Hz	230VAC, 50	DHz 100VAC, 60Hz	
Normal Operation (Short idle)	14.62 W	15.84 W	14.12 W	
Normal Operation (Long idle)	5.41 W	6.23 W		
Sleep	0.91 W	0.98 W	0.83 W	
Off	0.71 W	0.73 W	0.65 W	
Heat Dissipation*		rgy efficiency data lis		
Normal Operation (Short idle)	49.8542 BTU/hr	51.0144 BT	U/hr 48.1492 BTU/hr	
Normal Operation (Long idle)	18.4481 BTU/hr	21.2443 BT	U/hr 14.4925 BTU/hr	
Sleep	3.0690 BTU/hr	3.3418 BTL	J/hr 2.8303 BTU/hr	
Off	2.4211 BTU/hr	2.4893 BTL	J/hr 2.2165 BTU/hr	
	NOTE: Heat dissipation is calculated based on the measured watts, assuming the service level is attachour.		vatts, assuming the service level is attained for on	
Declared Noise Emissions (in accordance with ISO 7779 and ISO 9296)	Sound Power (L _{WAd} , bels)		Sound Pressure (L _{pAm} , decibels)	
Typically Configured –	2.8		16.5	
Idle				
Fixed Disk – Random writes Longevity and Upgrading	3		19.5 eful life by several years. Upgradeable	

Batteries	This battery(s) in this product comply with EU Directive 2006/6	6/EC	
	Batteries used in the product do not contain:			
		ater than 1ppm by weight		
	Cadmium gre	eater than 20ppm by weight		
		CR2032 (coin cell)		
	Battery type: Lithium			
Additional Information	2011/65/EC.			
	Directive – 2			
	and Toxic En	ct is in compliance with California Proposition 65 (S forcement Act of 1986).	_	
		rts weighing over 25 grams used in the product are ct contains a minimum of 50% post-consumer recy		
		ived post-consumer recycled plastic.*		
		ct is 95.1% recycle-able when properly disposed of	f at end of life.	
	40 111			
Dockooine Motoviole		stic content percentage is based on the definition set in t	1	
Packaging Materials	External:	PAPER/Corrugated PLASTIC/Polyethylene Expanded - EPE	1446 g	
(vary by country)	Internal:	PLASTIC/Polyethylene low density - LDPE	447 g 36 q	
Material Usage	This product	does not contain any of the following substances		
· ····································	the HP General Specification for the Environment at			
	http://www.hp.com/hpinfo/globalcitizenship/environment/pdf/gse.pdf):			
	• Asbestos			
	Certain Azo Colorants			
	Certain Brominated Flame Retardants – may not be used as flame retardants in plastics			
	• Cadmium			
	Chlorinated Hydrocarbons			
	Chlorinated Paraffins			
	• Formaldehyde			
	Halogenated Diphenyl Methanes			
	Lead carbonates and sulfates			
	Lead and Lead compounds Mercuric Oxide Batteries			
	Nickel – finishes must not be used on the external surface designed to be frequently handled or carried by the user.			
	carried by the user.			
	Ozone Depleting Substances Polybrominated Biphenyls (PBBs)			
	Polybrominated Biphenyls (PBBS) Polybrominated Biphenyl Ethers (PBBEs)			
	Polybrominated Biphenyl Oxides (PBBOs)			
		ated Biphenyl (PCB)		
		ated Terphenyls (PCT)		
		hloride (PVC) – except for wires and cables, and cei	rtain retail packaging has been	
		emoved from most applications.	, 3,3,	
	Radioactive			
	• Tributyl Tin (TBT), Triphenyl Tin (TPT), Tributyl Tin Oxide (TBTO)			

Standard Features and Configurable Components (availability may vary by country)

Packaging Usage	HP follows these guidelines to decrease the environmental impact of product packaging:
	Eliminate the use of heavy metals such as lead, chromium, mercury and cadmium in packaging materials.
	Eliminate the use of ozone-depleting substances (ODS) in packaging materials.
	Design packaging materials for ease of disassembly.
	Maximize the use of post-consumer recycled content materials in packaging materials.
	Use readily recyclable packaging materials such as paper and corrugated materials.
	 Reduce size and weight of packages to improve transportation fuel efficiency. Plastic packaging materials are marked according to ISO 11469 and DIN 6120 standards.
End-of-life Management and Recycling	HP Inc. offers end-of-life HP product return and recycling programs in many geographic areas. To recycle your product, please go to: http://www.hp.com/go/reuse-recycle or contact your nearest HP sales office. Products returned to HP will be recycled, recovered or disposed of in a responsible manner.
	The EU WEEE directive (2002/95/EC) requires manufacturers to provide treatment information for each product type for use by treatment facilities. This information (product disassembly instructions) is posted on the Hewlett Packard web site at: http://www.hp.com/go/recyclers. These instructions may be used by recyclers and other WEEE treatment facilities as well as HP OEM customers who integrate and re-sell HP equipment.
HP Inc. Corporate	For more information about HP's commitment to the environment:
Environmental	
Information	Global Citizenship Report http://www.hp.com/hpinfo/globalcitizenship/gcreport/index.html
	Eco-label certifications
	http://www8.hp.com/us/en/hp-information/environment/ecolabels.html
	ISO 14001 certificates:
	http://www.hp.com/hpinfo/globalcitizenship/environment/pdf/PC_GBU_Product_Design_ISO_14K_ Certificate.pdf
	and http://www.hp.com/hpinfo/globalcitizenship/environment/pdf/cert.pdf

SERVICE AND SUPPORT

On-site Warranty¹: Three-year (3-3-3) or one-year (1-1-1) limited warranty delivers three years or one year of on-site, next business day² service for parts and labor and includes free support 24 x 7³. Three-year onsite and labor are not available in all countries. Service offers terms up to 5 years by choosing an optional HP Care Pack. To choose the right level of service for your HP product, visit HP Care Pack Central: http://www.hp.com/go/cpc.⁴

- 1. Terms and conditions may vary by country. Certain restrictions and exclusions apply. Other warranty variations may be offered in your region.
- 2. On-site service may be provided pursuant to a service contract between HP and an authorized HP third-party provider, and is not available in certain countries. Global service response times are based on commercially reasonable best effort and may vary by country.
- 3. Technical telephone support applies only to HP-configured and third-party HP qualified hardware and software. Toll-free calling and 24 x 7 support may not be available in some countries.
- 4. Service levels and response times for HP Care Packs may vary depending on your geographic location. Service starts on date of hardware purchase. Restrictions and limitations apply. For details, visit www.hp.com/go/cpc. HP services are governed by the applicable HP terms and conditions of service provided or indicated to Customer at the time of purchase. Customer may have additional statutory rights according to applicable local laws, and such rights are not in any way affected by the HP terms and conditions of service or the HP Limited Warranty provided with your HP Product.



Technical Specifications - Processors

PROCESSORS

Intel® 10th Generation Core™ Processors

All HP ProDesk & ProOne 400 Business PC models featuring this technology include processors that are part of the Intel® Stable Image Platform Program (SIPP) designed to ensure the stability promise inherent in the value proposition of the HP ProDesk and ProOne 400 Business PC.

Intel® Advanced Management Technology (AMT) v12¹ – An advanced set of remote management features and functionality which provides network administrators the latest and most effective tools to remotely discover, heal, and protect networked client systems regardless of the system's health or power state. AMT 12 includes the following advanced management functions:

- Support for configuration of Intel AMT 12.0 capabilities
- · No reset after provisioning
- Support for Intel Enterprise Digital Fence
- The Platform Discovery Utility can now discover these additional Intel products:
 - Intel Identity Protection Technology with One Time Password
 - Public Key Infrastructure
 - Multi Factor Authentication
- Profile Editor and Profile Editor Plugin Interface
- Required Permissions for Solutions Framework

1. Intel® Active Management Technology requires an Intel® AMT-enabled chipset, network hardware and software, as well as connection with a power source and a corporate network connection. Setup requires configuration by the purchaser and may require scripting with the management console or further integration into existing security frameworks to enable certain functionality. It may also require modifications of implementation of new business processes.



Technical Specifications – Display Panel Specifications

DISPLAY PANEL SPECIFICATIONS¹

HP ProOne 400 G6 All in-One PC

23.8" diagonal IPS widescreen WLED backlit anti-glare LCD (1920 x 1080)

Non-touch or optional touch

Projected Capacitive Touch supports up to 10 touch-points

Type IPS WLED Backlit LCD
Active area (mm) 527.04 x 296.46
Native Resolution (HxV) 1920 x 1080

Refresh Rate 60 Hz @ 1920 x 1080

Aspect ratio 16:9

Pixel pitch (HxV)(mm) 0.2745 x 0.2745

Contrast ratio (typical)1000:1Brightness (typical)250nitsViewing angle (typical) (HxV)178° x 178°

Backlight lamp life (to half brightness) 30,000 hours minimum

Color support Up to 16.7 million colors with the use of FRC technology

Color gamut (typical) Anti-glareNTSC 72%
Yes

Response Time 14ms (typical)
Default color temperature Warm (6500K)

Hardware based low blue light Available on non-touch variant

19.53" diagonal widescreen WLED backlit anti-glare LCD (1920 x 1080) Non-touch

 Type
 VA WLED Backlit LCD

 Active area (mm)
 434.88 x 238.68

 Native Resolution (HxV)
 1920 x 1080

Refresh Rate 60 Hz @ 1920 x 1080

Aspect ratio 16:9

Pixel pitch (HxV)(mm) 0.2265 x 0.221

Contrast ratio (typical)3000:1Brightness (typical)250nitsViewing angle (typical) (HxV)178° x 178°

Backlight lamp life (to half brightness) 30,000 hours minimum **Color support** Up to 16.7 million colors

Color gamut (typical) NTSC 72%
Anti-glare Yes

Response Time 25ms (typical)

Default color temperature Warm (6500K)

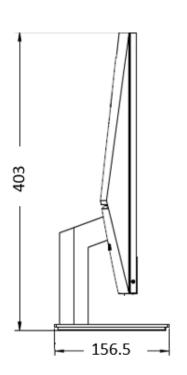


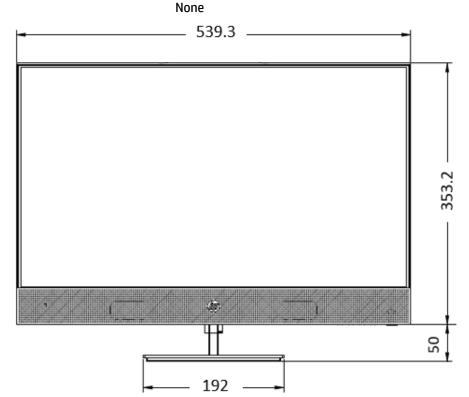
^{1.} All specifications represent the typical specifications provided by HP's component manufacturers; actual performance may vary either higher or lower.

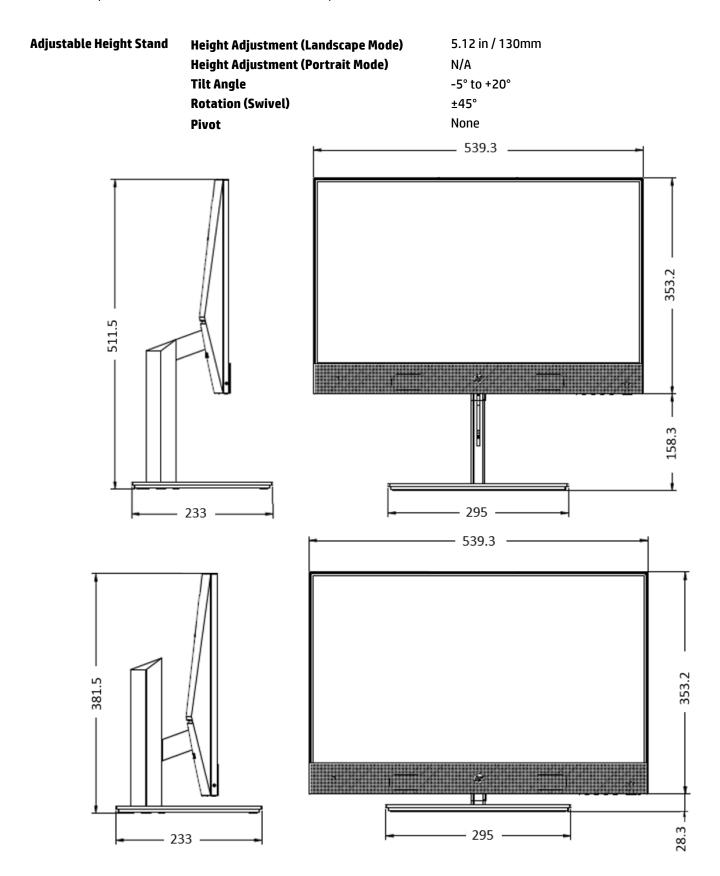
ALL-IN-ONE STAND SPECIFICATIONS

HP ProOne 400 G6 24 All-in-One PC

Cantilever Stand (Fixed
Height Tilt Stand)Tilt Angle
Rotation (Swivel)-5° to +20°
NonePivotNone







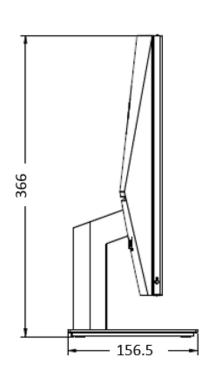
HP ProOne 400 G6 20 All-in-One PC

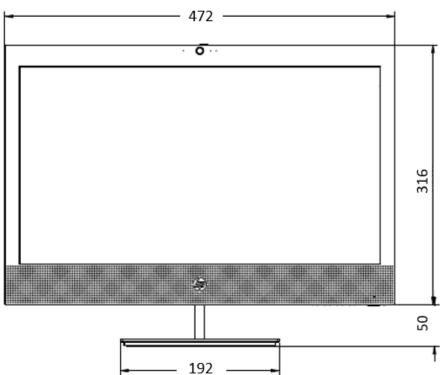
Cantilever Stand (Fixed Tilt Angle Height Tilt Stand) Rotation (

Rotation (Swivel)
Pivot

-5° to +20°

None None





Height Adjustment (Landscape Mode) Adjustable Height Stand 5.12 in / 130 mm **Height Adjustment (Portrait Mode)** N/A Tilt Angle -5° to +20° **Rotation (Swivel)** ±45° **Pivot** None 472 -0 --Ġ 265 201.5 -28.3 - 201.5 265

Technical Specifications – Graphics

GRAPHICS

Intel® UHD Graphics (integrated)

Graphics Controller Integrated

Multimode capable; supports HDCP, Display Port Audio (2 streams), HBR2 link rates and Multi-

DisplayPort™ Stream Technology for a maximum of 3 displays connected to any output controlled by Intel®

Graphics

Supports HDMI 2.0a features

HDMI Supports HDCP 2.2

Supports audio over HDMI

VGA VGA output

USB-C™ DP Alt Mode DisplayPort™ over the USB-C™ module

The actual amount of maximum graphics memory can be >4GB. System memory is allocated for

graphics as needed using Intel's Dynamic Video Memory Technology (DVMT), to provide an Memory

optimal balance between graphics and system memory use.

Maximum Color Depth up to 10 bits/color

HEVC 10b Enc/Dec HW

VP9 10b Dec HW

Graphics/Video API Support HDR

Rec. 2020

DX12

Max. Resolution (VGA) 2048 x 1536@60Hz Max. Resolution (HDMI) 4096 x 2160@60Hz Max. Resolution (DP) 4096 x 2160@60Hz

AMD® Radeon™ RX 550X 4 GB FH 2DP+HDMI

Engine Clock 1183MHz **Memory Clock** 6 Gbps Memory Size(width) 4 GB(128-bit)

Memory Type

Max. Resolution(HDMI) 4096x2160 @ 60Hz

Max. Resolution(DP) 5120x2880 @ 60Hz

Multi Display Support 2 displays

HDCP Compliance Yes Rear I/O connectors(bracket) HDMI. DP

Cooling(active/passive) Active fan-sink (Active cooling with dynamic speed)

<50W Total power consumption(W)

PCB form-factor with bracket LP (low profile) PCB with FH/LP bracket

GDDR5

AMD® Radeon™ R7 430 2GB VGA+DP 64bit Graphics Card

Engine Clock 780 MHz **Memory Clock** 1100 MHz Memory Size(width) 2 GB(64-bit) **Memory Type** 256M x 32 GDDR5 Max. Resolution(HDMI) 2048x1536 Max. Resolution(DP) 4096x2160@60Hz



Technical Specifications – Graphics

Multi Display Support2 displaysHDCP ComplianceYesRear I/O connectors(bracket)VGA+DP

Cooling(active/passive) Active fan-sink (Active cooling with dynamic speed)

Total power consumption(W) <50W

PCB form-factor with bracket LP PCB with FH/LP bracket

AMD® Radeon™ R7 430 2GB GDDR5 2DP 64 bit Graphics Card

Engine Clock780 MHzMemory Clock1100 MHzMemory Size(width)2 GB(64-bit)Memory Type256M x 32 GDDR5Max. Resolution(DP)4096x2160@60Hz

Multi Display Support 2 displays

HDCP Compliance yes **Rear I/O connectors(bracket)** DPx2

Cooling(active/passive) Active fan-sink (Active cooling with dynamic speed)

Total power consumption(W) <50W

PCB form-factor with bracket LP PCB with FH/LP bracket

AMD Radeon™ 630 with 2 GB GDDR5

Memory2 GB 64-bit wide frame buffer operating at 1125MHz.Controller Clock SpeedAMD Radeon™ 630 GPU operating at 1024 MHz

Architecture Hybrid Graphics

AMD GPU uses Intel® graphics controller for display control

Bus Connection PCIE 3.0 x8

Graphics /API support DIRECTX 12, Open GL 4.5, Open CL2.0, UVD, , Mantle, AMD LiquidVR™

Display support Same as for the Intel® integrated graphics solution

 Max. Resolution (HDMI)
 4096 X 2160@60Hz

 Max. Resolution (DP)
 4096 X 2160@60Hz

AMD Radeon™ 520 1GB Graphics Card

Engine Clock780 MHzMemory Clock1150 MHzMemory Size(width)1 GB (32-bit)Memory Type256M x 32 GDDR5Max. Resolution(DP)2048x1536@60Hz

Multi Display Support2 displaysHDCP ComplianceYesRear I/O connectors(bracket)VGA+DP

Cooling(active/passive) Active fan-sink (Active cooling with dynamic speed)

Total power consumption(W) <50W

PCB form-factor with bracket PCB with FH bracket



Technical Specifications – Storage

STORAGE

500GB 7200RPM 3.5in SATA HDD

Capacity500 GBRotational Speed7,200 rpmInterfaceSATA 6.0 Gb/s

Buffer Size 32 MB

 Logical Blocks
 976,773,168

 Seek Time
 11 ms (Average)

 Height
 1 in/2.54 cm

Width Media diameter: 3.5 in/8.89 cm

Physical size: 4 in/10.2 cm

Operating Temperature 41° to 131° F (5° to 55° C)

NOTE: For hard drives and solid state drives, GB = 1 billion bytes. TB = 1 trillion bytes. Actual formatted capacity is less. Up to 36 GB (for Windows 10) of system disk is reserved for the system recovery software.

1TB 7200RPM 3.5in SATA HDD

Capacity1 TBRotational Speed7,200 rpmInterfaceSATA 6 Gb/sBuffer Size64 MB

 Logical Blocks
 1,953,525,168

 Seek Time
 11 ms (Average)

 Height
 1 in/2.54 cm

Width (nominal) Media diameter: 3.5 in/8.89 cm

Physical size: 4 in/10.2 cm

Operating Temperature 41° to 131° F (5° to 55° C)

NOTE: For hard drives and solid state drives, GB = 1 billion bytes. TB = 1 trillion bytes. Actual formatted capacity is less. Up to 36 GB (for Windows 10) of system disk is reserved for the system recovery software.

2TB 7200RPM 3.5in SATA HDD

Capacity2 TBRotational Speed7,200 rpmInterfaceSATA 6 Gb/sBuffer Size64 MB

 Logical Blocks
 3,907,029,168

 Seek Time
 11 ms (Average)

 Height
 1.028 in/26.11 mm

Width (nominal) Media diameter: 3.5 in/8.89 cm

Physical size: 4 in/10.2 cm

Operating Temperature 41° to 131° F (5° to 55° C)

NOTE: For hard drives and solid state drives, GB = 1 billion bytes. TB = 1 trillion bytes. Actual formatted capacity is less. Up to 36 GB (for Windows 10) of system disk is reserved for the system recovery software.



Technical Specifications – Storage

500GB 7200RPM 2.5in SATA HDD

Capacity 500 GB **Rotational Speed** 7,200 rpm Interface SATA 6 Gb/s **Buffer Size** Up to 128 MB **Logical Blocks** 976,773,168 **Seek Time** 12 ms (Average) 0.283 in/7.2 mm (Max) Height Width (nominal) 2.75 in/70 mm (nominal) **Operating Temperature** 41° to 131° F (5° to 55° C)

NOTE: For hard drives and solid state drives, GB = 1 billion bytes. TB = 1 trillion bytes. Actual formatted capacity is less. Up to 36 GB (for Windows 10) of system disk is reserved for the system recovery software.

1TB 7200RPM 2.5in SATA HDD

Capacity 1 TB **Rotational Speed** 7,200 rpm Interface SATA 6 Gb/s **Buffer Size** Up to 128 MB **Logical Blocks** 1,953,525,168 **Seek Time** 12 ms (Average) Height 0.374 in/9.5 mm (Max.) Width (nominal) 2.75 in/70 mm (nominal) **Operating Temperature** 41° to 131° F (5° to 55° C)

NOTE: For hard drives and solid state drives, GB = 1 billion bytes. TB = 1 trillion bytes. Actual formatted capacity is less. Up to 36 GB (for Windows 10) of system disk is reserved for the system recovery software.

2TB 5400RPM 2.5in SATA HDD

Capacity 2 TB

Rotational Speed 5,400 rpm

Interface SATA 6 Gb/s

Buffer Size 128 MB

Logical Blocks 3,907,050,336

Seek Time 12 ms (Average)

Height 0.374 in/9.5 mm

 Height
 0.374 in/9.5 mm (Max.)

 Width (nominal)
 2.75 in/70 mm (nominal)

 Operating Temperature
 41° to 131° F (5° to 55° C)

NOTE: For hard drives and solid state drives, GB = 1 billion bytes. TB = 1 trillion bytes. Actual formatted capacity is less. Up to 36 GB (for Windows 10) of system disk is reserved for the system recovery software.

500GB 7200RPM 2.5in Self Encrypted OPAL2 SATA HDD

Capacity 500 GB

Architecture Self-Encrypting (SED) Solid State Drive with SATA interface

InterfaceSATA 6 Gb/sBuffer Size128 MB



Technical Specifications – Storage

Logical Blocks 976,773,168 **Seek Time** 12 ms (Average)

 Height
 0.283 in/7.2 mm (Max.)

 Width
 2.75 in/70 mm (nominal)

 Operating Temperature
 41° to 131° F (5° to 55° C)

NOTE: For hard drives and solid state drives, GB = 1 billion bytes. TB = 1 trillion bytes. Actual formatted capacity is less. Up to 36 GB (for Windows 10) of system disk is reserved for the system recovery software.

500GB 7200RPM 2.5in Self Encrypted Federal Information Processing Standard SATA HDD

Capacity 500 GB

Architecture Self-Encrypting (SED) Solid State Drive with SATA interface

InterfaceSATA 6 Gb/sBuffer Size128 MBLogical Blocks976,773,168Seek Time12 ms (Average)Height0.283 in/7.2 mm (Max.)Width2.75 in/70 mm (nominal)Operating Temperature41° to 131° F (5° to 55° C)

NOTE: For hard drives and solid state drives, GB = 1 billion bytes. TB = 1 trillion bytes. Actual formatted capacity is less. Up to 36 GB (for Windows 10) of system disk is reserved for the system recovery software.

256GB M.2 2280 PCIe NVMe SSD

Drive Weight < 10q Capacity 256 GB Height 2.38mm Length 80mm Width 22mm Interface PCIE Gen3 **Maximum Sequential Read** Up to 1600MB/s **Maximum Sequential Write** Up to 780MB/s **Logical Blocks** 500,118,192

Operating Temperature 0° to 70°C (32° to 158°F) [ambient temp]

Features APST: ASPM L1.2: NVME spec 1.2

NOTE: For hard drives and solid state drives, GB = 1 billion bytes. TB = 1 trillion bytes. Actual formatted capacity is less. Up to 36 GB (for Windows 10) of system disk is reserved for the system recovery software.

512GB M.2 2280 PCIe NVMe SSD

Drive Weight < 10g

Capacity 512 GB

Height 2.38mm

Length 80mm

Width 22mm

Interface PCIE Gen3

Maximum Sequential Read Up to 1600MB/s



Technical Specifications – Storage

Maximum Sequential WriteUp to 860MB/sLogical Blocks1,000,215,216

Operating Temperature 0° to 70°C (32° to 158°F) [ambient temp]

Features APST; ASPM L1.2; NVME spec 1.2

NOTE: For hard drives and solid state drives, GB = 1 billion bytes. TB = 1 trillion bytes. Actual formatted capacity is less. Up to 36 GB (for Windows 10) of system disk is reserved for the system recovery software.

128GB M.2 2280 PCIe NVMe Three Layer Cell SSD

Drive Weight < 10q Capacity 128 GB Height 2.38mm Length 80mm Width 22mm Interface PCIE Gen3 **Maximum Sequential Read** Up to 2800MB/s **Maximum Sequential Write** Up to 600MB/s **Logical Blocks** 250.069.680

Operating Temperature 0° to 70°C (32° to 158°F) [ambient temp]

Features APST; ASPM L1.2; NVME spec 1.2

NOTE: For hard drives and solid state drives, GB = 1 billion bytes. TB = 1 trillion bytes. Actual formatted capacity is less. Up to 36 GB (for Windows 10) of system disk is reserved for the system recovery software.

256GB M.2 2280 PCIe NVMe Three Layer Cell SSD

Drive Weight < 10a 256GB Capacity Height 2.38mm Length 80mm Width 22mm Interface PCIE Gen3 **Maximum Sequential Read** Up to 2700MB/s **Maximum Sequential Write** Up to 1000MB/s **Logical Blocks** 500,118,192

Operating Temperature 0° to 70°C (32° to 158°F) [ambient temp]

Features APST; ASPM L1.2; NVME spec 1.2

NOTE: For hard drives and solid state drives, GB = 1 billion bytes. TB = 1 trillion bytes. Actual formatted capacity is less. Up to 36 GB (for Windows 10) of system disk is reserved for the system recovery software.

512GB M.2 2280 PCIe NVMe Three Layer Cell SSD

Drive Weight< 10g</th>Capacity512 GBHeight2.38mmLength80mmWidth22mmInterfacePCIE Gen3



Technical Specifications – Storage

Maximum Sequential ReadUp to 2900MB/sMaximum Sequential WriteUp to 1100MB/sLogical Blocks1,000,215,216

Operating Temperature 0° to 70°C (32° to 158°F) [ambient temp]

Features APST; ASPM L1.2; NVME spec 1.2

NOTE: For hard drives and solid state drives, GB = 1 billion bytes. TB = 1 trillion bytes. Actual formatted capacity is less. Up to 36 GB (for Windows 10) of system disk is reserved for the system recovery software.

1TB M.2 2280 PCIe NVMe Three Layer Cell SSD

Drive Weight < 10a Capacity 1 TB Height 2.38mm Length 80mm Width 22mm **Interface** PCIE Gen3 **Maximum Sequential Read** Up to 3480MB/s **Maximum Sequential Write** Up to 3037MB/s **Logical Blocks** 2,000,409,264

Operating Temperature 0° to 70°C (32° to 158°F) [ambient temp]

Features TRIM; ASPM L1.2

NOTE: For hard drives and solid state drives, GB = 1 billion bytes. TB = 1 trillion bytes. Actual formatted capacity is less. Up to 36 GB (for Windows 10) of system disk is reserved for the system recovery software.

2 TB M.2 2280 PCIe NVMe Three Layer Cell SSD

Drive Weight < 10q Capacity **2 TB** Height 2.38mm Length 80mm Width 22mm Interface PCIE Gen3 **Maximum Sequential Read** Up to 3500MB/s **Maximum Sequential Write** Up to 3000MB/s Logical Blocks 3,907,029,168

Operating Temperature 0° to 70°C (32° to 158°F) [ambient temp]

Features TRIM; ASPM L1.2

NOTE: For hard drives and solid state drives, GB = 1 billion bytes. TB = 1 trillion bytes. Actual formatted capacity is less. Up to 36 GB (for Windows 10) of system disk is reserved for the system recovery software.

256GB M.2 2280 PCIe NVMe Self Encrypted OPAL2 Three Layer Cell SSD

Drive Weight < 10g
Capacity 256 GB
Height 2.38mm
Length 80mm
Width 22mm



Technical Specifications – Storage

InterfacePCIE Gen3Maximum Sequential ReadUp to 2700MB/sMaximum Sequential WriteUp to 1000MB/sLogical Blocks500,118,192

Operating Temperature 0° to 70°C (32° to 158°F) [ambient temp]

Features APST; ASPM L1.2; NVME spec 1.2; TCG-OPAL2 security

NOTE: For hard drives and solid state drives, GB = 1 billion bytes. TB = 1 trillion bytes. Actual formatted capacity is less. Up to 36 GB (for Windows 10) of system disk is reserved for the system recovery software.

512GB M.2 2280 PCIe NVMe Self Encrypted OPAL2 Three Layer Cell SSD

Drive Weight < 10q Capacity 512 GB Height 2.38mm Length 80mm Width 22mm Interface PCIE Gen3 **Maximum Sequential Read** Up to 2900MB/s **Maximum Sequential Write** Up to 1100MB/s **Logical Blocks** 1.000.215.216

Operating Temperature 0° to 70°C (32° to 158°F) [ambient temp]

Features APST; ASPM L1.2; NVME spec 1.2; TCG-OPAL2 security

NOTE: For hard drives and solid state drives, GB = 1 billion bytes. TB = 1 trillion bytes. Actual formatted capacity is less. Up to 36 GB (for Windows 10) of system disk is reserved for the system recovery software.

256 GB Intel® PCIe® NVMe™ QLC + 32 GB Intel® Optane™

Drive Weight < 10g
Capacity 256 GB
Height 2.38mm
Length 80mm
Width 22mm
Interface PCIe Gen3

Maximum Sequential ReadUp to 1450MB/sMaximum Sequential WriteUp to 500MB/sLogical Blocks500,118,192

Operating Temperature 0° to 70°C (32° to 158°F) [ambient temp]

Features TRIM; ASPM L1.2

NOTE: For hard drives and solid state drives, GB = 1 billion bytes. TB = 1 trillion bytes. Actual formatted capacity is less. Up to 36 GB (for Windows 10) of system disk is reserved for the system recovery software.

512 GB Intel® PCIe® NVMe™ QLC + 32 GB Intel® Optane™

Drive Weight < 10g
Capacity 512 GB
Height 2.38mm
Length 80mm



Technical Specifications – Storage

Width 22mm Interface PCIe Gen3 **Maximum Sequential Read** Up to 2400MB/s **Maximum Sequential Write** Up to 1300MB/s **Logical Blocks** 1,000,215,215

Operating Temperature 0° to 70°C (32° to 158°F) [ambient temp]

Features TRIM: ASPM L1.2

NOTE: For hard drives and solid state drives, GB = 1 billion bytes. TB = 1 trillion bytes. Actual formatted capacity is less. Up to 36 GB (for Windows 10) of system disk is reserved for the system recovery software.

HP 9.5mm Slim DVD-ROM Drive

Height 9.5 mm height

Orientation Either horizontal or vertical

Interface type SATA/ATAPI

Dimensions (W x H x D) 5.04 x 0.37 x 5.0 in (128 x 9.5 x 127 mm) without bezel

Weight (max) Up to 0.31 lb (140q) without bezel

Read Speeds DVD+R/-R/+RW/

> -RW/+R DL /-R DL Up to 8X DVD-ROM Up to 8X CD-ROM, CD-R Up to 24X CD-RW Up to 24X

Access time

(typical reads, including

Random: DVD-ROM: 170 ms (typical), CD-ROM: 170 ms (typical) settling) Full stroke: DVD-ROM: 320 ms (typical), CD-ROM: 320 ms (typical)

Source Slimline SATA DC power receptacle

DC Power Requirement 5 VDC ± 5%-100 mV ripple p-p **Power** DC Current 5 VDC (< 1000 mA typical, 1600 mA maximum)

Temperature 41° to 122° F (5° to 50° C)

Environmental conditions Relative Humidity 10% to 80%

(operating - non-condensing) Maximum Wet Bulb Temperature 84° F (29° C)

HP 9.5mm Slim DVD Writer Drive

Height 9.5 mm height

Orientation Either horizontal or vertical

SATA/ATAPI Interface type

Disc recording capacity Up to 8.5 GB DL or 4.7 GB standard

Dimensions (W x H x D) 5.04 x 0.37 x 5.0 in (128 x 9.5 x 127 mm) without bezel

Weight (max) 0.31 lb (140 g) **Write Speeds** DVD-R DL - Up to 6X DVD+R - Up to 8X

DVD+RW - Up to 8X DVD+R DL - Up to 6X DVD-R - Up to 8X DVD-RW - Up to 6X CD-R - Up to 24X CD-RW - Up to 10X

Read Speeds DVD-RW, DVD+RW - Up to 8X



Technical Specifications – Storage

DVD-R DL, DVD+R DL - Up to 8X DVD+R. DVD-R - Up to 8X DVD-ROM DL, DVD-ROM - Up to 8X

CD-ROM, CD-R - Up to 24X CD-RW - Up to 24X

Access time

(typical reads, including

settling)

Power

Random DVD-ROM: 170 ms (typical), CD-ROM: 170 ms (typical) Full Stroke DVD-ROM: 320 ms (typical), CD-ROM: 320 ms (typical)

Stop Time 6 seconds (typical)

Source Slimline SATA DC power receptacle

DC Power Requirement 5 VDC ± 5%-100 mV ripple p-p DC Current 5 VDC (< 1000 mA typical, 1600 mA maximum)

Temperature 41° to 122° F (5° to 50° C)

Environmental conditions

Relative Humidity 10% to 80%

(operating - non-condensing) Maximum Wet Bulb Temperature 84° F (29° C)

HP 9.5mm Slim Blu-Ray Writer Drive

Height 9.5 mm height

Orientation Either horizontal or vertical

Interface type SATA/ATAPI

Disc recording capacity Up to 128 GB QL, 100 GB TL, 50 GB DL or 25 GB standard SL Dimensions (W x H x D) 5.04 x 0.37 x 5.0 in (128 x 9.5 x 127 mm) without bezel

Weight (max) 0.29 lb (132 q)

Write Speeds BD-R SL/DL Up to 6X

BD-R TL/QL Up to 4X BD-RE Up to 2X DVD-R Up to 8X DVD-R DL - Up to 6X DVD-RW Up to 6X DVD+R Up to 8X DVD+R DL - Up to 6X DVD+RW Up to 8X DVD-RAM Up to 5X CD-R Up to 24X CD-RW Up to 10X

Read Speeds BD-ROM Up to 6X

BD-R Up to 6X

BD-RE SL/DL Up to 6X BD-RE TL Up to 4X DVD-ROM Up to 8X DVD-R SL/DL Up to 8X DVD-R Up to 8X DVD-RW Up to 8X DVD+R SL/DL Up to 8X DVD+R Up to 8X DVD+RW Up to 8X **BDMV (AACS Compliant**

Disc)

Up to 6x/2x (Read/Play) DVD-RAM Up to 5x **DVD-Video (CSS** Compliant Disc)

Up to 8x/4x (Read/Play)



Power

Technical Specifications – Storage

CD-R/RW/ROM Up to 24x

CD-DA (DAE) Up to 24X/10X (Read/Play)

Random BD-ROM: 205 ms (typical), DVD-ROM: 185 ms (typical),

Access time CD-ROM: 165 ms (typical)

(typical reads, including Full Stroke BD-ROM: 350 ms (typical), DVD-ROM: 345 ms (typical),

settling) CD-ROM: 340 ms (typical)

Source Slimline SATA DC power receptacle

DC Power Requirement 5 VDC ± 5%-100 mV ripple p-p DC Current 5 VDC -1200 mA typical, 2000 mA maximum

Temperature 41° to 122° F (5° to 50° C)

Environmental conditions Relative Humidity 10% to 80%

(operating - non-condensing) Maximum Wet Bulb Temperature 84° F (29° C)





Technical Specifications – Networking

NETWORKING AND COMMUNICATIONS

Intel® i219LM 10/100/1000 In	tegrated NIC
Connector	RJ-45
System Interface	PCI (Intel® proprietary) + SMBus
Data rates supported	10 Mbit/s operation (10BASE-T; IEEE 802.3i; IEEE 802.3 clauses 13-14)
	100 Mbit/s operation (100BASE-TX; IEEE 802.3u; IEEE 802.3 clauses 21-30)
	1000 Mbit/s operation (1000BASE-T; IEEE 802.3ab; IEEE 802.3 clauses 40)
	Auto-Negotiation (Automatic Speed Selection)
	Full Duplex Operation at all Speeds, Half Duplex operation at 10 and 100 Mbit/s
IEEE Compliance	IEEE 802.1p QoS (Quality of Service) Support
	IEEE 802.1q VLAN support
	IEEE 802.3x Flow Control (IEEE 802.3 clauses 31-32; configurable)
	IEEE 802.3az EEE (Energy Efficient Ethernet)
Performance	TCP/IP/UDP Checksum Offload (configurable)
	Protocol Offload (ARP & NS)
	Large send offload and Giant send offload
	Receiving Side Scaling
	Jumbo Frame 9K
Power consumption	Cable Disconnection: 25mW
	100Mbps Full Run: 450mW
	1000bp Full Run: 1000mW
	WoL Enable(S3/S4/S5): 50mW
	WoL Disable(S3/S4/S5): 25mW
Power	ACPI compliant – multiple power modes
Management	Situation-sensitive features reduce power consumption
	Advanced link down power saving for reducing link down power consumption
Management Interface	Auto MDI/MDIX Crossover cable detection
IT Manageability	Wake-on-LAN from standby and hibernation (Magic Packet and Microsoft Wake-Up Frame);
	Wake-on-LAN from off (Magic Packet only)
	PXE 2.1 Remote Boot
	Statistics Gathering (SNMP MIB II, Ethernet-like MIB, Ethernet MIB (802.3x, clause 30))
	Comprehensive diagnostic and configuration software suite
	Virtual Cable Doctor for Ethernet cable status
Security & Manageability	Intel® vPro™ support with appropriate Intel® chipset components

Intel® Ethernet Controller I210-AT Add-On Card		
Connector	RJ-45	
System Interface	PCIe + SMBus	
Data rates supported	10 Mbit/s operation (10BASE-T; IEEE 802.3i; IEEE 802.3 clauses 13-14)	
	100 Mbit/s operation (100BASE-TX; IEEE 802.3u; IEEE 802.3 clauses 21-30)	
	1000 Mbit/s operation (1000BASE-T; IEEE 802.3ab; IEEE 8023 clauses 40)	
	Auto-Negotiation (Automatic Speed Selection)	
	Full Duplex Operation at all Speeds, Half Duplex operation at 10 and 100 Mbit/s	
IEEE Compliance	IEEE 802.1p QoS (Quality of Service) Support	
	IEEE 802.1q VLAN support	
	IEEE 802.3x Flow Control (IEEE 802.3 clauses 31-32; configurable)	
	IEEE 802.3az EEE (Energy Efficient Ethernet)	



Performance	TCP/IP/UDP Checksum Offload (configurable)
	Protocol Offload (ARP & NS)
	Large send offload and Giant send offload
	Receiving Side Scaling
	Jumbo Frame 9K
Power consumption	Cable Disconnection: 25mW
	100Mbps Full Run: 450mW
	1000bp Full Run: 1000mW
	WoL Enable(S3/S4/S5): 50mW
	WoL Disable(S3/S4/S5): 25mW
Power	ACPI compliant – multiple power modes
Management	Situation-sensitive features reduce power consumption
	Advanced link down power saving for reducing link down power consumption
Management Interface	Auto MDI/MDIX Crossover cable detection
IT Manageability	Wake-on-LAN from standby and hibernation (Magic Packet and Microsoft Wake-Up Frame);
	Wake-on-LAN from off (Magic Packet only)
	PXE 2.1 Remote Boot
	Statistics Gathering (SNMP MIB II, Ethernet-like MIB, Ethernet MIB (802.3x, clause 30))
	Comprehensive diagnostic and configuration software suite
	Virtual Cable Doctor for Ethernet cable status
Security & Manageability	Intel® vPro™ support with appropriate Intel® chipset components

Intel® Wi-Fi 6 AX201 + BT5 (802.11ax 2x2, non-vPro, supporting gigabit file transfer speeds)		
Wireless LAN Standards IEEE 802.11a		
	IEEE 802.11b	
	IEEE 802.11g	
	IEEE 802.11n	
	IEEE 802.11ac	
	IEEE 802.11ax	
	IEEE 802.11d	
	IEEE 802.11e	
	IEEE 802.11h	
	IEEE 802.11i	
	IEEE 802.11k	
	IEEE 802.11r	
	IEEE 802.11v	
Interoperability	Features Wi-Fi 6 technology	
Frequency Band	802.11b/g/n/ax	
	• 2.402 – 2.482 GHz	
	802.11a/n/ac/ax	
	• 4.9 – 4.95 GHz (Japan)	
	• 5.15 – 5.25 GHz	
	• 5.25 – 5.35 GHz	
	• 5.47 – 5.725 GHz	
	• 5.825 – 5.850 GHz	
Data Rates	802.11b: 1, 2, 5.5, 11 Mbps	
	• 802.11g: 6, 9, 12, 18, 24, 36, 48, 54 Mbps	
	• 802.11a: 6, 9, 12, 18, 24, 36, 48, 54 Mbps	
	• 802.11n: MCS 0 ~ MCS 15, (20MHz, and 40MHz)	
	• 802.11ac : MCS0 ~ MCS9, (1SS, and 2SS) (20MHz, 40MHz, ,80MHz & 160MHz)	
	• 802.11ax : MCS0 ~ MCS11, (1SS and 2SS) (20MHz, 40MHz, ,80MHz & 160MHz)	
Modulation	Direct Sequence Spread Spectrum	
	OFDM, BPSK, QPSK, CCK, 16-QAM, 64-QAM, 256-QAM, 1024QAM	



Security	• IEEE compliant 64 / 128 bit WEP encryption for a/b/g mode only		
	AES-CCMP: 128 bit in hardware		
	• 802.1x authentication		
	• WPA, WPA2: 802.1x. WPA-PSK, WPA2-PSK, TKIP, and AES.		
	WPA2 certification		
	• IEEE 802.11i		
	• WAPI		
Network Architecture	Ad-hoc (Peer to Peer)		
Models	Infrastructure (Access Point Required)		
Roaming	IEEE 802.11 compliant roaming between access points		
Output Power	• 802.11b : +18.5dBm minimum		
	• 802.11g: +17.5dBm minimum		
	• 802.11a: +18.5dBm minimum		
	• 802.11n HT20(2.4GHz) : +15.5dBm minimum		
	• 802.11n HT40(2.4GHz): +14.5dBm minimum		
	• 802.11n HT20(5GHz): +15.5dBm minimum		
	• 802.11n HT40(5GHz) : +14.5dBm minimum		
	• 802.11ac VHT80(5GHz) : +11.5dBm minimum		
	• 802.11ac VHT160(5GHz) : +11.5dBm minimum		
	• 802.11ax HT40(2.4GHz) : +10dBm minimum		
	• 802.11ax VHT160(5GHz) : +10dBm minimum		
Power Consumption	• 802.11ax VH1160(5GHz) : +10dBm minimum • Transmit mode 2.0 W		
rower consumption	• Receive mode 1.6 W		
	• Idle mode (PSP) 180 mW (WLAN Associated)		
	• Idle mode 50 mW (WLAN Associated)		
	· · · · · · · · · · · · · · · · · · ·		
	Connected Standby 10mW Radio disabled 8 mW		
	• Radio disabled 8 Hiw		
Power Management	ACDI and DCI Express compliant power management		
Power Management	ACPI and PCI Express compliant power management		
Donaissau Comeitissitss	802.11 compliant power saving mode		
Receiver Sensitivity	802.11b, 1Mbps : -93.5dBm maximum		
	802.11b, 11Mbps : -84dBm maximum		
	802.11a/g, 6Mbps : -86dBm maximum		
	802.11a/g, 54Mbps : -72dBm maximum		
	802.11n, MCS07 : -67dBm maximum		
	802.11n, MCS15 : -64dBm maximum		
	802.11ac, MCS0 : -84dBm maximum		
	802.11ac, MCS9: -59dBm maximum		
Antenna type	High efficiency antenna with spatial diversity, mounted in the display enclosure		
	Two embedded dual band 2.4/5 GHz antennas are provided to the card to support WLAN		
	MIMO communications and Bluetooth communications		
Form Factor	PCI-Express M.2 MiniCard with CNVi Interface		
Dimensions	1. Type 2230 : 2.3 x 22.0 x 30.0 mm		
	2. Type 1216: 1.67 x 12.0 x 16.0 mm		
Weight	1. Type 2230 : 2.8g		
	2. Type 126: 1.3g		
Operating Voltage	3.3v +/- 9%		
Temperature	Operating 14° to 158° F (–10° to 70° C)		
-	Non-operating —40° to 176° F (—40° to 80° C)		
Humidity	Operating 10% to 90% (non-condensing)		
-	Non-operating 5% to 95% (non-condensing)		
Altitude	Operating 0 to 10,000 ft (3,048 m)		
nunuuc	Non-operating 0 to 50,000 ft (15,240 m)		
LED Activity	LED Amber – Radio OFF; LED Off – Radio ON		



Bluetooth® Specification	ooth 4.0/4.1/4.2/5.0/5.1 Wireless Technology		
Frequency Band	4.0/4.1/4.2/5.0/5.1 Compliant		
	2402 to 2480 MHz		
Number of Available Channels	Legacy: 0~79 (1 MHz/CH) BLE: 0~39 (2 MHz/CH)		
Data Pates and Throughput			
Data Rates and Throughput	Legacy: 3 Mbps data rate; throughput up to 2.17 Mbps		
	BLE: 1 Mbps data rate; throughput up to 0.2 Mbps		
	Legacy: Synchronous Connection Oriented links up to 3, 64 kbps, voice channels		
	Legacy: Asynchronous Connection Less links 2178.1 kbps/177.1 kbps asymmetric (3-DH5) or		
	864 kbps symmetric (3-EV5)		
Transmit Power	The Bluetooth® component shall operate as a Class II Bluetooth device with a maximum		
	transmit power of + 9.5 dBm for BR and EDR.		
Power Consumption	Peak (Tx) 330 mW		
	Peak (Rx) 230 mW		
	Selective Suspend 17 mW		
	ink Microsoft Windows Bluetooth® Software		
Topology	Microsoft Windows ACDL and UCD Due Connect		
Power Management	Microsoft Windows ACPI, and USB Bus Support		
Certifications	FCC (47 CFR) Part 15C, Section 15.247 & 15.249		
Power Management	ETS 300 328, ETS 300 826		
Certifications	Low Voltage Directive IEC60950-1/IEC62368-1		
	UL, CSA, and CE Mark		
Bluetooth Profiles Supported	BT4.1-ESR 5/6/7 Compliance		
bluetooth Frontes Supported	LE Link Layer Ping		
	LE Dual Mode		
	LE Link Layer		
	LE Low Duty Cycle Directed Advertising		
	LE L2CAP Connection Oriented Channels		
	Train Nudging & Interlaced Scan		
	BT4.2 ESR08 Compliance		
	LE Secure Connection- Basic/Full		
	LE Privacy 1.2 –Link Layer Privacy		
	LE Privacy 1.2 –Extended Scanner Filter Policies		
	LE Data Packet Length Extension		
	FAX Profile (FAX)		
	Basic Imaging Profile (BIP)2		
	Headset Profile (HSP)		
	Hands Free Profile (HFP)		
	Advanced Audio Distribution Profile (A2DP)		

Intel Wi-Fi 6 AX201 + BT5 (802.11ax 2x2, vPro, supporting gigabit file transfer speeds)	
Wireless LAN Standards	IEEE 802.11a
	IEEE 802.11b
	IEEE 802.11g
	IEEE 802.11n
	IEEE 802.11ac
	IEEE 802.11ax
	IEEE 802.11d
	IEEE 802.11e



	IEEE 802.11h	
	IEEE 802.11i	
	IEEE 802.11k	
	IEEE 802.11r	
	IEEE 802.11v	
Interoperability	Features Wi-Fi 6 technology	
Frequency Band	802.11b/g/n/ax	
	• 2.402 – 2.482 GHz	
	802.11a/n/ac/ax	
	• 4.9 – 4.95 GHz (Japan)	
	• 5.15 – 5.25 GHz	
	• 5.25 – 5.35 GHz	
	• 5.47 – 5.725 GHz	
	• 5.825 – 5.850 GHz	
Data Rates	• 802.11b: 1, 2, 5.5, 11 Mbps	
	• 802.11g: 6, 9, 12, 18, 24, 36, 48, 54 Mbps	
	• 802.11a: 6, 9, 12, 18, 24, 36, 48, 54 Mbps	
	• 802.11n: MCS 0 ~ MCS 15, (20MHz, and 40MHz)	
	• 802.11ac : MCS0 ~ MCS9, (1SS, and 2SS) (20MHz, 40MHz, ,80MHz & 160MHz)	
	• 802.11ax : MCS0 ~ MCS11, (1SS and 2SS) (20MHz, 40MHz, ,80MHz & 160MHz)	
Modulation	Direct Sequence Spread Spectrum	
	OFDM, BPSK, QPSK, CCK, 16-QAM, 64-QAM, 256-QAM, 1024QAM	
Security	• IEEE compliant 64 / 128 bit WEP encryption for a/b/g mode only	
	AES-CCMP: 128 bit in hardware	
	• 802.1x authentication	
	• WPA, WPA2: 802.1x. WPA-PSK, WPA2-PSK, TKIP, and AES.	
	WPA2 certification	
	• IEEE 802.11i	
	• WAPI	
Network Architecture	Ad-hoc (Peer to Peer)	
Models	Infrastructure (Access Point Required)	
Roaming	IEEE 802.11 compliant roaming between access points	
Output Power	• 802.11b: +18.5dBm minimum	
	• 802.11g: +17.5dBm minimum	
	• 802.11a: +18.5dBm minimum	
	• 802.11n HT20(2.4GHz): +15.5dBm minimum	
	• 802.11n HT40(2.4GHz): +14.5dBm minimum	
	• 802.11n HT20(5GHz): +15.5dBm minimum	
	• 802.11n HT40(5GHz): +14.5dBm minimum	
	• 802.11ac VHT80(5GHz) : +11.5dBm minimum	
	• 802.11ac VHT160(5GHz): +11.5dBm minimum	
	• 802.11ax HT40(2.4GHz) : +10dBm minimum	
	• 802.11ax VHT160(5GHz) : +10dBm minimum	
Power Consumption	• Transmit mode :2.0 W	
	Receive mode :1.6 W	
	• Idle mode (PSP) 180 mW (WLAN Associated)	
	• Idle mode :50 mW (WLAN unassociated)	
	Connected Standby/Modern Standby: 10mW	
	Radio disabled: 8 mW	
Power Management	ACPI and PCI Express compliant power management	
_	802.11 compliant power saving mode	
Receiver Sensitivity	•802.11b, 1Mbps : -93.5dBm maximum	
•	•802.11b, 11Mbps : -84dBm maximum	
	OUZ.110, 11110p3. Ottobili iliakililalii	



Bell 11n, MCS07: -67dBm maximum Bell 11n, MCS07: -69dBm maximum Bell 11n, MCS07: -84dBm maximum Bell 11nx, MCS11(MT40): -59dBm maximum Bell 11nx, MCS11(MT160): -58.5dBm maximum Bell 11nx, MCS11(MT160): -59.5dBm maximum Bell 11n			
880,111n, MCS15: -64dBm maximum		• 802.11a/g, 54Mbps : -72dBm maximum	
*802.11ac, MCS0 : =84dBm maximum *802.11ax, MCS11(HT40): -59dBm maximum *802.11ax, MCS11(HT40): -59dBm maximum *802.11ax, MCS11(HT40): -58.5dBm maximum *802.11ax, MCS11(HT40): -58.5dBm maximum *802.11ax, MCS11(HT40): -58.5dBm maximum #Igh efficiency antenna with spatial diversity, mounted in the display enclosure Two embedded dual band 2.4/5 GHz antennas are provided to the card to support WLA MIMO communications and Bluetooth communications Form Factor PCI-Express M.Z Minicard with CNV interface Dimensions 1. Type 2230 : 2.3 x 22.0 x 30.0 mm 2. Type 1216: 1.67 x 12.0 x 16.0 mm Weight 1. Type 2230 : 2.8g 2. Type 126: 1.3g Operating Voltage 3.3v +/-9% Temperature Operating 14° to 158° F (-10° to 70° C) Non-operating 10% to 90% (non-condensing) Non-operating 10% to 90% (non-condensing) Non-operating 10% to 90% (non-condensing) Altitude Operating 10 to 10,000 ft (3,048 m) Non-operating 10 to 50,000 ft (15,240 m) LED Activity LeD Amber - Radio OFF; LED White - Radio ON HP Integrated Module with Bluetooth 4.0/4.1/4.2/5.0/5.1 Compliant Frequency Band 2402 to 2480 MHz Number of Available Channels Legacy: 0-79 (1 MHz/CH) BLE: 1 Mbps data rate; throughput up to 0.2 Mbps BLE: 1 Mbps data rate; throughput up to 0.2 Mbps BLE: 1 Mbps data rate; throughput up to 0.2 Mbps BLE: 1 Mbps data rate; throughput up to 0.2 Mbps BLE: 1 Mbps data rate; throughput up to 0.2 Mbps BLE: 1 Mbps data rate; throughput up to 0.2 Mbps BLE: 1 Mbps data rate; throughput up to 0.2 Mbps BLE: 1 Mbps data rate; throughput up to 0.2 Mbps BLE: 1 Mbps data rate; throughput up to 0.2 Mbps BLE: 1 Mbps data rate; throughput up to 0.2 Mbps BLE: 1 Mbps data rate; throughput up to 0.2 Mbps BLE: 1 Mbps data rate; throughput up to 0.2 Mbps BLE: 1 Mbps data rate; throughput up to 0.2 Mbps BLE: 1 Mbps data rate; throughput up to 0.2 Mbps BLE: 1 Mbps data rate; throughput up to 0.2 Mbps BLE: 1 Mbps data rate; throughput up to 0.2 Mbps BLE: 1 Mbps data rate; throughput up to 0.2 Mbps BLE: 1 Mbps data rate; throughput up to 0.2 Mbps BLE: 1 Mbps data rate;		·	
*802.11ac, MCS9: -59dBm maximum *802.11ax, MCS11(WHT160): -58.5dBm maximum *802.11ax, MCS11(WHT160): -58.5dBm maximum Antenna type High efficiency antenna with spatial diversity, mounted in the display enclosure Two embedded dual band 2.4/5 GHz antennas are provided to the card to support WLA MIMO communications and Bluetooth communications PCI-Express M.2 MiniCard with CNVI interface 1. Type 2230: 2.3 × 22.0 × 30.0 mm 2. Type 126: 1.67 × 1.2.0 × 16.0 mm Weight 1. Type 2230: 2.8 y		·	
#802.11ax, MC\$11(HT40):-59dBm maximum -802.11ax, MC\$11(HT40):-58.5dBm maximum -802.11ax, MC\$11(HT40):-59.5dBm maximum -802.11ax, MC\$11(HT40):-59.5dBm for BR and EDR802.11ax, MC\$12(HT40):-59.5dBm for BR and EDR802.11a		· · · · · · · · · · · · · · · · · · ·	
#802.11ax, MCS11(WT160):-58.5dBm maximum		· ·	
### Antenna type High efficiency antenna with spatial diversity, mounted in the display enclosure Two embedded dual band 2.4/5 GHz antennas are provided to the card to support WLA MIMO communications and Bluetooth communications PCI-Express M.2 MiniCard with CNVI Interface 1. Type 2230 : 2.3 x 22.0 x 30.0 mm			
Two embedded dual band 2.4/5 GHz antennas are provided to the card to support WLA MIMO communications and Bluetooth communications PCI-Express M.2 MiniCard with CNVI Interface 1. Type 2230 : 2.3 x 2.0 x 3.0 mm 2. Type 1216: 1.67 x 12.0 x 16.0 mm Weight 1. Type 2230 : 2.8g 2. Type 126: 1.3g Operating Voltage 3.3v +/-9% Temperature Operating Operating Non-operating Non-operating Non-operating Non-operating Non-operating Non-operating Non-operating Operating Non-operating	Antonna tupo		
MIMO communications and Bluetooth communications	Antenna type	right efficiency afferma with spatial diversity, mounted in the display efficiesure	
Dimensions		Two embedded dual band 2.4/5 GHz antennas are provided to the card to support WLAN MIMO communications and Bluetooth communications	
2. Type 1216: 1.67 x 12.0 x 16.0 mm	Form Factor	PCI-Express M.2 MiniCard with CNVi Interface	
Derating Voltage	Dimensions	1. Type 2230 : 2.3 x 22.0 x 30.0 mm	
Operating Voltage 3.3v +/-9% Temperature Operating Non-operating Non-ope		71	
Temperature	Weight	• • • • • • • • • • • • • • • • • • • •	
Temperature Operating Non-operating And to 158° F (-10° to 70° C) And to 176° F (-40° to 80° C) Humidity Operating Non-operating S% to 95% (non-condensing) Non-operating Oto 10,000 ft (3,048 m) Oto 50,000 ft (15,240 m) LED Activity LED Amber - Radio OFF; LED White - Radio ON HP Integrated Module with Bluetooth 4.0/4.1/4.2/5.0/5.1 Wireless Technology Bluetooth° Specification Frequency Band 2402 to 2480 MHz Number of Available Channels Legacy: 0~79 (1 MHz/CH) BLE: 0~39 (2 MHz/CH) Data Rates and Throughput Legacy: 3 Mbps data rate; throughput up to 2.17 Mbps BLE: 1 Mbps data rate; throughput up to 0.2 Mbps Legacy: Synchronous Connection Oriented links up to 3, 64 kbps, voice channels Legacy: Asynchronous Connection Less links 2178.1 kbps/177.1 kbps asymmetric (3-D) 864 kbps symmetric (3-EV5) Transmit Power The Bluetooth° component shall operate as a Class II Bluetooth° device with a maximu transmit power of +9.5 dBm for BR and EDR. Power Consumption Peak (Tx) 330 mW Peak (Rx) 230 mW Selective Suspend 17 mW Bluetooth° Software Supported Link Microsoft Windows Bluetooth° Software Microsoft Windows Bluetooth° Software Microsoft Windows ACPI, and USB Bus Support			
Non-operating		-	
Humidity Operating Non-operating 5% to 95% (non-condensing) Altitude Operating Non-operating Oto 10,000 ft (15,240 m) Non-operating Oto 50,000 ft (15,240 m) LED Activity LED Amber - Radio OFF; LED White - Radio ON HP Integrated Module with Bluetooth 4.0/4.1/4.2/5.0/5.1 Wireless Technology Bluetooth* Specification 4.0/4.1/4.2/5.0/5.1 Compliant Frequency Band 2402 to 2480 MHz Number of Available Channels Legacy: 0~79 (1 MHz/CH) BLE: 0~39 (2 MHz/CH) Data Rates and Throughput Legacy: 3 Mbps data rate; throughput up to 2.17 Mbps BLE: 1 Mbps data rate; throughput up to 0.2 Mbps Legacy: Synchronous Connection Oriented links up to 3, 64 kbps, voice channels Legacy: Asynchronous Connection Oriented links 2178.1 kbps/177.1 kbps asymmetric (3-D) 864 kbps symmetric (3-EVS) Transmit Power The Bluetooth® component shall operate as a Class II Bluetooth® device with a maximu transmit power of +9.5 dBm for BR and EDR. Power Consumption Peak (Tx) 330 mW Peak (Rx) 230 mW Selective Suspend 17 mW Bluetooth* Software Supported Link Topology Power Management Microsoft Windows ACPI, and USB Bus Support	Temperature		
Altitude Operating Non-operating Oto 10,000 ft (3,048 m) Oto 50,000 ft (15,240 m) LED Activity LED Amber - Radio OFF; LED White - Radio ON HP Integrated Module with Bluetooth 4.0/4.1/4.2/5.0/5.1 Wireless Technology Bluetooth° Specification 4.0/4.1/4.2/5.0/5.1 Compliant Frequency Band Number of Available Channels Legacy: 0.79 (1 MHz/CH) BLE: 0.799 (2 MHz/CH) BLE: 0.799 (2 MHz/CH) BLE: 1 Mbps data rate; throughput up to 2.17 Mbps BLE: 1 Mbps data rate; throughput up to 0.2 Mbps Legacy: Synchronous Connection Oriented links up to 3, 64 kbps, voice channels Legacy: Asynchronous Connection Oriented links up to 3, 64 kbps, voice channels Legacy: Asynchronous Connection Driented links up to 3, 64 kbps symmetric (3-Di 864 kbps symmetric (3-EV5) Transmit Power The Bluetooth® component shall operate as a Class II Bluetooth® device with a maximu transmit power of +9.5 dBm for BR and EDR. Power Consumption Peak (Tx) 330 mW Selective Suspend 17 mW Bluetooth® Software Supported Link Topology Power Management Microsoft Windows ACPI, and USB Bus Support			
Altitude Operating Non-operating Non-operating Oto 50,000 ft (15,240 m) LED Activity LED Amber – Radio OFF; LED White – Radio ON HP Integrated Module with Bluetooth 4.0/4.1/4.2/5.0/5.1 Wireless Technology Bluetooth® Specification 4.0/4.1/4.2/5.0/5.1 Compliant Frequency Band Number of Available Channels Legacy: 0~79 (1 MHz/CH) BLE: 0~39 (2 MHz/CH) BLE: 1 Mbps data rate; throughput up to 2.17 Mbps BLE: 1 Mbps data rate; throughput up to 0.2 Mbps Legacy: Synchronous Connection Oriented links up to 3, 64 kbps, voice channels Legacy: Asynchronous Connection Dess links 2178.1 kbps/177.1 kbps asymmetric (3-D) 864 kbps symmetric (3-EV5) Transmit Power The Bluetooth® component shall operate as a Class II Bluetooth® device with a maximu transmit power of +9.5 dBm for BR and EDR. Power Consumption Peak (Tx) 330 mW Peak (Rx) 230 mW Selective Suspend 17 mW Bluetooth® Software Supported Link Topology Power Management Microsoft Windows ACPI, and USB Bus Support	Humidity		
Non-operating 0 to 50,000 ft (15,240 m)	Alatanda		
LED Activity LED Amber – Radio OFF; LED White – Radio ON HP Integrated Module with Bluetooth 4.0/4.1/4.2/5.0/5.1 Wireless Technology Bluetooth® Specification 4.0/4.1/4.2/5.0/5.1 Compliant Frequency Band Number of Available Channels Legacy: 0~79 (1 MHz/CH) BLE: 0~39 (2 MHz/CH) Data Rates and Throughput Legacy: 3 Mbps data rate; throughput up to 2.17 Mbps BLE: 1 Mbps data rate; throughput up to 0.2 Mbps Legacy: Synchronous Connection Oriented links up to 3, 64 kbps, voice channels Legacy: Asynchronous Connection Less links 2178.1 kbps/177.1 kbps asymmetric (3-Di 864 kbps symmetric (3-EV5) Transmit Power The Bluetooth® component shall operate as a Class II Bluetooth® device with a maximu transmit power of +9.5 dBm for BR and EDR. Power Consumption Peak (Tx) 330 mW Peak (Rx) 230 mW Selective Suspend 17 mW Bluetooth® Software Supported Link Topology Power Management Microsoft Windows Bluetooth® Software Microsoft Windows ACPI, and USB Bus Support	Attitude		
HP Integrated Module with Bluetooth 4.0/4.1/4.2/5.0/5.1 Wireless Technology Bluetooth® Specification 4.0/4.1/4.2/5.0/5.1 Compliant Frequency Band 2402 to 2480 MHz Number of Available Channels Legacy: 0~79 (1 MHz/CH) BLE: 0~39 (2 MHz/CH) Data Rates and Throughput Legacy: 3 Mbps data rate; throughput up to 2.17 Mbps BLE: 1 Mbps data rate; throughput up to 0.2 Mbps Legacy: Synchronous Connection Oriented links up to 3, 64 kbps, voice channels Legacy: Asynchronous Connection Less links 2178.1 kbps/177.1 kbps asymmetric (3-Di 864 kbps symmetric (3-EV5) Transmit Power The Bluetooth® component shall operate as a Class II Bluetooth® device with a maximu transmit power of +9.5 dBm for BR and EDR. Power Consumption Peak (Tx) 330 mW Selective Suspend 17 mW Bluetooth® Software Supported Link Topology Power Management Microsoft Windows Bluetooth® Software Microsoft Windows ACPI, and USB Bus Support	LED Activity		
Bluetooth® Specification 4.0/4.1/4.2/5.0/5.1 Compliant Frequency Band Number of Available Channels Legacy: 0~79 (1 MHz/CH) BLE: 0~39 (2 MHz/CH) Data Rates and Throughput Legacy: 3 Mbps data rate; throughput up to 2.17 Mbps BLE: 1 Mbps data rate; throughput up to 0.2 Mbps Legacy: Synchronous Connection Oriented links up to 3, 64 kbps, voice channels Legacy: Asynchronous Connection Less links 2178.1 kbps/177.1 kbps asymmetric (3-Di 864 kbps symmetric (3-EV5) Transmit Power The Bluetooth® component shall operate as a Class II Bluetooth® device with a maximu transmit power of +9.5 dBm for BR and EDR. Power Consumption Peak (Tx) 330 mW Peak (Rx) 230 mW Selective Suspend 17 mW Bluetooth® Software Supported Link Topology Power Management Microsoft Windows Bluetooth® Software	-	·	
Requency Band Legacy: 0~79 (1 MHz/CH)			
Number of Available Channels Legacy: 0~79 (1 MHz/CH) BLE: 0~39 (2 MHz/CH) Legacy: 3 Mbps data rate; throughput up to 2.17 Mbps BLE: 1 Mbps data rate; throughput up to 0.2 Mbps Legacy: Synchronous Connection Oriented links up to 3, 64 kbps, voice channels Legacy: Asynchronous Connection Less links 2178.1 kbps/177.1 kbps asymmetric (3-Di 864 kbps symmetric (3-EV5) Transmit Power The Bluetooth® component shall operate as a Class II Bluetooth® device with a maximu transmit power of +9.5 dBm for BR and EDR. Peak (Tx) 330 mW Peak (Rx) 230 mW Selective Suspend 17 mW Bluetooth® Software Supported Link Topology Power Management Microsoft Windows Bluetooth® Software	•		
BLE: 0~39 (2 MHz/CH) Data Rates and Throughput Legacy: 3 Mbps data rate; throughput up to 2.17 Mbps BLE: 1 Mbps data rate; throughput up to 0.2 Mbps Legacy: Synchronous Connection Oriented links up to 3, 64 kbps, voice channels Legacy: Asynchronous Connection Less links 2178.1 kbps/177.1 kbps asymmetric (3-Di 864 kbps symmetric (3-EV5) Transmit Power The Bluetooth® component shall operate as a Class II Bluetooth® device with a maximu transmit power of +9.5 dBm for BR and EDR. Power Consumption Peak (Tx) 330 mW Peak (Rx) 230 mW Selective Suspend 17 mW Bluetooth® Software Supported Link Topology Power Management Microsoft Windows ACPI, and USB Bus Support	-		
BLE: 1 Mbps data rate; throughput up to 0.2 Mbps Legacy: Synchronous Connection Oriented links up to 3, 64 kbps, voice channels Legacy: Asynchronous Connection Less links 2178.1 kbps/177.1 kbps asymmetric (3-Di 864 kbps symmetric (3-EV5) Transmit Power The Bluetooth® component shall operate as a Class II Bluetooth® device with a maximu transmit power of +9.5 dBm for BR and EDR. Power Consumption Peak (Tx) 330 mW Peak (Rx) 230 mW Selective Suspend 17 mW Bluetooth® Software Supported Link Topology Microsoft Windows Bluetooth® Software Microsoft Windows ACPI, and USB Bus Support	Number of Available Channels		
Legacy: Synchronous Connection Oriented links up to 3, 64 kbps, voice channels Legacy: Asynchronous Connection Less links 2178.1 kbps/177.1 kbps asymmetric (3-Di 864 kbps symmetric (3-EV5) Transmit Power The Bluetooth® component shall operate as a Class II Bluetooth® device with a maximu transmit power of +9.5 dBm for BR and EDR. Peak (Tx) 330 mW Peak (Rx) 230 mW Selective Suspend 17 mW Bluetooth® Software Supported Link Topology Microsoft Windows Bluetooth® Software Microsoft Windows ACPI, and USB Bus Support	Data Rates and Throughput	Legacy: 3 Mbps data rate; throughput up to 2.17 Mbps	
Legacy: Asynchronous Connection Less links 2178.1 kbps/177.1 kbps asymmetric (3-DI 864 kbps symmetric (3-EV5) Transmit Power The Bluetooth® component shall operate as a Class II Bluetooth® device with a maximu transmit power of +9.5 dBm for BR and EDR. Power Consumption Peak (Tx) 330 mW Peak (Rx) 230 mW Selective Suspend 17 mW Bluetooth® Software Supported Link Topology Microsoft Windows Bluetooth® Software Microsoft Windows ACPI, and USB Bus Support		BLE: 1 Mbps data rate; throughput up to 0.2 Mbps	
Transmit Power The Bluetooth® component shall operate as a Class II Bluetooth® device with a maximu transmit power of +9.5 dBm for BR and EDR. Power Consumption Peak (Tx) 330 mW Peak (Rx) 230 mW Selective Suspend 17 mW Bluetooth® Software Supported Link Topology Power Management Microsoft Windows ACPI, and USB Bus Support		Legacy: Asynchronous Connection Less links 2178.1 kbps/177.1 kbps asymmetric (3-DH5)	
Peak (Rx) 230 mW Selective Suspend 17 mW Bluetooth® Software Supported Link Topology Microsoft Windows Bluetooth® Software Microsoft Windows ACPI, and USB Bus Support	Transmit Power	The Bluetooth® component shall operate as a Class II Bluetooth® device with a maximum	
Bluetooth® Software Supported Link Topology Microsoft Windows Bluetooth® Software Microsoft Windows ACPI, and USB Bus Support	Power Consumption	Peak (Tx) 330 mW Peak (Rx) 230 mW	
Topology Power Management Microsoft Windows ACPI, and USB Bus Support	Bluetooth® Software Supported Link	·	
Power Management Microsoft Windows ACPI, and USB Bus Support		iniciosoft windows bluetootii Software	
		Microsoft Windows ACPL and USB Bus Support	
i CC (47 CH) Fait 13C, 3ection 13.247 & 13.243			
	certifications	1 CC (47 CFR) Fait 13C, Section 13.247 & 13.243	
Power Management ETS 300 328, ETS 300 826	Power Management	ETS 300 328, ETS 300 826	
Certifications Low Voltage Directive IEC60950-1/IEC62368-1	Certifications	Low Voltage Directive IEC60950-1/IEC62368-1	
UL, CSA, and CE Mark FCC (47 CFR) Part 15C, Section 15.247 & 15.249			
Bluetooth Profiles Supported BT4.1-ESR 5/6/7 Compliance	Bluetooth Profiles Supported		
LE Link Layer Ping LE Dual Mode			



	LE Link Layer
	LE Low Duty Cycle Directed Advertising
	LE L2CAP Connection Oriented Channels
	Train Nudging & Interlaced Scan
	BT4.2 ESR08 Compliance
	LE Secure Connection- Basic/Full
	LE Privacy 1.2 –Link Layer Privacy
	LE Privacy 1.2 –Extended Scanner Filter Policies
	LE Data Packet Length Extension
	FAX Profile (FAX)
	Basic Imaging Profile (BIP)2
	Headset Profile (HSP)
	Hands Free Profile (HFP)
	Advanced Audio Distribution Profile (A2DP)
Security & Manageability	Intel® vPro™ support with appropriate Intel® chipset components

Realtek RTL8821CE 802.11ac	11ac 1x1 Wi-Fi® and Bluetooth® 4.2 Combo	
Wireless LAN Standards	IEEE 802.11a	
	IEEE 802.11b	
	IEEE 802.11g	
	IEEE 802.11n	
	IEEE 802.11ac	
	IEEE 802.11d	
	IEEE 802.11e	
	IEEE 802.11h	
	IEEE 802.11i	
	IEEE 802.11k	
	IEEE 802.11r	
	IEEE 802.11v	
Interoperability	Wi-Fi® certified	
Frequency Band	802.11b/g/n	
	• 2.402 – 2.482 GHz	
	802.11a/n/ac	
	• 4.9 – 4.95 GHz (Japan)	
	• 5.15 – 5.25 GHz	
	• 5.25 – 5.35 GHz	
	• 5.47 – 5.725 GHz	
	• 5.825 – 5.850 GHz	
Data Rates	• 802.11b: 1, 2, 5.5, 11 Mbps	
	• 802.11g: 6, 9, 12, 18, 24, 36, 48, 54 Mbps	
	• 802.11a: 6, 9, 12, 18, 24, 36, 48, 54 Mbps	
	• 802.11n: MCS 0 ~ MCS 15, (20MHz, and 40MHz)	
	• 802.11ac : MCS0 ~ MCS9, (1SS, and 2SS) (20MHz, 40MHz, and 80MHz)	
Modulation	Direct Sequence Spread Spectrum	
	BPSK, QPSK, CCK, 16-QAM, 64-QAM, 256-QAM	
Security	• IEEE and WiFi compliant 64 / 128 bit WEP encryption for a/b/g mode only	
	AES-CCMP: 128 bit in hardware	
	• 802.1x authentication	
	• WPA, WPA2: 802.1x. WPA-PSK, WPA2-PSK, TKIP, and AES.	
	WPA2 certification	
	• IEEE 802.11i	
	• WAPI	
Network Architecture	Ad-hoc (Peer to Peer)	
Models	Infrastructure (Access Point Required)	
Roaming	IEEE 802.11 compliant roaming between access points	



0.1-18	000 441 4415		
Output Power	• 802.11b : +14dBı		
	• 802.11g: +12dBi		
	• 802.11a: +12dBi		
	· ·	4GHz): +12dBm minimum	
		4GHz): +12dBm minimum	
		GHz): +10dBm minimum	
		GHz): +10dBm minimum	
Dower Consumption	802.11ac VHT80(5GHz): +10dBm minimum Transmit mode2.0 W		
Power Consumption	• Receive mode 1		
		.o w 180 mW (WLAN Associated)	
		/ (WLAN unassociated)	
	Connected Stand	·	
	Radio disabled 8		
Power Management		rss compliant power management	
Power management		power saving mode	
Receiver Sensitivity		93.5dBm maximum	
Receiver Sensitivity		-84dBm maximum	
		: -86dBm maximum	
		s: -72dBm maximum	
	802.11n, MCS07: -		
	802.11n, MCS15: -		
	802.11ac, MCS0: -8		
	802.11ac, MCS9: -!		
Antenna type	High efficiency ant		
miceina type		al band 2.4/5 GHz antenna is provided to the card to support WLAN	
	communications and Bluetooth communications		
Form Factor	PCI-Express M.2 M		
Dimensions	Type 2230: 2.3 x 22.0 x 30.0 mm		
Weight	Type 2230: 2.8g		
Operating Voltage	3.3v +/- 9%		
Temperature	Operating	14° to 158° F (–10° to 70° C)	
	Non-operating	-40° to 176° F (-40° to 80° C)	
Humidity	Operating	10% to 90% (non-condensing)	
y	Non-operating	5% to 95% (non-condensing)	
Altitude	Operating	0 to 10,000 ft (3,048 m)	
	Non-operating	0 to 50,000 ft (15,240 m)	
LED Activity		o OFF; LED Off – Radio ON	
HP Integrated Module with Bluetoo	•		
Bluetooth® Specification	4.0/4.1/4.2 Compliant		
Frequency Band	2402 to 2480 MHz		
Number of Available Channels	Legacy: 0~79 (1 MHz/CH)		
	BLE: 0~39 (2 MHz/CH)		
Data Rates and Throughput	Legacy: 3 Mbps data rate; throughput up to 2.17 Mbps		
	BLE: 1 Mbps data ra	ite; throughput up to 0.2 Mbps	
	•	us Connection Oriented links up to 3, 64 kbps, voice channels	
		ous Connection Less links 2178.1 kbps/177.1 kbps asymmetric (3-DH5) or	
	864 kbps symmetri		
Transmit Power	The Bluetooth component shall operate as a Class II Bluetooth device with a maximum		
	transmit power of + 4 dBm for BR and EDR.		
Power Consumption	•	Peak (Rx) 230 mW Selective Suspend 17 mW	
		Can (IVA) 250 IIIW Selective Suspenu 17 IIIW	
Electrical Interface Bluetooth® Software Supported	USB 2.0 compliant		
	Microsoft Windows Bluetooth® Software		



Link Topology		
Power Management	Microsoft Windows ACPI, and USB Bus Support	
Certifications	FCC (47 CFR) Part 15C, Section 15.247 & 15.249	
Power Management	ETS 300 328, ETS 300 826	
Certifications	Low Voltage Directive IEC60950-1/IEC62368-1	
	UL, CSA, and CE Mark FCC (47 CFR) Part 15C, Section 15.247 & 15.249	
Bluetooth Profiles Supported	BT4.1-ESR 5/6/7 Compliance	
	LE Link Layer Ping	
	LE Dual Mode	
	LE Link Layer	
	LE Low Duty Cycle Directed Advertising	
	LE L2CAP Connection Oriented Channels	
	Train Nudging & Interlaced Scan	
	BT4.2 ESR08 Compliance	
	LE Secure Connection- Basic/Full	
	LE Privacy 1.2 –Link Layer Privacy	
	LE Privacy 1.2 –Extended Scanner Filter Policies	
	LE Data Packet Length Extension	
	FAX Profile (FAX)	
	Basic Imaging Profile (BIP)2	
	Headset Profile (HSP)	
	Hands Free Profile (HFP)	
	Advanced Audio Distribution Profile (A2DP)	

Realtek RTL8822CE 802.11ac 2	2x2 Wi-Fi® + BT5	
Wireless LAN Standards	IEEE 802.11a	
	IEEE 802.11b	
	IEEE 802.11g	
	IEEE 802.11n	
	IEEE 802.11ac	
	IEEE 802.11d	
	IEEE 802.11e	
	IEEE 802.11h	
	IEEE 802.11i	
	IEEE 802.11k	
	IEEE 802.11r	
	IEEE 802.11v	
Interoperability	Wi-Fi [®] certified	
Frequency Band	802.11b/g/n	
	• 2.402 – 2.482 GHz	
	802.11a/n/ac	
	• 4.9 – 4.95 GHz (Japan)	
	• 5.15 – 5.25 GHz	
	• 5.25 – 5.35 GHz	
	• 5.47 – 5.725 GHz	
	• 5.825 – 5.850 GHz	
Data Rates	• 802.11b: 1, 2, 5.5, 11 Mbps	
	• 802.11g: 6, 9, 12, 18, 24, 36, 48, 54 Mbps	
	• 802.11a: 6, 9, 12, 18, 24, 36, 48, 54 Mbps	
	• 802.11n: MCS 0 ~ MCS 15, (20MHz, and 40MHz)	
	• 802.11ac : MCS0 ~ MCS9, (1SS, and 2SS) (20MHz, 40MHz & 80MHz)	



Technical Specifications – Networking

Modulation	Direct Sequence Spread Spectrum		
C	BPSK, QPSK, CCK, 16-QAM, 64-QAM, 256-QAM		
Security	• IEEE and WiFi compliant 64 / 128 bit WEP encryption for a/b/g mode only • AES-CCMP: 128 bit in hardware		
	802.1x authentication WDA WDA 2 DSK WDA 2 DSK TKID and ASS		
	• WPA, WPA2: 802.1x. WPA-PSK, WPA2-PSK, TKIP, and AES.		
	WPA2 certification		
	• IEEE 802.11i		
AL	• WAPI		
Network Architecture	Ad-hoc (Peer to Peer)		
Models	Infrastructure (Access Point Required)		
Roaming	IEEE 802.11 compliant roaming between access points		
Output Power	• 802.11b : +18.5dBm minimum		
	• 802.11g: +17.5dBm minimum		
	• 802.11a: +18.5dBm minimum		
	• 802.11n HT20(2.4GHz) : +15.5dBm minimum		
	• 802.11n HT40(2.4GHz): +14.5dBm minimum		
	• 802.11n HT20(5GHz): +15.5dBm minimum		
	• 802.11n HT40(5GHz): +14.5dBm minimum		
	• 802.11ac VHT80(5GHz): +11.5dBm minimum		
	• 802.11ac VHT160(5GHz) : +11.5dBm minimum		
Power Consumption	• Transmit mode :2.0 W		
	• Receive mode :1.6 W		
	• Idle mode (PSP) 180 mW (WLAN Associated)		
	• Idle mode :50 mW (WLAN unassociated)		
	Connected Standby/Modern Standby: 10mW		
	Radio disabled: 8 mW		
Power Management	ACPI and PCI Express compliant power management		
	802.11 compliant power saving mode		
Receiver Sensitivity	802.11b, 1Mbps : -93.5dBm maximum		
	802.11b, 11Mbps : -84dBm maximum		
	802.11a/g, 6Mbps : -86dBm maximum		
	802.11a/g, 54Mbps : -72dBm maximum		
	802.11n, MCS07 : -67dBm maximum		
	802.11n, MCS15 : -64dBm maximum		
	802.11ac, MCS0 : -84dBm maximum		
	802.11ac, MCS9 : -59dBm maximum		
Antenna type	High efficiency antenna with spatial diversity, mounted in the display enclosure		
	Two embedded dual band 2.4/5 GHz antennas are provided to the card to support WLAN		
	MIMO communications and Bluetooth communications		
Form Factor	PCI-Express M.2 MiniCard with CNVi Interface		
Dimensions	1. Type 2230 : 2.3 x 22.0 x 30.0 mm		
	2. Type 1216: 1.67 x 12.0 x 16.0 mm		
Weight	1. Type 2230 : 2.8g		
	2. Type 126: 1.3g		
Operating Voltage	3.3v +/- 9%		
Temperature	Operating 14° to 158° F (–10° to 70° C)		
•	Non-operating —40° to 176° F (—40° to 80° C)		
Humidity	Operating 10% to 90% (non-condensing)		
-	Non-operating 5% to 95% (non-condensing)		
Altitude	Operating 0 to 10,000 ft (3,048 m)		
	Non-operating 0 to 50,000 ft (15,240 m)		
LED Activity	LED Amber – Radio OFF; LED Off – Radio ON		
nttivity	LES MINUCI MUNICIONI, LES ON MUNICIONI		



Technical Specifications – Networking

Bluetooth® Specification	4.0/4.1/4.2/5.0 Compliant		
Frequency Band	2402 to 2480 MHz		
Number of Available Channels	Legacy: 0~79 (1 MHz/CH) BLE: 0~39 (2 MHz/CH)		
Data Rates and Throughput	Legacy: 3 Mbps data rate; throughput up to 2.17 Mbps		
	BLE: 1 Mbps data rate; throughput up to 0.2 Mbps		
	Legacy: Synchronous Connection Oriented links up to 3, 64 kbps, voice channels Legacy: Asynchronous Connection Less links 2178.1 kbps/177.1 kbps asymmetric (3-DH5) or 864 kbps symmetric (3-EV5)		
Transmit Power	The Bluetooth® component shall operate as a Class II Bluetooth® device with a maximum transmit power of +4 dBm for BR and EDR.		
Power Consumption	Peak (Tx) 330 mW Peak (Rx) 230 mW Selective Suspend 17 mW		
Electrical Interface	USB 2.0 compliant		
Bluetooth® Software Supported Link Topology	Microsoft Windows Bluetooth® Software		
Power Management	Microsoft Windows ACPI, and USB Bus Support		
Certifications	FCC (47 CFR) Part 15C, Section 15.247 & 15.249		
Power Management	ETS 300 328, ETS 300 826		
Certifications	Low Voltage Directive IEC60950-1/IEC62368-1		
	UL, CSA, and CE Mark		
Bluetooth Profiles Supported	BT4.1-ESR 5/6/7 Compliance		
	LE Link Layer Ping		
	LE Dual Mode		
	LE Link Layer		
	LE Low Duty Cycle Directed Advertising		
	LE L2CAP Connection Oriented Channels		
	Train Nudging & Interlaced Scan BT4.2 ESR08 Compliance		
	LE Secure Connection- Basic/Full		
	LE Privacy 1.2 –Link Layer Privacy		
	LE Privacy 1.2 -Extended Scanner Filter Policies		
	LE Data Packet Length Extension		
	FAX Profile (FAX)		
	Basic Imaging Profile (BIP)2		
	Headset Profile (HSP)		
	Hands Free Profile (HFP)		
	Advanced Audio Distribution Profile (A2DP)		



Technical Specifications – Input/Output Devices

I/O DEVICES

Physical Characteristics	Keys	104, 105, 106, 107, 109 layout (depending upon country)	
	Dimensions (L x W x H)	171.97 x 68.35 x 8.27 in (436.8± 1.5 x 137.6± 1.0 x 21.0± 1.0 cm)	
	Weight	1.32 lb (0.6± 0.08 kg)	
Electrical	Operating voltage	4.4-5.25VDC	
	Power consumption	50-mA maximum (with 5 VDC power supplied and three LEDs ON)	
	System interface	USB or PS/2	
	ESD	Contact Discharge: 2, 4,6,8KV Air Discharge: 2, 4, 8,10,12.5KV	
	EMI - RFI	Conforms to FCC rules for a Class B computing device	
Mechanical	Keycaps	Low-profile design	
	Switch actuation	60±12.5g nominal peak force with tactile feedback	
	Switch life	10 million keystrokes (Life tester)	
	Switch type	Contamination-resistant switch membrane	
	Key-leveling mechanisms	For all double-wide and greater-length keys	
	Cable length	6 ft (1.8 m)	
Environmental	Acoustics	43-dBA maximum sound pressure level	
	Operating temperature	50° to 122° F (10° to 50° C)	
	Non-operating temperature	Minus 30 degress to 60 degress Celsius	
	Operating humidity	10% to 90% (non-condensing at ambient)	
	Non-operating humidity	20% to 80% (non-condensing at ambient)	
	Operating shock	40 g, six surfaces	
	Non-operating shock	80 g, six surfaces	
	Operating vibration	2-g peak acceleration	
	Non-operating vibration	4-g peak acceleration	
	Drop (out of box)	26 in (66 cm) on carpet, six-drop sequence	
	Drop (in box)	30 in (76.2 cm) on concrete, 16-drop sequence	
Approvals	UL, FCC, CE Mark, TUV GS, VCCI	UL, FCC, CE Mark, TUV GS, VCCI, BSMI, RCM, KCC	
Ergonomic compliance	ANSI HFS 100, ISO 9241-4, and	I TUVGS	

HP USB Business Slim Wired SmartCard CCID Keyboard		
Physical Characteristics	Keys	104, 105, 109 layout (depending upon country)



	Dimensions (L x W x H)	17.34 x 5.68 x 0.78in (440.6 x 144.5 x 1.98 cm)	
	Weight	1.32 lb (598g)	
Electrical	Operating voltage	5 VDC, +/-5%	
	Power consumption	100mA (All LED on)	
	System interface	USB Type A plug connector	
	ESD	Contact Discharge: 8 KV Air Discharge: 12.5 KV	
	EMI - RFI	Conforms to FCC rules for a Class B computing device	
Mechanical	Keycaps	Low-profile design	
	Switch actuation	60±10g nominal peak force with tactile feedback	
	Switch life	10 million keystrokes (Life tester)	
	Switch type	Contamination-resistant switch membrane	
	Key-leveling mechanisms	For all double-wide and greater-length keys	
	Cable length	6 ft (1.8 m)	
Environmental	Acoustics	43-dBA maximum sound pressure level	
	Operating temperature	50° to 122° F (10° to 50° C)	
	Non-operating temperature	-22° to 140° F (-30° to 60° C)	
	Operating humidity	10% to 90% (non-condensing at ambient)	
	Non-operating humidity	20% to 80% (non-condensing at ambient)	
	Operating shock	40 g, six surfaces	
	Non-operating shock	80 g, six surfaces	
	Operating vibration	2-g peak acceleration	
	Non-operating vibration	4-g peak acceleration	
	Drop (out of box)	26 in (66 cm) on carpet, six-drop sequence	
	Drop (in box)	30 in (76.2 cm) on concrete, 16-drop sequence	
Approvals	CE Marking, TUV, EAC, FCC, cUL	CE Marking, TUV, EAC, FCC, cULus/CSAus, ICES, RCM, VCCI, KCC, BSMI	
Ergonomic compliance	ISO 9241-4, TUVGS		

HP USB & PS/2 Washable Standalone Wired Keyboard		
Physical Characteristics	Keys	104, 105 layout (depending upon country)
	Dimensions (L x W x H)	17.68 x 6.68 x 1.22 in (449.18 x 169.66 x31.2 mm)
	Weight	1.57 lb (710g)
Electrical	Operating voltage	5V +- 5%
	Power consumption	50mA
	System interface	USB Type A plug connector



	ESD	Contact Discharge: 8 KV Air Discharge: 15 KV	
	EMI - RFI	Conforms to FCC rules for a Class B computing device	
Mechanical	Keycaps	Low-profile design	
	Switch actuation	55±10g nominal peak force with tactile feedback	
	Switch life	20 million keystrokes (Life tester)	
	Switch type	Contamination-resistant switch membrane	
	Key-leveling mechanisms	For all double-wide and greater-length keys	
	Cable length	ft (2.2 m)	
Environmental	Acoustics	43-dBA maximum sound pressure level	
	Operating temperature	50° to 122° F (10° to 50° C)	
	Non-operating temperature	-4° to 149° F (-20° to 65° C)	
	Operating humidity	10% to 95% (non-condensing at ambient)	
	Non-operating humidity	0% to 95% (non-condensing at ambient)	
	Operating shock	40 g, six surfaces	
	Non-operating shock	80 g, six surfaces	
	Operating vibration	2-g peak acceleration	
	Non-operating vibration	4-g peak acceleration	
	Drop (out of box)	26 in (66 cm) on carpet, six-drop sequence	
	Drop (in box)	30 in (76.2 cm) on concrete, 16-drop sequence	
Approvals	UL, cUL, FCC, CE, TUV GS, VCCI,	UL, cUL, FCC, CE, TUV GS, VCCI, BSMI, RCM, KCC, USB-IF, WHQL, EN/IEC 60601-1, IP66/NEMA4X	
Ergonomic compliance	ANSI HFS 100, ISO 9241-4, and	ANSI HFS 100, ISO 9241-4, and TUVGS	

HP USB Wired Keyboard		
Physical Characteristics	Keys	104, 105, 106, 108, 109 layouts
	Dimensions (L x W x H)	18.12 x 6.47 x 1.10 in (460.28 x 164.31 x 27.88 mm)
	Weight	1.98 lb (900g) min
Electrical	Operating voltage	5 VDC, +/-5%
	Power consumption	50mA Max (All LED on)
	System interface	USB Type A plug connector
	ESD	Contact Discharge: 8 KV Air Discharge: 15 KV
	EMI - RFI	Conforms to FCC rules for a Class B computing device
Mechanical	Keycaps	Low-profile design
	Switch actuation	60±14g nominal peak force with tactile feedback
	Switch life	20 million keystrokes (Life tester)
	Switch type	Contamination-resistant switch membrane



	Key-leveling mechanisms	For all double-wide and greater-length keys	
	Cable length	6 ft (1.8 m)	
Environmental	Acoustics	43-dBA maximum sound pressure level	
	Operating temperature	50° to 122° F (10° to 50° C)	
	Non-operating temperature	-22° to 140° F (-30° to 60° C)	
	Operating humidity	10% to 90% (non-condensing at ambient)	
	Non-operating humidity	20% to 80% (non-condensing at ambient)	
	Operating shock	40 g, six surfaces	
	Non-operating shock	80 g, six surfaces	
	Operating vibration	2-g peak acceleration	
	Non-operating vibration	4-g peak acceleration	
	Drop (out of box)	26 in (66 cm) on carpet, six-drop sequence	
	Drop (in box)	30 in (76.2 cm) on concrete, 16-drop sequence	
Approvals	CUL, FCC, CE Mark, TUV GS, VCC	CUL, FCC, CE Mark, TUV GS, VCCI, BSMI, RCM, KCC, EAC	
Ergonomic compliance	TUVGS		

HP Universal USB Wired Keyboard		
Physical Characteristics	Keys	104, 105 layout (depending upon country)
	Dimensions (L x W x H)	18.15 x 6.02 x 1.08 in (461 x 153 x 27.4 mm)
	Weight	1.32 lb (600g) min
Electrical	Operating voltage	5 VDC, +/-5%
	Power consumption	50mA Max (All LED on)
	System interface	USB Type A plug connector
	ESD	Contact Discharge: 8 KV Air Discharge: 15 KV
	EMI - RFI	Conforms to FCC rules for a Class B computing device
Mechanical	Keycaps	Mid-profile design
	Switch actuation	60±10g nominal peak force with tactile feedback
	Switch life	10 million keystrokes (Life tester)
	Switch type	Contamination-resistant switch membrane
	Key-leveling mechanisms	For all double-wide and greater-length keys
	Cable length	6 ft (1.8 m)
	Microsoft PC 99 - 2001	Mid-profile design
Environmental	Acoustics	43-dBA maximum sound pressure level
	Operating temperature	50° to 122° F (10° to 50° C)
	Non-operating temperature	-22° to 140° F (-30° to 60° C)



	Operating humidity	10% to 90% (non-condensing at ambient)
	Non-operating humidity	20% to 80% (non-condensing at ambient)
	Operating shock	40 g, six surfaces
	Non-operating shock	80 g, six surfaces
	Operating vibration	2-g peak acceleration
	Non-operating vibration	4-g peak acceleration
	Drop (out of box)	26 in (66 cm) on carpet, six-drop sequence
	Drop (in box)	30 in (76.2 cm) on concrete, 16-drop sequence
Approvals	UL, FCC, CE Mark, TUV GS, VCCI, BSMI, RCM, KCC, EAC	
Ergonomic compliance	TUVGS	

HP Universal USB Wired	Mouse	
Dimensions (H x L x W)	4.53 x 2.50 x 1.40 in (115 x 63.46 x 35.48 mm)	
Weight	0.18lb (80g)	
Environmental	Operating temperature	50° to 122° F (10° to 50° C)
	Non-operating temperature	-22° to 140° F (-30° to 60° C)
	Operating humidity	10% to 90% (non-condensing at ambient)
	Non-operating humidity	20% to 80% (non-condensing at ambient)
	Operating shock	40 g, six surfaces
	Non-operating shock	80 g, six surfaces
	Operating vibration	2-g peak acceleration
	Non-operating vibration	4-g peak acceleration
Electrical	Operating voltage	5 VDC, +/-5%
	Power consumption (typical)	50mA Max
	Resolution	1,000 DPI
	Sensor	Pixart PAN3606DL
	Tracking speed	30 inch/sec (max)
	Tracking acceleration	9G(max), 1G=9.8m/s2
Mechanical	Connector	USB 2.0
	Cable length	6 ft (1.8 m)
	Color	Jack Black
Regulatory approvals	Compliant	UL, FCC, CE Mark, TUV GS, VCCI, BSMI, RCM, KCC, EAC

HP Optical Mouse		
Dimensions (H x L x W)	4.53 x 2.48 x1.46 in (115.2x 63	x37 mm)
Weight	0.22lb (101.6g)	
Environmental	Operating temperature	41° to 122° F (5° to 50° C)
	Non-operating temperature	(-4° to 140° F)(-20° to 60° C)

	Operating humidity	10% to 85% (non-condensing at ambient)
	Non-operating humidity	5% to 95% (non-condensing at ambient)
	Operating shock	40 g, six surfaces
	Non-operating shock	80 g, six surfaces
	Operating vibration	2-g peak acceleration
	Non-operating vibration	4-g peak acceleration
Electrical	Tracking speed	30 inch/sec (max)
	Tracking acceleration	8G(max), 1G=9.8m/s2
	System interface	USB or PS/2
Mechanical	Switch actuation	60±15g nominal peak force with tactile feedback
	Switch life	3 million keystrokes (Life tester)
	Switch type	Contamination-resistant switch membrane
	Key-leveling mechanisms	For all double-wide and greater-length keys
	Cable length	6 ft (1.8 m)
	Color	Jack Black
Regulatory approvals	Compliant	UL, FCC, CE Mark, TUV GS, VCCI, BSMI, RCM, KCC

Dimensions (H x L x W)	115 x 62.9 x 37 mm (L x W x H)				
Weight	0.22lb (101.6g)				
Environmental	Operating temperature	50° to 122° F (10° to 50° C)			
	Non-operating temperature	-22° to 140° F (-30° to 60° C)			
	Operating humidity	10% to 90% (non-condensing at ambient)			
	Non-operating humidity	20% to 80% (non-condensing at ambient)			
	Operating shock	40 g, six surfaces			
	Non-operating shock	80 g, six surfaces			
	Operating vibration	2-g peak acceleration			
	Non-operating vibration	4-g peak acceleration			
Electrical	Operating voltage	5 VDC, +/-5%			
	Power consumption (typical)	100mA			
	Resolution	1,000 DPI			
	Sensor	PixArt vendor Laser USB mouse sensor			
	Tracking speed	30 inch/sec (max)			
	Tracking acceleration	8G(max), 1G=9.8m/s2			
Mechanical	Connector	USB 2.0			
	Cable length	6 ft (1.8 m)			
	Color	Jack Black			
Regulatory approvals	Compliant	UL, FCC, CE Mark, TUV GS, VCCI, BSMI, RCM, KCC, EAC			



HP USB Fingerprint Mous	se						
Dimensions (H x L x W)	107 x 67 x 38.7 mm	107 x 67 x 38.7 mm					
Weight	85 g	85 g					
Environmental	Operating temperature	50° to 122° F (10° to 50° C)					
	Non-operating temperature	-22° to 140° F (-30° to 60° C)					
	Operating humidity	10% to 90% (non-condensing at ambient)					
	Non-operating humidity	20% to 80% (non-condensing at ambient)					
	Operating shock	40 g, six surfaces					
	Non-operating shock	80 g, six surfaces					
	Operating vibration	2-g peak acceleration					
	Non-operating vibration	4-g peak acceleration					
Electrical	Operating voltage	5 VDC, +/-5%					
	Power consumption (typical)	130mA					
	Resolution	1,200 DPI					
	Sensor	PixArt vendor Laser USB mouse sensor					
	Tracking speed	30 inch/sec (max)					
	Tracking acceleration	8G(max), 1G=9.8m/s2					
Mechanical	Connector	USB 2.0					
	Cable length	6 ft (1.8 m)					
	Color	Jack Black					
Regulatory approvals	Compliant	UL, FCC, CE Mark, TUV GS, VCCI, BSMI, RCM, KCC, EAC					





Technical Specifications – Audio/Multimedia

AUDIO/MULTIMEDIA

HP ProDesk 400 G6 Desktop Mini PC

Type Integrated

HD Stereo Codec Realtek ALC3205

Audio I/O Ports Front: Headset connector supports a CTIA and OMTP style headset and is retaskable as a Line-in,

Line-out, Microphone-in or Headphone-out port

Internal Speaker Amplifier 2W class D mono amplifier for the internal speaker only. External speakers must be powered

Multi-streaming Capable Playback multi-streaming can be enabled in the audio control panel to allow independent audio

streams to be sent to/from the front and rear jacks or integrated speaker.

Sampling Independent sampling rates for DAC's and ADC's; supports resolutions from 16 to 24-bit; 44.1 kHz

to 192 kHz for DAC and 44.1 kHz to 96 kHz for ADC

Wavetable Syntheses Yes - Uses OS soft wavetable

Analog Audio Yes

of Channels on Line-Out Stereo (Left & Right channels)

Internal Speaker Yes

HP ProDesk 400 G7 Small Form Factor PC

Type Integrated

HD Stereo Codec Realtek ALC3205

Audio I/O Ports Front: Headset connector supports a CTIA and OMTP style headset and is retaskable as a Line-in,

Line-out, Microphone-in or Headphone-out port Rear: Line-out, port, 3.5mm and support stereo

Internal Speaker Amplifier 2W class D mono amplifier for the internal speaker only. External speakers must be powered

Multi-streaming Capable Playback multi-streaming can be enabled in the audio control panel to allow independent audio

streams to be sent to/from the front and rear jacks or integrated speaker.

Sampling Independent sampling rates for DAC's and ADC's; supports resolutions from 16 to 24-bit; 44.1 kHz

to 192 kHz for DAC and 44.1 kHz to 96 kHz for ADC

Wavetable Syntheses Yes - Uses OS soft wavetable

Analog Audio Yes

of Channels on Line-Out Stereo (Left & Right channels)

Internal Speaker Yes

Technical Specifications – Audio/Multimedia

HP ProDesk 400 G7 Microtower PC

Type Integrated

HD Stereo Codec Realtek ALC3205

Audio I/O Ports Front: Headset connector supports a CTIA and OMTP style headset and is retaskable as a Line-in,

Line-out, Microphone-in or Headphone-out port Rear: Line-out, Line-in*, 3.5mm and support stereo

Internal Speaker Amplifier
Multi-streaming Capable

2W class D mono amplifier for the internal speaker only. External speakers must be powered Playback multi-streaming can be enabled in the audio control panel to allow independent audio

streams to be sent to/from the front and rear jacks or integrated speaker.

Sampling Independent sampling rates for DAC's and ADC's; supports resolutions from 16 to 24-bit; 44.1 kHz to

192 kHz for DAC and 44.1 kHz to 96 kHz for ADC

Wavetable Syntheses Yes - Uses OS soft wavetable

Analog Audio Yes

of Channels on Line-Out Stereo (Left & Right channels)

Internal Speaker Yes

HP ProOne 400 G6 20/24 All-in-One PC

Type Integrated
HD Stereo Codec Realtek ALC3252

Audio I/O Ports Side 3.5mm headset connector supports an OMTP or CTIA style headset and is re-taskable as a

Line-in, Line-out, Microphone-in or Headphone-out port

Internal Speaker Amplifier 2W per channel class D stereo amplifier for the internal speakers only

Multi-streaming Capable Playback multi-streaming allows independent audio streams to be sent to/from the side jack and

integrated speakers.

Sampling Independent sampling rates for DAC's and ADC's; supports resolutions from 16 to 24-bit; 44.1 kHz

to 192 kHz for DAC and 44.1 kHz to 96 kHz for ADC

Wavetable Syntheses Yes – Uses OS Soft Wavetable

Analog Audio Yes

of Channels on Line-Out Stereo (Left & Right channels)

Internal Speaker Yes - Stereo

INTEGRATED WEBCAM AND MICROPHONE

Optional integrated 1 MP HD RGB webcam & microphone; maximum resolution of 1280 x 720 Optional integrated 5 MP RGB webcam & microphone; maximum resolution of 2592 x 1944

Optional integrated 5 MP RGB webcam with IR sensor & microphone; maximum resolution of 2592 x 1944



^{*}NOTE: Line-in port only available on product with legacy PCI version

Technical Specifications – Power

POWER

	<u>DM</u>	<u>SFF</u>	<u>MT</u>	<u>AiO</u>
External Power Supplies	65W EPS, 88% average efficiency at 115V & 89% at 230Vac	N/A	N/A	90W EPS, active PFC, 88% efficiency in 115Vac / 89% efficiency in 230Vac 120W EPS, active PFC, 88% efficiency in 115Vac / 89% efficiency in 230Vac 150W EPS, active PFC, 88% efficiency in 115Vac / 89% efficiency in 230Vac
80 PLUS Gold	N/A	PLUS Gold 87/90/87% efficient at 20/50/100% load (115V) 90/92/89% efficient at 20/50/100% load	180W active PFC / 80 PLUS Gold 87/90/87% efficient at 20/50/100% load (115V) 90/92/89% efficient at 20/50/100% load (230V)	N/A
80 PLUS Platinum	N/A	PLUS Platinum 90/92/89% efficient at 20/50/100% load (115V) 91/93/90% efficient at 20/50/100% load	260W active PFC / 80 PLUS Platinum 350W active PFC / 80 PLUS Platinum 90/92/89% efficient at 20/50/100% load (115V) 91/93/90% efficient at 20/50/100% load (230V)	N/A
Operating Voltage Range	90Vac~264Vac	90Vac~264Vac	90Vac~264Vac	90Vac~264Vac
Rated Voltage Range	100Vac~240Vac	100Vac~240Vac	100Vac~240Vac	100Vac~240Vac
Rated Line Frequency	50HZ~60HZ	50HZ~60HZ	50HZ~60HZ	50HZ~60HZ
Operating Line Frequency	47HZ~63HZ	47HZ~63HZ	47HZ~63HZ	47HZ~63HZ
Rated Input Current with Energy Efficient* Power Supply	nergy Efficient* Power upply $ 90W \le 1.2A $ $ 210W \text{ Platinum} \le 2.5A $ $ 260W \le 3.3 $ $ 350W \le 4A $		180W≦2.3A 260W≦3.1A 350W≦4A 550W≦6.6A	90W≦1.7A 120W≦2.2A 150W≦2.5A
DC Output	+19.5V	+12V	+12V	+19.5V
Current Leakage (NFPA 99: 2102)	Less than 500 microamps of leakage current at 264 Vac with the ground wire disconnected, as required for Non-patient Electrical Appliances and Equipment used in a patient care facility or	microamps of leakage current at 264 Vac with the ground wire disconnected, as required for Non- patient Electrical	Less than 500 microamps of leakage current at 264 Vac with the ground wire disconnected, as required for Non- patient Electrical Appliances and	Less than 500 microamps of leakage current at 264 Vac with the ground wire disconnected, as required for Non- patient Electrical Appliances and



Technical Specifications – Power

	10.3.5.1. Less than 100 microamps of leakage current at 264 Vac with the ground wire intact with normal polarity, as required for Non-patient Electrical Appliances and Equipment used in a patient care facility or	10.3.5.1. Less than 100 microamps of leakage current at 264 Vac with the ground wire intact with normal polarity, as required for Non- patient Electrical Appliances and Equipment used in a patient care facility or that contact patients in	normal use. Per section 10.3.5.1. Less than 100 microamps of leakage current at 264 Vac with the ground wire intact with normal polarity, as required for Nonpatient Electrical Appliances and Equipment used in a patient care facility or that contact patients in	10.3.5.1. Less than 100 microamps of leakage current at 264 Vac with the ground wire intact with normal polarity, as required for Non- patient Electrical Appliances and Equipment used in a patient care facility or
Power Supply Fan	N/A	50mm variable speed	70mm variable speed	N/A
Power cord length	6.0 ft. (1.83 m)	6.0 ft. (1.83 m)	6.0 ft. (1.83 m)	6.0 ft. (1.83 m)
Dimensions	65W: 102 x 55 x 30 mm 90W : 127 x 50 x 30 mm / 132 x 57 x 30 mm	200 x 85 x 53 mm	165 x 95 x 73 mm	90W: 127 x 50 x 30 mm / 132 x 57 x 30 mm 120W: 148 x 75.5 x 25.4 mm 150W: 160 x 80 x 40 mm

The power supply shall comply with harmonic input current requirements as detailed in EN61000-3-2 and JEIDA MITI standards. The harmonic input current requirements must be met under the following operating conditions:

Load Requirements: 50% and 100%

Input Voltage: 230Vac/50Hz.

For active power factor correction the power factor at 50% &100% loads shall be greater than 0.9 over the entire nominal input voltage range (100-127VAC and 200-240VAC).

Condition	Standard Efficiency	82/85/82%	85/88/85%	87/90/87%	90/92/89%	Input Voltage
10% of Rated Load	-	75%	81%	84%	86%	115Vac/60HZ
20% of Rated Load	-	82%	85%	87%	90%	115Vac/60HZ
COOK of Dated Load	-	85%	88%	90%	92%	115Vac/60HZ
50% of Rated Load	PF>0.9	PF>0.9	PF>0.9	PF>0.9	PF>0.95	
100% of Dated Load	70%	82%	85%	87%	89%	115Vac/60HZ
100% of Rated Load	PF>0.9	PF>0.9	PF>0.9	PF>0.9	PF>0.9	230Vac/50HZ



Technical Specifications – Weights and Dimensions

WEIGHTS & DIMENSIONS¹

	<u>DM</u>	<u>SFF</u>	<u>МТ</u>
Chassis (W x D x H)	6.97 x 6.89 x 1.35 in 177 x 175 x 34.2 mm	10.6 x 11.9 x 3.7 in 270 x 303 x 95 mm	6.1 x 13.27 x 11.93 in 155x 337 x 303 mm
System Volume	64 cu in 1.05 L	474 cu in 7.8 L	965 cu in 15.83 L
System Weight ¹	2.74 lbs 1.25 kg	8.6 lbs 3.9 kg	11.01 lbs 5 kg
Max Supported Weight (desktop orientation)	N/A	77 lbs 35 kg	77 lbs 35 kg
Packaging Dimension (W x D x H)	19.57 x 5.04 x 8.78 in (497 x 128 x 223 mm)	15.52 x 8.07 x 19.65 in (394 x 205 x 499 mm)	15.75 x 11.30 x 19.65 in (400 x 287 x 499 mm)
	MPP : 19.61 x 9.25 x 5.20 in (498 x 235 x 132 mm)	MPP : 15.52 x 8.07 x 19.65 in (394 x 205 x 499 mm)	MPP : 15.75 x 11.30 x 19.65 in (400 x 287 x 499 mm)
Shipping Weight	6.52 lbs (2.97 kg)	15.37 lbs (6.97 kg)	16.85 lbs (7.65 kg)
	MPP : 7.50 lbs (3.40 kg)	MPP : 15.86 lbs (7.2 kg)	MPP : 17.55 lbs (7.97 kg)
Palletization Profile	18-units per layer 5 or 6 layers max depending on details of air freight 90 or 108 units per pallet depending on details of air freight 45.354 x 39.13 x 57.80 in, 1152 x 994 x 1468 mm (include pallet)	66 per pallet 47.24 x 39.37 x 93.90 in, 1200 x 1000 x 2380 mm (including pallet)	6-units per layer 8 layer max 48 per pallet 47.24 x 39.37 x 95.12 in, 1200 x 1000 x 2416 mm (including pallet)
Palletization Profile (Molded Pulp)	10-units per layer 10 to 19 layers max depending on details of freight 100 or 190 units per pallet depending on details of freight 46.26 x 39.21 x 103.74 in, 1175 x 996 x 2635 mm (including pallet)		6-units per layer 8 layer max 48 per pallet 47.24 x 39.37 x 95.12 in, 1200 x 1000 x 2416 mm (including pallet)

- 1. Packaging material used will vary by country
 2. Configured with 1 HDD & 1 ODD; DM configured with 1 HDD only

Technical Specifications – Weights and Dimensions

ALL-IN-ONE DIMENSIONS¹

HP ProOne 400 G6 24 All-in-One PC

		Without Stand			er Stand It Tilt Stand)	Adjustable Height Stand	
		cm/kg	inch/lbs	cm/kg	inch/lbs	cm/kg	inch/lbs
	Width	53.93 cm	21.23 in	53.93 cm	21.23 in	53.93 cm	21.23 in
Product	Length/Depth	5.07 cm	2.0 in	15.65 cm	6.16 in	23.3 cm	9.17 in
Pivuutt	Height	35.32 cm	13.91 in	40.32 cm	15.87 in	38.2 ~ 51.1 cm	15.04 ~ 20.12 in
	Weight	5.858 kg	12.91 lbs	6.588 kg	14.52 lbs	7.748 kg	17.08 lbs
	Width	66.0 cm	25.98 in	66.0 cm	25.98 in	66.0 cm	25.98 in
Daalaaaa	Length/Depth	24.5 cm	9.65 in	24.5 cm	9.65 in	24.5 cm	9.65 in
Package	Height	46.2 cm	18.19 in	46.2 cm	18.19 in	46.2 cm	18.19 in
	Weight	9.69 kg	21.36 lbs	10.42 kg	22.97 lbs	11.58 kg	25.53 lbs
	Width	120.0 cm	47.24 in	120.0 cm	47.24 in	120.0 cm	47.24 in
	Length/Depth	100.0 cm	39.37 in	100.0 cm	39.37 in	100.0 cm	39.37 in
Palletization	Height	198.8 cm	78.27 in	198.8 cm	78.27 in	198.8 cm	78.27 in
for Sea/Rail	Weight	249.64 kg	550.4 lbs	267.16 kg	589.04 kg	295 kg	650.48 lbs
	Qty / Layer	_ E	i	_ (5	_	6
	Layers	4	ļ	4	4		4
Qty / Pallet via	Sea/Rail	2	4	2	4	2	24
Qty / Pallet via Air		18	В	1	8	1	8

^{1.} Packaging material used will vary by country 2. Configured with 1 HDD & 1 ODD

HP ProOne 400 G6 20 All-in-One PC

		Without Stand		Cantilever Stand (Fixed Height Tilt Stand)		Adjustable Height Stand	
		cm/kg	inch/lbs	cm/kg	inch/lbs	cm/kg	inch/lbs
	Width	47.2 cm	18.58 in	47.2 cm	18.58 in	47.2 cm	18.58 in
Product	Length/Depth	5.07 cm	2.0 in	15.65 cm	6.16 in	20.15 cm	7.93 in
Piouuct	Height	31.6 cm	12.44 in	36.61 cm	14.41 in	34.4 ~ 47.43 cm	13.54 ~ 18.67 in
	Weight	4.74 kg	10.45 lbs	5.46 kg	12.04 lbs	6.32 kg	13.93 lbs
	Width	59.5 cm	23.43 in	59.5 cm	23.43 in	59.5 cm	23.43 in
Dackage	Length/Depth	24.5 cm	9.65 in	24.5 cm	9.65 in	24.5 cm	9.65 in
Package	Height	41.4 cm	16.30 in	41.4 cm	16.30 in	41.4 cm	16.30 in
	Weight	7.44 kg	16.41 lbs	8.16 kg	18.0 lbs	9.02 kg	19.89 lbs
	Width	120 cm	47.24 in	120 cm	47.24 in	120 cm	47.24 in
	Length/Depth	100 cm	39.37 in	100 cm	39.37 in	100 cm	39.37 in
Palletization	Height	221 cm	87.07 in	221 cm	87.07 in	221 cm	87.07 in
for Sea/Rail	Weight	311.8 kg	697.68 lbs	340.6 kg	761.28 lbs	375 kg	826.88 lbs
	Qty / Layer	_	8	_	8	- {	В
	Layers		5		5	!	8 5
Qty / Pallet via	Sea/Rail	4	10	4	10	4	.0
Qty / Pallet via	Air	2	24	2	24	2	4

^{1.} Packaging material used will vary by country

^{2.} Configured with 1 HDD & 1 ODD



Miscellaneous Features

MISCELLANEOUS FEATURES

Management Features

- Advanced Configuration and Power Management Interface (ACPI). Allows the system to wake from a low power mode.
 Controls system power consumption, making it possible to place individual cards and peripherals in a low-power or powered-off state without affecting other elements of the system.
- Intel® Wired for Management support; industry wide initiative to make Intel® architecture based PCs, servers and mobile computers more inherently manageable out-of-the-box and over the network
- Dual State Power Button; acts as both an on/off button and a suspend-to-sleep button

Serviceability Features

- Dual colored power LED on front of computer to indicate either normal or fault condition
- Diagnostic LED Explanation Table:
 - Power LED will blink red 2 to 5 times, then blink white 2 or more times, then repeat (with beep tones for each blink initially):
 - 2 red + 2 white User must provide file for BIOS recovery (USB storage typically)
 - 2 red + 3 white User must enter a key sequence to proceed with recovery by policy
 - 2 red + 4 white BIOS recovery is in progress
 - 3 red + 2 white Memory could not be initialized
 - 3 red + 3 white Graphics adaptor could not be found
 - 3 red + 4 white Power supply failure / not connected
 - 3 red + 5 white Processor not installed
 - 3 red + 6 white Current processor does not support an enabled feature
 - 4 red + 2 white Processor has exceeded its temperature threshold / system thermal shutdown
 - 4 red + 3 white System internal temperature has exceeded its threshold
 - 5 red + 2 white System controller firmware is not valid
 - 5 red + 3 white System controller detected BIOS is not executing
 - 5 red + 4 white BIOS could not complete initialization / mainboard failure
 - 5 red + 5 white System controller rebooted the system after a health or recovery timer triggered
- HP PC Hardware Diagnostics UEFI:
 - This utility enables hardware level testing outside the operating system on many components. The diagnostics can be invoked by pressing F2 at POST, and is available as a download from HP Support
- System/Emergency ROM
- Flash ROM
- CMOS Battery Holder for easy replacement
- Flash Recovery with Video Configuration Record Software5
- 5 Aux Power LED on System mainboard
- Processor ZIF Socket for easy Upgrade
- Over-Temp Warning on Screen (Requires IM Agents)
- DIMM Connectors for easy Upgrade
- Clear CMOS Button
- NIC LEDs (integrated) (Green & Amber)
- Dual Color Power and HD LED To Indicate Normal Operations and Fault Conditions
- Color coordinated cables and connectors
- Tool-less Hood Removal
- Front power switch
- · System memory can be upgraded without removing the system board or any internal components
- Tool-less Hard Drive, memory & optical drive Removal (For MT, SFF, and DM only)
- Green Pull Tabs, and Quick Release Latches for easy Identification



Miscellaneous Features

Additional Features	Description
Product Orientation	Microtower (MT) can be oriented in a tower (vertical) orientation. Small Form Factor (SFF) can be oriented as either a desktop (horizontal) or a tower (vertical) with optional vertical stand. Desktop Mini (DM) can be oriented as either a desktop (horizontal) or a tower (vertical) with optional vertical stand.
Boot Sectors Protection	MBR and GPT sectors of the hard drive are critical to booting the operating system. By saving the MBR or GPT data (depending on the how the OS was installed), the BIOS will be able to monitor for changes and allow the user to override them with the backup copy at boot-up.
Drive Protection System	DPS Access through F10 Setup during Boot
	A diagnostic hard drive self- test. It scans critical physical components and every sector of the hard drive for physical faults and then reports any faults to the user
	Running independently of the operating system, it can be accessed through a Windows- based diagnostics utility or through the computer's setup procedure. It produces an evaluation on whether the hard drive is the source of the problem and needs to be replaced
	The system expands on the Self-Monitoring, Analysis, and Reporting Technology (SMART), a continuously running systems diagnostic that alerts the user to certain types of failures
SMART Technology (Self-Monitoring, Analysis and Reporting Technology)	Allows hard drives to monitor their own health and to raise flags if imminent failures were predicted
SMART I - Drive Failure Prediction	Predicts failures before they occur. Tracks fault prediction and failure indication parameters such as re-allocated sector count, spin retry count, calibration retry count
SMART II - Off-Line Data Collection	By avoiding actual hard drive failures, SMART hard drives act as "insurance" against unplanned user downtime and potential data loss from hard drive failure
SMART III - Off-Line Read Scanning with Defect Reallocation	IOEDC: I/O Error Detection Circuitry
SMART IV - End-to-End CRC for hard drives	Detects errors in Read/Write buffers on HDD cache RAM



After Market Options

AFTER MARKET OPTIONS

Graphics Solutions	<u>DM</u>	<u>SFF</u>	<u>MT</u>	<u>AiO</u>	<u>Part Number</u>
AMD Radeon RX 550X 4GB DP Display Card		X			5LH79AA
AMD Radeon R7 430 2GB 2 Display Port Card		X	X		5JW82AA
AMD Radeon R7 430 2GB DP+VGA Card		X	Х		5JW81AA
HP DisplayPort™ To HDMI True 4k Adapter	Х	X	X	Х	2JA63AA
HP DVI Cable Kit		X	Х		DC198A
HP HDMI Standard Cable Kit	Х	X	X	Х	T6F94AA
HP DisplayPort™ Cable Kit	Х	X	X	Х	VN567AA
HP DisplayPort™ To VGA Adapter	X	X	X	Х	AS615AA
HP DisplayPort™ To DVI-D Adapter	Х	X	X	Х	FH973AA

Desktop Mini Accessories	<u>DM</u>	<u>SFF</u>	<u>MT</u>	<u>AiO</u>	<u>Part Number</u>
HP Desktop Mini Port Cover v2	Х				13L69AA
HP Desktop Mini 2.5" SATA Drive Bay kit v2	Х				13L70AA
HP Desktop Mini LockBox V2	Х				3EJ57AA
HP Desktop Mini DVD-Writer ODD Expansion Module	V (Either one)				K9Q83AA
HP Desktop Mini I/O Expansion Module	X (Either one)				K9Q84AA
HP Desktop Mini Security/Dual VESA Sleeve v3	Х				13L67AA
HP Desktop Mini Security/Dual VESA Sleeve v3 With Power Supply Holder	х				13L68AA
HP B300 PC Mounting Bracket with Power Supply Holder	х				7DB37AA
HP Desktop Mini Vertical Chassis Stand	Х	-			G1K23AA
HP DM Power Supply Holder Kit v2	Х				7DB38AA

Data Storage Drives	<u>DM</u>	<u>SFF</u>	<u>MT</u>	<u>AiO</u>	<u>Part Number</u>
HP PCIe NVME TLC 256GB SSD M.2 Drive	X	X	Х	X	1CA51AA
HP PCIe NVME TLC 512GB SSD M.2 Drive	X	X	Х	Х	X8U75AA
HP 500GB 7200PRM SATA 6.0Gb/s 3.5" Hard Drive		X	Х		QK554AA
HP 1TB 7200rpm SATA 6Gb/s 3.5" Hard Drive		X	Х		QK555AA
HP 9.5mm G3 8/6/4 SFF G4 400 SFF/MT DVD Writer		X	Х		1CA53AA
HP Prodesk 400/600 MT 2 nd 3.5" HDD cage			X		13L71AA



After Market Options

Input Devices	<u>DM</u>	<u>SFF</u>	<u>MT</u>	<u>AiO</u>	<u>Part Number</u>
HP Wired Desktop 320K Keyboard	Х	Х	Х	X	9SR37AA
HP USB Business Slim CCID SmartCard Keyboard	Х	X	Х	X	Z9H48AA
HP PS/2 Business Slim Keyboard		X	Х		N3R86AA
HP Wired Desktop 320MK Mouse and Keyboard	Х	Х	Х	X	9SR36AA
HP USB Antimicrobial Business Slim Keyboard and Mouse	х	Х	X	X	Z9H50AA
HP USB Keyboard	Х	Х	Х	X	QY776AA
HP USB PS/2 Washable Keyboard & Mouse	X	X	Х	X	BU207AA
HP Wireless Business Slim Keyboard and Mouse	Х	Х	Х	X	N3R88AA
HP Wired Desktop 320M Mouse	X	X	Х	X	9VA80AA
HP USB Grey v2 Mouse	Х	Х	Х	X	Z9H74AA
HP PS/2 Mouse		Х	Х		QY775AA
HP USB Fingerprint Mouse	Х	Х	Х	X	4TS44AA
HP USB 1000dpi Laser Mouse	X	X	Х	X	QY778AA
HP USB Optical Mouse	Х	Х	Х	X	QY777AA

Intel® Optane™ Memory	<u>DM</u>	<u>SFF</u>	<u>MT</u>	<u>AiO</u>	<u>Part Number</u>
Intel® Optane Memory 16GB (Cache)	Х	Х	X	Х	1WV97AA
512GB Intel® Optane™ Memory H10 with SSD	Х	Х	Х	Х	6VF55AA

System Memory	<u>DM</u>	<u>SFF</u>	<u>MT</u>	<u>AiO</u>	<u>Part Number</u>
HP 4GB DDR4-2666 UDIMM		Х	Х		3TK85AA
HP 8GB DDR4-2666 UDIMM		X	Х		3TK87AA
HP 16GB DDR4-2666 UDIMM		X	Х		3TK83AA
HP 32GB DDR4-2666 UDIMM		Х	Х		1C918AA
HP 4GB DDR4-2666 SODIMM	X			X	3TK86AA
HP 8GB DDR4-2666 SODIMM	X			X	3TK88AA
HP 16GB DDR4-2666 SODIMM	X			X	3TK84AA
HP 4GB DDR4-3200 UDIMM		Х	Х		13L78AA
HP 8GB DDR4-3200 UDIMM		X	Х		13L76AA
HP 16GB DDR4-3200 UDIMM		Х	Х		13L74AA
HP 32GB DDR4-3200 UDIMM		Х	Х		13L72AA
HP 4GB DDR4-3200 SODIMM	X			X	13L79AA
HP 8GB DDR4-3200 SODIMM	X			X	13L77AA
HP 16GB DDR4-3200 SODIMM	X			X	13L75AA
HP 32GB DDR4-3200 SODIMM	Х			X	13L73AA

Multimedia Devices	<u>DM</u>	<u>SFF</u>	<u>MT</u>	<u>AiO</u>	<u>Part Number</u>
HP Business Headset v2	X	X	X	X	T4E61AA



After Market Options

HP S101 Speaker Bar	X	Х	X	5UU40AA
HP UC Speaker Phone v2	Х	Х	Х	4VW02AA

Communication Devices	<u>DM</u>	<u>SFF</u>	<u>MT</u>	<u>AiO</u>	<u>Part Number</u>
Intel® Ethernet I210-T1 GbE NIC		Х	Х		E0X95AA

Security Devices	<u>DM</u>	<u>SFF</u>	<u>MT</u>	<u>AiO</u>	<u>Part Number</u>
HP Business PC Security Lock v3 Kit		X	Х	Х	3XJ17AA
HP Dual Head Keyed Cable Lock	Х	X	X	Х	T1A64AA
HP Keyed Cable Lock 10mm	Х	X	Х	Х	T1A62AA
HP Master Keyed Cable Lock 10mm	X	X	Х	Х	T1A63AA

Stands and Mounting Accessories	<u>DM</u>	<u>SFF</u>	<u>MT</u>	<u>AiO</u>	<u>Part Number</u>
HP B250 PC Mounting Bracket	X				8RA46AA
HP B300 PC Mounting Bracket	X				2DW53AA
HP B500 PC Mounting Bracket	X				2DW52AA
HP Quick Release Bracket 2	X			Х	6KD15AA
HP Single Monitor Arm				X	BT861AA
HP ProOne G6 VESA Plate with Power Supply Holder				Х	13L66AA
HP ProOne G6 Height Adjustable Stand				X	13L65AA

I/O Devices	<u>DM</u>	<u>SFF</u>	<u>MT</u>	<u>Ai0</u>	<u>Part Number</u>
HP DisplayPort Port Flex IO v2	Х	Х	Х		13L54AA
HP HDMI Port Flex IO v2	X	Х	Х		13L55AA
HP Type-C USB 3.1 Gen2 Port Flex IO v2		Х	X		13L59AA
HP Type-C USB 3.1 Gen2 Port with 100W PD Flex IO v2	Х				13L60AA
HP VGA Port Flex IO v2	X	Х	Х		13L53AA
HP Serial Port Flex IO v2	Х	Х	Х		13L56AA
HP Serial Port Flex IO 2nd	X				13L57AA
HP Internal Serial Port (400)			Х		3TK81AA
HP PCIe x1 Parallel Port Card		Х	Х		N1M40AA
HP 800/600/400 G3 Serial/ PS/2 Adapter		Х	Х		1VD82AA

NOTE: For more detail on HP I/O Devices please refer to the HP FLEX IO Option Cards QuickSpecs. URL is: http://h20195.www2.hp.com/v2/GetDocument.aspx?docname=c06042607

© Copyright 2021 HP Development Company, L.P. All rights reserved.

The information contained herein is subject to change without notice. The only warranties for HP products are set forth in the express limited warranty statements accompanying such products. Nothing herein should be construed as constituting an additional warranty. HP shall not be liable for technical or editorial errors or omissions contained herein. Microsoft and Windows are registered trademarks or trademarks of Microsoft Corporation in the U.S. and/or other countries. Intel, Celeron, Core, Pentium are registered trademarks or trademarks of Intel Corporation in the U.S. and/or other countries. Bluetooth® is a trademark of its proprietor, used by HP, Inc. under license. USB Type-C™ and USB-C™ are trademarks of USB Implementers Forum. NVIDIA, GeForce and NVS are trademarks and/or registered trademarks of NVIDIA Corporation in the U.S. and other countries. AMD and Radeon are trademarks of Advanced Micro Devices, Inc. ENERGY STAR is a registered trademark owned by the U.S. Environmental Protection Agency. DisplayPort™ and the DisplayPort™ logo are trademarks owned by the Video Electronics Standards Association (VESA®) in the United States and other countries.



Change Log

Date	Version History	Action	Description of Change
August 26, 2020	From v1 to v2	Addition	DVD-R DL - Up to 6X, DVD+R DL - Up to 6X, DVD-R SL/DL Up to 8X and DVD+R SL/DL Up to 8X on the read/write speed on the blue ray write drive specs on Storage section Environmental sections for AiO´s completed
September 22, 2020	From v2 to v3	Removal	550W PSU information removed from MT in Power section
October 27, 2020	From v3 to v4	Correction	Processors footnotes and Turbo Boost specs corrected
November 18, 2020	From v4 to v5	Addition	Environmental data for HP ProDesk 400 G7 Microtower PC and HP ProDesk 480 G7 PCI Microtower PC
November 25, 2020	From v5 to v6	Addition	Environmental data for HP ProDesk 400 G7 SFF
December 2, 2020	From v6 to v7	Correction	HDMI versions to 2.0a in port flex sections
December 8, 2020	From v7 to v8	Update	Optional 4 Serial Port PCIe Card not shown call out in 480 G7, 400 G7 MTs and 400 G7 SFF rear images call outs sections
January 20, 2021	From v8 to v9	Update	Graphics Solutions in AMO section updated
February 2, 2021	From v9 to v10	Update	M.2 PCIe ports description updated in call outs and PORTS section for DM and MT´s.
February 24, 2021	From v10 to v11	Update	RAID sentence updated in At a glance section
March 2, 2021	From v11 to v12	Update	Xerox specs and disclaimer updated in Software section

